

"Lighting Enhanced by Design

EXTRA DEEP, SURFACE and REGRESSED ARCHITECTURAL ALUMINUM MOUNTING CHANNEL

LED-CHL-XD LED-CHL-XD-F

TYPE

CATALOG NUMBER

PROJECT

PRODUCT DESCRIPTION

Extruded aluminum extra deep, surface and recessed channel with snap-in frosted glossy lens that provides a rigid, deep set linear mounting platform for the all GM Lighting LED linear tape. Channel creates a diode free light source.

FITS ALL GM LIGHTING LED LINEAR TAPE

MOUNTING OPTIONS

#4 1/2" Phillips Flathead Screws (included) Clips and Screws (included).

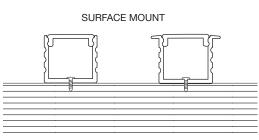
LENS:

Supplied with frosted glossy lens.

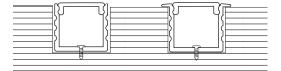
END CAPS:

Available separately. See below.

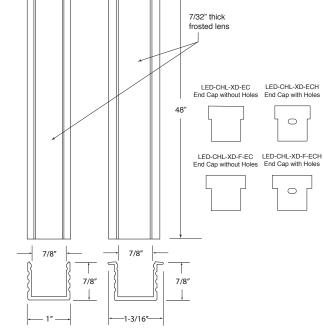




RECESSED MOUNT



Accessories	
LED-CHL-XD-EC	Solid end cap (1) and end cap with hole (1) for LED-CHL-XD
LED-CHL-XD-F-EC	Solid end cap (1) and end cap with hole (1) for LED-CHL-XD-F



Model Number	Description	Length	Height	Width	Finish	
LED-CHL-XD	Extra deep regressed architectural aluminum channel	48"	7/8"	1"	Anodized Silver	
LED-CHL-XD-F	Flanged extruded extra deep regressed aluminum channel	48"	7/8"	1-3/16"	Anodized Silver	
Each channel comes with two mounting clips and screws.						

©2017 GM Lighting Specifications are subject to change without notice.

9830 W. 190th Street, Unit F Mokena, IL 60448

Toll-Free: (866) 671-0811 FAX: (708) 478-2640

www.gmlighting.net sales@gmlighting.net