

4" Accent Luminaires

LVH4

20-75W MR-16 Non-IC Rated 120V, 277V or 347V 11.5V Secondary

DATE:	TYPE:	TYPE:				
firm Name:						
PROIFCT:						

LiteFrame

Aperture: Nominal 4"
Ceiling Cutout: 4³/₈"
Maximum Ceiling Thickness: 1"
For conversion to millimeters,
multiply inches by 25.4
Not to Scale

APPLICATIONS:

The LiteFrame" LVH4 series provides a 4" accent luminaire for a wide variety of commercial and highend residential projects. Suitable for new construction where insulation, if present, is not installed above or within 3" of the fixture. The LVH4 is ideal for applications that require low profile, uncluttered ceiling planes and dramatic illumination of featured items such as artwork and furnishings. Specify the LVH4 commercially in office, retail, and hospitality spaces, and residentially in bedrooms, living rooms, foyers, and hallways.

HOUSING:

20 gauge painted steel housing in black. 20 gauge galvanized steel plaster flange.

OPTICS/REFLECTOR:

Stainless steel lamp retention springs. Borosilicate clear glass lens provided. May be replaced with optional accessories (spread lens, sottening lens, beam elongator, or hexal louver). All trims are made of diecast aluminum and reflectors are Alzak® which will not yellow, crack or warp. Matte white trim ring standard. Select trims available in Clear (C), Gold (G), or Black (B) finish or (ST) self-trim ring.

LAMP/SOCKET:

Bi-pin socket with teflon leads. Integral heat shield. Thermal protector prevents fixture from overheating when improperly installed or over-lamped. Accommodates 20-75W MR-16 lamps. Lamps furnished by others.

TRANSFORMER:

Magnetic encased transformer. 75VA, 11.5V secondary. Transformer serviceable from below ceiling.

INSTALLATION:

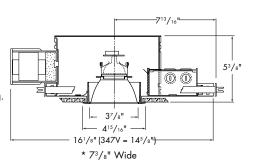
Self-aligning B-9 bar hangers with integral forked and self-spreading nail tabs. Expands to 24" joist spacing. Bar hangers are suitable for 90° reorientation to housing.

J-BOX:

Prewired 14 gauge galvanized steel junction box with snap-on cover. J-box is accessible from below ceiling.

ABELS:

UL approved for all ceiling types. Insulation, if present, must be kept 3" away from housing. UL listed for damp locations and through wiring. CSA certified. Thermally protected. N.Y. City approved.



CATALOG NUMBE	R:						EXAMPLE: LVH4277V-LV1
HOUSINGS	HSG OPTIONS	TRIMS	TRIMS	TRIMS	ACCESSORIES	ACCESSORIES	ACCESSORIES
4", (1) 20- 75W MR-16 Non-IC, low voltage accent luminaire.	☐ 120V 120 volt ☐ 277V 277 volt ☐ 347V ☐ MW35 ☐ Max Wattage label, 35W ☐ MW50 ☐ Max Wattage label, 50W	LV2W Matte White	FRAMING PROJECTOR IV30 Matte White OVAL SLOT ADJUSTABLE IV3 Matte White PINHOLE ADJUSTABLE IV5 Matte White EYEBALL ADJUSTABLE IV7 Matte White REGRESSED EYEBALL ADJUSTABLE IV7 Matte White REGRESSED EYEBALL ADJUSTABLE IV7 Matte White REGRESSED EYEBALL ADJUSTABLE IV1 Black BAFFLE IV1 Black Vhite	PINHOLE LV4 Matte White LENSED LV50L Matte White OPEN LV1B Black Alzak LV1C Clear Alzak LV1W Matte White SELF-TRIM STLV1B Black Alzak STLV1C Clear Alzak STLV1B Gold Alzak WALL WASH LV6 White	LV10 Linear Spread Lens LV12 Isolated spot (for LV8 only) LV17 Diffusion Lens LV18 Hexal louver LV19 Softening lens LV20 Mask Kit — replaces shutter assembly in LV30 LV701 U.V. filter	COLOR FILTERS IV711 Medium Pink IV721 Red IV731 Light Blue IV741 Medium Blue IV751 Medium Amber IV761 Medium Green TRIM OPTIONS TRG Trim ring gasket (factory installed)	□ PKT301 Converts B-9 bar hangers to supports for 2' grids. □ SCA4 Sloped ceiling adaptor. □ TCA2 Thick ceiling adaptor al lows for use of trims in up to 1½" thick ceilings. Install prior to housing installation.

LiteFrame® 4" Incandescent - LVH4

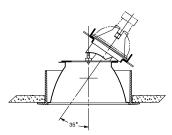
Adjustable

LV2 Adjustable Baffle

Black diecast milligroove baffle. 45°V x 360°H adjustment with vertical aiming lock. White trim ring.

LV2WBF Adjustable Baffle

Same as above with matte white baffle. Max. 75W MR-16



LV2(B)(C) Adjustable Downlight

Black (B) or clear (C) specular Alzak

35°V x 360°H adjustment with vertical aiming lock. Matte white trim.

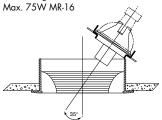
LV2W Adjustable Downlight Reflector

Adjustable matte white reflector and trim ring.

Max. 75W MR-16

LV2WBF Adjustable White Baffle

Adjustable matte white reflector and trim ring with matte white baffle.



STLV2B Adjustable Downlight Reflector

Self-trim black Alzak reflector and black Alzak trim ring with $45^{\circ}V \times 360^{\circ}H$ adjustment and vertical aiming lock.

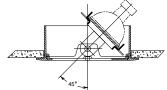
STLV2C Adjustable Downlight

Same as above with clear Alzak reflector and clear Alzk trim ring.

STLV2G Adjustable Downlight Reflector

Same as above with gold Alzak reflector and gold Alzak trim ring. Max. 75W MR-16

Oval Slot Adjustable



LV3 Oval Slot

Matte white Oval slot with 45°V x 360°H adjustment and vertical aiming lock. Matte white trim ring.

Max. 75W MR-16

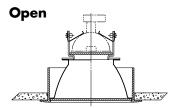
Baffle

LV1 Baffle

Fixed black diecast milligroove baffle. Matte white trim ring.

LV1WBF White Baffle

Same as above with matte white baffle. Max. 75W MR-16



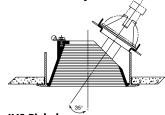
LV1(B)(C) Static Downlight Reflector

Fixed black (B) or clear (C) specular Alzak® reflector. Matte white trim ring.

LV1W Static Downlight Reflector

Matte white reflector and white trim ring. Max. 75W MR-16

Pinhole Adjustable



LV5 Pinhole

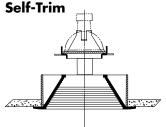
Adjustable pinhole spot with black baffle. Matte white trim. 35°V x 360°H adjustment. Vertical locking mechanism. Max 75W MR-16

Pinhole

LV4 Pinhole - Milligrove Baffle

Fixed pinhole spot with black milligroove baffle and matte white trim

Max. 75W MR-16



STLV1B Downlight Reflector

Self-trim black Alzak open reflector and black Alzak trim ring.

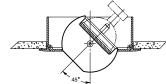
STLV1C Downlight Reflector

Same as above with clear Alzak reflector and clear Alzak trim ring.

STLV1G Downlight Reflector

Same as above with gold Alzak reflector and gold Alzak trim ring. Max. 75W MR-16

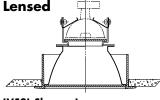
Eyeball Adjustable



LV7 Adjustable Eyeball

Regressed Eyeball

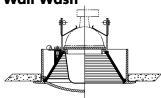
White surface eyeball with 45°V and 360°H adjustment. Matte white trim ring. Max. 75W MR-16



LV50L Shower Lens

Solite® glass lens shower trim with matte white trim ring. Solite lens offers low brightness viewing with excellent light transmission at nadir. Wet location approved.



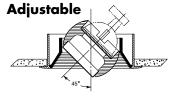


LV6 Wall Wash

Matte white eyelid wall washer with interior black baffle, interior kicker reflector and formerly LV17 spread lens. Matte white trim ring.

Max. 75W MR-16

Mirror Light

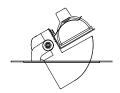


LV8 Regressed Eyeball

Black regressed eyeball with black baffle. 45°V x 360°H adjustment with vertical aiming lock. Matte white trim ring. Max. 75W MR-16

NOTES

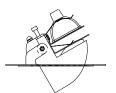
Refer to www.prescolite.com for additional photometric tests (IES Files).



LV9 Mirror Light

Reference specification sheet LFR-INC-029. Max. 75W MR-16

Framing Projector



LV30 Framing Projector

Reference specification sheet LFR-INC-030. Max. 75W MR-16



