Copper Mechanical Connectors

Join two cables end-to-end.

LOCKTITE® Two-Way Connectors

- · Cables held by saddle and tightened by screws
- Built-in lockwashers
- For use with code copper conductor (600V)



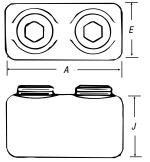


		DIMENSIONS (IN.)		
CAT. NO.	CABLE SIZE	Α	E	J
32503 [†]	14 Sol. to 8 Sol.	11//8	3/8	15/32
32505 [†]	8 Sol. to 4 Str.	13/8	1/2	17/32
32507	4 Sol. to 1 Str.	15//8	5/8	27/32
32509	1 Sol. to 2/0	11//8	3/4	11/32
32511	2/0 to 4/0	25/16	¹⁵ / ₁₆	11/4
32513	4/0 to 300	21/16	11/8	1½
32515	300 to 500	23/4	11/4	125/32
32517	500 to 750	31/8	1½	21/16
32519	750 to 1,000	31//8	111/16	29/32

†With Filister Head Screw.

For torque requirements, see page F-188.





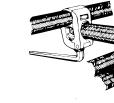
Designed for easy, one-person installation.

LOCKTITE® Tee-Parallel Taps

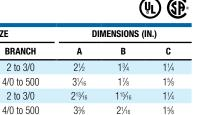
- · Tap hangs on main while branch is inserted
- Simply tighten screw to lock in place
- For use with code copper conductor (600V)

CABLE SIZE

500 to 750







21/16

21/16

500 to 750 For torque requirements, see page F-188.

MAIN

300 to 500

300 to 500

500 to 750

500 to 750

CAT. NO.

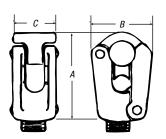
35011

35013

35015

35017

35019





4

800.816.7809 Fax: 901.252.1354



