

February 2004

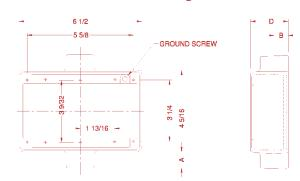
B Index

FS and FD Three-Gang Cast Device Boxes: Malleable Iron, Aluminum

Unilets for Use with Threaded Rigid Conduit and IMC. All Device Boxes have Ridge Top Construction.

		STD. PKG.	FERROUS AL	FERROUS ALLOY		UMINUM
ILLUSTRATION	SIZE		Catalogue Number	Wt. lbs.	Catalogue Number	Wt. lbs.
S Three-Gang Bodies	•					
	3/4	5	FSC-23 Shallow	3.60	FSC-23A Shallow	1.20
	1	5	FDC-33 Deep	4.00	FDC-33A Deep	1.33
ILLUSTRATION		atalogue Number	Desc	ription	Std. PKG.	Wt. lbs. Per 100
hree-Gang Covers						
	FS	-43*	Blank Cover, Stee	el – Electrogalva	nized 20	27
FS-63*		Duplex Receptac Electrogalvanized		20	23	
000	FS	-93*	Tumbler Switch, S Electrogalvanized		20	25
(o	FS.	-699*	Combination Duplex Receptacle a Switch Cover, Steel – Electrogalva			25
(63)	FS	-669*	Combination Dup Switch Cover, Ste			25
Vaportight Covers Furnished with gasket an	nd stainless	steel screw	s			
1	FS	-300g*	Blank Cover, Ferr	ous Alloy	10	120
	FS.	-1283††	Aluminum Cover of Tumbler Switcl Push Pull operati		330	

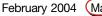
Dimensions for Three-Gang Devices



Hub	Α	В	С	D		E
Size				FS	FD	
1/2	3/4	5/8	1-3/8	2	2-3/4	2-3/16
1	7/8	7/8	1-1/4	2	2-3/4	2-3/16

^{*} Available in Aluminum: Add suffix "A" to Catalog No. †† Maximum copper content less than 4/10 of 1%.













FS and FD Four-Gang Cast Device Boxes: Malleable Iron, Aluminum

Unilets for Use with Threaded Rigid Conduit and IMC. All Device Boxes have Ridge Top Construction.

			FERROUS ALLOY		
ILLUSTRATION	SIZE STD. PKG.				
FS Four-Gang Bodies					
	3/4" 5		See FDO-4 on page B-16		
ILLUSTRATION	Catalogue ILLUSTRATION Number		Description		
our-Gang Covers					
	FS-44* FS-64* FS-94*		Blank Cover, Steel - Electrogalvanized. Fits FSC-24		
8			Duplex Receptacle Cover, Steel - Electrogalvanized. Fits FSC-		
			Tumbler Switch Cover, Steel - Electrogalvanized. Fits FSC-24		
	F	K-94*	Tumbler Switch Cover, Steel – Electrogalvanized. Fits FDO-4 listed on page 16		
* Above covers attach to devices			ach to devices		

Vaportight Covers

Furnished with gasket and stainless steel screws



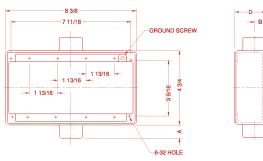
FS-400G* Blank Cover, Ferrous Alloy. Fits FSC-24

FK-400G* Blank Cover, Ferrous Alloy. Fits FDO-4 on page 16

Gaskets



Dimensions FS and FD Unilets



Hub	Α	В	С	D	
Size				FS	FD
1/2	3/4	5/8	1-3/8	2	2-3/4
1	7/8	7/8	1-1/4	2	2-3/4

^{*} Available in Aluminum: Add suffix "A" to Catalog No. Cast Covers are copper free (Max copper content less than 4/10 of 1%).



February 2004







^{*} Above covers attach to box