OWP-SL-101-LED

LED Die-Cast Slimline Wall Pack Series

25 Wattage / 2700 Lumens

lote:	Туре:
Project Name:	
atalog Number:	



APPLICATIONS:

The Slimline Wall Pack maintains a traditional appearance while reducing energy consumption by over 75%. Dusk to dawn technology ensures that the fixture will automatically turn on when light is needed. An ideal solution for multi-family, residential, apartment complexes, mobile home parks, and university housing.

FEATURES:

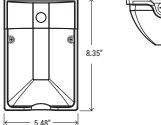
- Sealed die-casting profile for outdoor applications
- Consumes 25W to replace 50W HID
- MVOLT (120-277V)
- Lumen output of 2700 lumens with efficacy of 108lm/W
- · Long lasting with lifespan 50,000 hrs
- Built-in UL Class 2 LED driver, 120-277V photocell included
- · UL Wet location listed
- DLC qualified**

LENS:

Polycarbonate optical lens with UV stabilizers

SPECIFICATIONS:

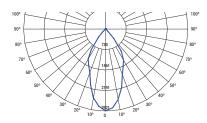
LUMENS	2700 lumens	
WATTAGE	25W	
ССТ	30K, 40K, 50K	
CRI	70	
VOLTAGE	120-277 VAC	
POWER FREQUENCY	50/60 Hz	
FINISH	Bronze, Wite	
APPLICABLE ENVIRONMENT	Dry/Damp/Wet location	





PHOTOMETRICS:

DIMENSION:



В	U	G
1	3	1




DLC fixture, please consult factory







Ordering Guide > Example: OWP-SL-101-LED-2700L-MVOLT-40K-BZ



^{**} DesignLights Consortium@ (DLC) qualified product. Not all versions of this product may be DLC qualified. Please check the DLC Qualified Products List at www.designlights.org to confirm which versions are qualified.

INSTALLATION:

Convenient cast-in template for easy mounting over standard 4" outlet box; or there are top, back, side 1/2" threaded hubs available for conduit entry.

