

## FEATURES & SPECIFICATIONS

#### INTENDED USE

Recessed remodeler rated Non-IC for use in Remodel applications.

Approved for all ceiling and wiring types.

#### CONSTRUCTION

Snap-on splice box provided with ground wire and knockout opening for Romex clamp.

#### **ELECTRICAL SYSTEM**

Durable medium base porcelain socket is mounted securely to top of reflector housing.

Thermal protection provided against improper insulation use.

#### **INSTALLATION**

Mounting ring prongs provide snug reflector fit in ceiling.


Galvanized metal mounting ring accommodates ceiling thickness from 1/8" to 1" and provides snug reflector fit.

For end of run wiring installations only.

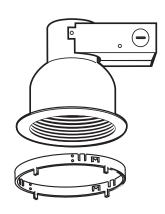
#### LISTING

U.L. Listed to U.S. and Canadian safety standards.

Damp location listing.



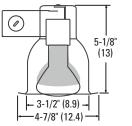
4" Remodeler

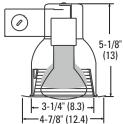


# E3 SERIES

#### INCANDESCENT

Non-IC Remodel Construction Complete Optical/Electrical



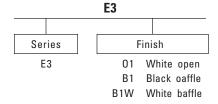


All dimensions are inches (centimeters).

# **ORDERING INFORMATION**

Lead times will vary depending on options selected. Consult with your sales representative.

Example: E3B1W



#### NOTE:

See trim summary on reverse side for maximum wattages.

Downlighting and Track Sheet #: E3 Series RCMP-110

# E3 Series 4" Incandescent Complete Optical Fixtures

Description Catalog number Maximum wattage Sheet number

# General/Task

Open **E301** 

White

50W R20 50W PAR20

Non-IC

RCMP-110

Baffle

E3B1 Black Baffle E3B1W White Baffle

50W R20 50W PAR20

Non-IC

RCMP-110

### NOTES:

1 Maximum wattage listed. Lower wattage lamps may be used.

