

# **FEATURES & SPECIFICATIONS**

**INTENDED USE** — Built on the compact, low-profile Z strip channel, this LED strip offers long maintenance-free life, several color temperatures, lumen outputs and lengths. Ideal for new construction and retrofit applications in T8 lengths. Ideal for use in commercial, retail, manufacturing, warehouse, and display applications. **Certain airborne contaminants can diminish integrity of acrylic.** <u>Click here for Acrylic Environmental Compatibility table for suitable uses.</u>

**CONSTRUCTION** — Compact-design channel and cover are formed from code-gauge cold-rolled steel. Easy to install six-point row aligner included for continuous row mounting.

Finish: Paint options include high-gloss, baked white enamel (WH), or matte black (MB). Five-stage iron phosphate pre-treatment ensures superior paint adhesion and rust resistance.

**OPTICS** — Standard diffuse snap on/snap off lens eliminates pixels, improves uniformity and minimizes glare.

**ELECTRICAL** — Utilizes high-output LEDs integrated on a two-layer circuit board, ensuring coolrunning operation. Optional internal pluggable wiring harness for reduced labor cost in row mounting applications (see PLR\_ordering information on page 3). Electronic LED driver is rated for 75 input watts maximum (see Operational Data on page two for actual wattage consumption), **multi-volt input and 0-10V dimming standard**. This fixture is designed to with stand a maximum line surge of 1.5kV at 0.75kA combination wave for indoor locations, for applications requiring higher level of protection additional surge protection must be provided.

LEDs provide 80CRI or 90 CRI at 3000 K, 3500 K,4000 K or 5000 K.

Lumen output up to 1,500 lumens per foot. Luminaire should be installed in applications where ambient temperatures do not exceed  $86 \, ^{\circ}$ F (30  $^{\circ}$ C).

**INSTALLATION** — Fixture may be surface mounted (with or without ZSPRG hanger), pendant or stem mounted with appropriate mounting options. Six-point aligner locks in place for easy continuous row mounting.

**LISTINGS** — CSA certified to US and Canadian safety standards. For use in damp locations between  $-4 \,^{\circ}\text{F}$  (-20  $^{\circ}\text{C}$ ) and 86  $^{\circ}\text{F}$  (30  $^{\circ}\text{C}$ ).

**WARRANTY** — 5-year limited warranty. Complete warranty terms located at <u>www.acuitybrands.com/CustomerResources/Terms\_and\_conditions.aspx</u>

**Note:** Actual performance may differ as a result of end-user environment and application.

All values are design or typical values, measured under laboratory conditions at 25 °C.

Specifications subject to change without notice.

Catalog Number			
Notes			
Туре			



**LED Striplight** 

ZL<sub>1</sub>D

24", 48" and 96" Lengths



ORDER	ERING INFORMATION Lead times will vary depending on options selected. Consult with your sales representative.													Example: ZL1D L48 3000LM FST MVOLT 40K 80CRI WH				
Series		Lengt	:h	Nominal I	umens¹	Diffuse	er	Voltage	1	Color temp	erature	Color re	endering	Options		Paint	finish	
ZL1D	LED striplight	L24	24"	1500LM 2500LM 3500LM 3000LM 5000LM	1,500 lumens <sup>2</sup> 2,500 lumens <sup>2</sup> 3,500 lumens 3,000 lumens <sup>2</sup> 5,000 lumens	FST	Drop lens	MVOLT 120 208 240 277	120-277V 120V 208V 240V 277V	30K 35K 40K 50K	3000 K 3500 K 4000 K 5000 K	80CRI 90CRI	80 CRI 90 CRI	PLR PLR1LVG	Plug-in wiring <sup>4</sup> Plug-in wiring- low voltage <sup>5</sup>	WH MB	White Matte black	
TZL1D	LED striplight	L96	96"	7000LM 6000LM 10000LM	7,000 lumens 6,000 lumens <sup>2</sup> 10,000 lumens	_		347 480	347V <sup>3</sup> 480V <sup>3</sup>					E7W	Emer- gency battery pack <sup>3,6</sup>			

#### Accessories: Order as separate catalog number. HC36 Hanger chain, 36" LSXR Sensor Switch® LSXR occupancy sensor4 ZACVH Aircraft cable 10' (one pair) ZSPRG For 15/16" T-grid only Luma-tilt™ angle bracket for shelf or ledge mounting only ZLANGBKT WGZ24 24" wireguard, white NPP16D nLight® switching/dimming module WGZ48 48" wireguard, white7

14000LM 14,000 lumens

#### Notos

- 1 See Operational Data on page 2 for actual lumens.
- 2 Not available with 0-10V dimming option.
- 3 Not available with L24, 24" fixture. 347V and 480V utilize a step-down transformer.
- 4 See ordering information on page 3.
- 5 Must use ZSPRG for surface mounting when ordering this option.
- 6 Must specify voltage. 120, 208, 240 or 277V.
- 7 Order 2 for tandem double length fixtures (TZL1D).

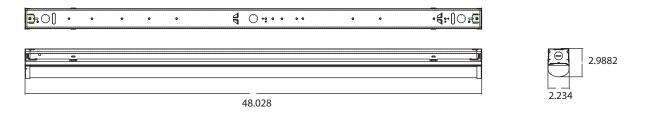
INDUSTRIAL

# **ZL1D** LED Striplight

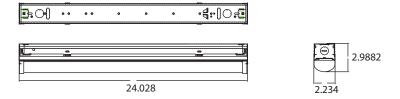
OPERATION	IAL DATA						
Nominal lumen package	Length (inches)	Delivered lumens 3000 K CCT @ 77°F (25°C) ambient temperature	Delivered lumens 3500 K CCT @ 77°F (25°C) ambient temperature	Delivered lumens 4000 K CCT @ 77°F (25°C) ambient temperature	Delivered lumens 5000 K CCT @ 77°F (25°C) ambient temperature	Wattage @120V	Comparable light source
1,500LM	24	1,966	2,013	2,047	2,141	18W	1-lamp 17W T8
2,500LM	24	2,679	2,734	2,808	2,832	22W	1-lamp 32W T8, 1-lamp 54W T5H0, 50W HID
3,500LM	24	4,210	4,295	4,412	4,450	39W	1-lamp 32W T8, 1-lamp 54W T5H0, 50W HID
3,000LM	48	3,740	3,830	3,894	4,073	33W	1-lamp 32W T8, 1-lamp 54W T5H0, 50W HID
5,000LM	48	5,245	5,352	5,497	5,544	42W	2-lamp 32W T8, 1-lamp 54W T5H0, 70W HID
7,000LM	48	7,403	7,553	7,758	7,825	67W	3-lamp 32W T8, 2-lamp 54W T5H0, 100W HID
6,000LM	96	7,431	7,609	7,737	8,093	60W	3-lamp 32W T8, 2-lamp 54W T5H0, 100W HID
10,000LM	96	10,456	10,669	10,958	11,052	83W	4-lamp 32W T8, 2-lamp 54W T5H0, 100W HID
14,000LM	96	14,927	15,231	15,644	15,778	134W	4-lamp 32W T8, 3-lamp 54W T5H0, 150W HID

# **DIMENSIONS**

PALLET DIMENSIONS											
Length	Approximate weight	Fixtures per pallet	Approximate pallet dimensions (L x W x H)								
L24	7 lbs.	176	46" X 51" X 31 5/8"								
L48	13 lbs.	176	46" X 51" X 31 5/8"								
L96	26 lbs.	176	46" X 98 1/2" X 31 3/8"								



**ZL1D L48** 



ZL1DL24

# **PHOTOMETRICS**

Please see <u>www.lithonia.com</u>.

### PRODUCT INFORMATION

Advanced plug-in system with three-circuit capability. Available on industrial and strip products and a variety of architectural products mounted in continuous rows. 1, 2, 3 and 4-lamp fixtures. PLR22 (2-cir-

cuit) and PLR33 (3-circuit) crossover harness switches hot circuit serving next fixture in row. Reduces fixture types on job for alternating circuit applications (see example below.)

Easy one-step installation, saves up to 35% on labor costs. Expanded switching flexibility helps save energy. Rows can be 50% longer with two-circuit systems. Polarized, lock-together nylon connectors prevent miswiring in the field. #12 THHN conductor, rated 600V, 90°C. White neutral wire included. Grounding accomplished by fixture in-row connectors.

CSA certified systems available with up to 2 circuits. G ground required.

Note: Specifications subject to change without notice.





Wiring

Advanced 3-Circuit Plug-In

ORDERING INFORMATION Lead times will vary depending on options selected. Consult with your sales representative.

Series	Number o	of hot wires	Branch circuits				Dim	ming	Ground		
PLR PLR22 PLR33	(blank) 1 2 3	Not required for 22 or 33 Black Black and red Black, red and blue	Circuits to (blank) A	which ballast is connected Not required for 22 or 33 Black wire	B C	Red wire Blue wire	LV	Low-voltage dimming	(blank) G	No ground in PLR Ground. Maximum 2 circuits	

#### **Typical Applications**

- · Multiple-circuit and single-circuit for longer continuous rows
- Multiple-circuit with alternating fixtures on separate circuits, 2-circuit (PLR 22) and 3-circuit (PLR 33)
- · Multiple circuit with night-lights located along row as desired

	TYPICAL APPLICATIONS											
PLR 3 C	PLR 3 C	PLR 3 C	PLR 3 C	PLR 2 B	PLR 2 B	PLR 2 B	PLR 2 B	PLR 1	PLR 1	PLR 1		
(All PLR22)												
Circuit A	Circuit B	Circuit A	Circuit B	Circuit A	Circuit B	Circuit A	Circuit B	Circuit A	Circuit B	Circuit A		
(All PLR33)												
Circuit A	Circuit B	Circuit C	Circuit A	Circuit B	Circuit C	Circuit A	Circuit B	Circuit C	Circuit A	Circuit B		
PLR 3 A	PLR 3 A	PLR 3 A	PLR 3 C	PLR 3 B	PLR 3 B	PLR 3 B	PLR 3 C	PLR 3 A	PLR 3 A	PLR 3 A		

## PRODUCT INFORMATION

A standard occupancy time delay is also present to ensure lights turn off (once minimum on timer has also elapsed) if no occupancy is detected.

This timer is factory set at 10 minutes to promote energy savings, but is adjustable between 30 seconds and 30 minutes. These adjustments may be done through the unit's push-button.

#### FEATURES

- Four interchangeable lenses high mount 360°, low mount 360°, high mount aisleway, and small motion 360°.
- Integrated mounting bracket drops lens down 3" from chase nipple no bracket accessory required.
- 100% digital PIR detection provides excellent RF immunity

Note: Specifications subject to change without notice.

# Passive Infrared Indoor Occupancy Sensor



Single Relay



ORDERING INFORMATION Lead times will vary depending on options selected. Consult with your sales representative.

Exampl	<b>e:</b> LSXK	10 ADC HV	/OLI 30M

LSXR												
Series		Lens optio	n					Dimming/photocell				
LSXR	Passive Infrared Indoor Occupancy Sensor	6 10 50	No lens High mount, 360° Low mount, 360° High mount aisleway Small motion, 360°	610 650 3PK 4PK	3	mount 360° 360° and aisleway mount 360° and aisl	leway	(blank) HL P ADC ANL	Switch Dimmi	ow occupancy operation ing photocell (on/off) ng and switching photocell ng and switching photocell with ow occupancy operation		

V	Voltage M		Max dim level		Min dim level		Lead length		Temp humidity		Default time delay	
`	blank) VOLT	120-277 VAC (MVOLT) 347-480 VAC	(blank) 9H 8H 7H	10 VDC 9 VDC 8 VDC 7 VDC	(blank) 1V 2V 3V 4V 5V 6V	Minimum dimming level of ballast 1 VDC 2 VDC 3 VDC 4 VDC 5 VDC 6 VDC	(blank) 42L	14" 42"	(blank) LT	None Low temperature	5M 15M 20M 30M	10 minutes (with minimum 15 minutes on time) 5 minutes (LED only) 15 minutes 20 minutes 30 minutes

For additional information see www.lithonia.com

# **OPTIONS AND ACCESSORIE**

The Z Series fixture offers numerous options for almost every electrical and optical component, including a long list of field-installable accessories.



#### HANGER CHAIN

36" chain with Y hanger.

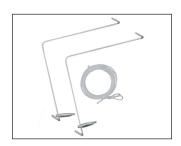
Order as: HC36



#### **Z SPRING HANGER**

Snap 'n' lock design requires no fasteners and can be used on T-grid ceiling or universal mounting systems.

Order as: ZSPRG



#### **ZACVH HANGER**

10' Aircraft cable with Y hanger.

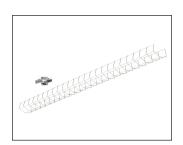
Order as: ZACVH



#### ANGLE MOUNTING BRACKET

Luma-tilt™ angle bracket ships as a pair

Order as: ZLANGBKT



#### WIRE GUARD

Order as: WGZ24

WGZ48