SKYLARK.

The Original Designer-Style Slide Dimmer



Product Family Features

- The original designer-style slide dimmer for a standard designer wallplate opening
- Full family of products for most lighting sources
- Preset and slide-to-off dimmers
- Optional nightlight models available
- Dual slide-to-off dimmers and dual slide-to-off fan and light controls available
- Uses standard single-pole and 3-way wiring for easy installation

Specification Features

(See Performance Specifications, pg. 144)


- Electrostatic discharge protection
- Mechanical air-gap switch to disconnect load power
- Includes radio frequency interference suppression circuitry
- Power-failure memory
- Precise color consistency
- UV stable color

Designer Gloss Colors/Finishes (See Color/Finish Guide, pg.8)

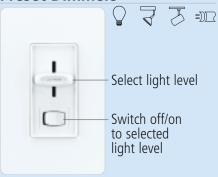


Skylark.

Slide-to-Off Dimmers



Preset Dimmers



Preset Dimmers with Nightlight




Dual Slide-to-Off Dimmers



Dual Slide-to-Off Fan and Light Controls




Replacement Knobs



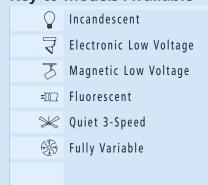
Slide-to-Off Fan-Speed **Controls**



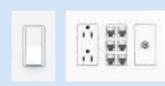
Slide-to-Off Fan-Speed Controls with On/Off Light Switch



Key to Models Available




Claro Accessories and Wallplates, pg.72



Switches, Receptacles, GFCI Receptacles, Isolated Ground Receptacles, Telephone and Cable Jacks, and 1- to 6-Gang Wallplates

Related Products



Installation **Considerations**



2.50" Deep Backbox Recommended (minimum)

Control Depth ≤ 1.44" (37mm)

Skylark_®

Description Maximum Capacity* Model # **Dimmers** Ships in 48 hrs. Colors/Finishes **Incandescent** Add color/finish suffix to model # Slide-to-Off Dimmers Example: S-600- WH Sinale Pole 600W S-600-**WH** White 1000W S-1000-**IV** Ivory Single Pole **AL** Almond Product Above: Derating required if ganged, pg.91. **LA** Light Almond **GR** Gray **BR** Brown Preset Dimmers with On/Off Switch **BL** Black Single Pole 600W S-600P-Colors meet NEMA color 1 Single Pole 1000W S-10Pstandards where standards exist 3-Way** 600W S-603P-3-Way** 1000W S-103P-**Wallplates** Product Above: Derating required if ganged, pg.91. & Accessories Claro® wallplates sold separately, pg.77. Preset Dimmers with Nightlight Matching Claro switches, Single Pole 600W S-600PNLreceptacles, phone and Single Pole S-10PNL-1000W cable jacks, pg.72. 3-Way** 600W S-603PNL-What's Included 3-Way** 1000W S-103PNL-Product Above: Derating required if ganged, pg.91. **Dual Slide-to-Off Dimmers** Control, knob Two Single-Pole 300W S2-L-*Maximum Capacities **Dimmers** each Dimmer For capacities in multigang Product Above: Derating required if ganged, pg.91. installations, see ganging and derating information, pg.91. **3- and 4-Way Switching Use with Claro switches **Electronic Low Voltage** (CA-3PSH- or CA-4PSH-), pg.75, or other mechanical switches. Preset Dimmers with On/Off Switch Single Pole 300W SELV-300P-**Single-Gang Wallplate** 1 . 3-Way** 300W SELV-303P-**Dimensions** 2.94" (75mm) 4.69" (119mm) W: **Products Above:** Requires neutral wire connection. H: Derating required if ganged, pg.91. 0.30" (7.6mm) **Magnetic Low Voltage** Preset Dimmers with On/Off Switch Controls are 120V 60Hz unless noted. Single Pole 600VA (450W) SLV-600P-**Global Ordering** 3-Way** 600VA (450W) SLV-603P-Products Above: Wattage indicates maximum lamp load, For More Information: see Dimming Basics, pg.153. Derating required if ganged, pg.91. www.lutron.com/skylark Fax-on-Demand 1.800.523.9466



Description

Maximum Capacity* Model #

Dimmers (cont.)



Fluorescent Dimming with Hi-lume_®, Compact SE_™, and Eco-10_™ Electronic Ballasts

Preset Dimmers with On/Off Switch



 Single Pole
 8A
 SF-10P

 Single Pole, 277V
 6A
 SF-12P-277

 3-Way**
 8A
 SF-103P

 3-Way,** 277V
 6A
 SF-12P-277-3

Products Above: Use with Lutron Hi-lume, Compact SE, and Eco-10 line-voltage control electronic dimming ballasts. See 3-Wire Dimming Ballasts, pgs.132,134. Requires neutral wire connection. No derating required if ganged.

Fluorescent Dimming with Tu-Wire Electronic Ballasts



Preset Dimmers with On/Off Switch

Preset Diffillers With OffOff Switch

Single Pole/3-Way** 5A **SFTU-5A3P-** *Product Above:* For best performance use with Lutron Tu-Wire

line-voltage control electronic dimming ballasts. For other applications please contact the Lutron Technical Support Center. See 2-Wire Dimming Ballasts, pg.136. Derating required if ganged, pg.91.

Fluorescent Dimming with Magnetic Ballasts



Preset Dimmers with On/Off Switch

 Single Pole
 10 lamps
 SF-10P

 Single Pole, 277V
 12 lamps
 SF-12P-277

 3-Way**
 10 lamps
 SF-103P

 3-Way,**
 277V
 12 lamps
 SF-12P-277-3

Products Above: Requires neutral wire connection. Other manufacturers' design criteria for their magnetic dimming ballasts generally do not allow for dimming below 20%. For best performance and reliability, Lutron strongly recommends using Hi-lume, Compact SE, Eco-10, Tu-Wire, or TVE™ electronic dimming ballasts and appropriate controls, pg.130. For approved magnetic ballast manufacturers and derating information contact the Lutron Technical Support Center.

Hi-Power 2.4.6 Dimming Modules

To increase load capacity up to 30,000W/VA in most popular sources, use one S-600- or S-603P- and add up to five dimming modules. See pg.142 for information.

Important Information

Ships in 48 hrs.

Colors/Finishes

Add color/finish suffix to model # Example: **SF-10P-WH**

WH White

IV Ivory

AL Almond

LA Light Almond

GR Gray

BR Brown

BL Black

Colors meet NEMA color standards where standards exist

Wallplates & Accessories



Claro_® wallplates sold separately, pg.77.

Matching Claro switches, receptacles, phone and cable jacks, pg.72.

What's Included



Control, knob

*Maximum Capacities

For capacities in multigang installations, see ganging and derating information, pg.91.

**3- and 4-Way Switching

Use with Claro switches (CA-3PSH- or CA-4PSH-), pg.75, or other mechanical switches.

Single-Gang Wallplate Dimensions

W: 2.94" (75mm) H: 4.69" (119mm) D: 0.30" (7.6mm)

Controls are 120V 60Hz unless noted.





NOM Global Ordering see pg.181

For More Information: www.lutron.com/skylark Fax-on-Demand 1.800.523.9466



Description

Maximum Capacity Model #

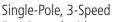
Fan-Speed Controls



Ouiet Controls

For use with one ceiling paddle fan.

Dual Slide-to-Off Fan and Light Controls



1.5A fan/ S2-LFSQ-

SFSQ-F-

SFSQ-F-HO-

Fan Control with 300W incandescent

Single-Pole Dimmer light

Product Above: Fan/light controls require two switched hot wires between the control and the fan/light, see Wiring Diagram #21, pg.166. No derating required if ganged.

Ships in 48 hrs. **Colors/Finishes**

Add color/finish suffix to model # Example: **S2-LFSQ-WH**

WH White

IV Ivory

AL Almond

LA Light Almond

GR Gray

BR Brown

BL Black

Colors meet NEMA color standards where standards exist

Wallplates & Accessories



Claro_® wallplates sold separately, pg.77.

Matching Claro switches, receptacles, phone and cable jacks, pg.72.

What's Included



Control, knob

Single-Gang Wallplate Dimensions

2.94" (75mm) 4.69" (119mm) H: D: 0.30" (7.6mm)

Slide-to-Off Fan-Speed Controls

Single Pole, 3-Speed 1.5A Single Pole, 3-Speed

2A

Product Above: Use SFSQ-F-HO- with Hunter Original® series

fans only. No derating required if ganged.



Slide-to-Off Fan-Speed Controls with On/Off Light Switch

Single-Pole, 3-Speed 1.5A fan/ SFSQ-LF-Fan Control with 360W incandescent

Single-Pole Switch liaht

Product Above: Fan/light controls require two switched hot wires between the control and the fan/light, see Wiring

Diagram #18 and #19, pg.166. No derating required if ganged.

Controls are 120V 60Hz unless noted.





Global Ordering

For More Information: www.lutron.com/skylark Fax-on-Demand 1.800.523.9466



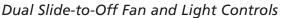
Description

Maximum Capacity* Model #

Fan-Speed Controls (cont.)

Fully Variable Controls

Use for one or more ceiling paddle fans or exhaust fans (do not mix fan types on one control).



Single-Pole 2.5A fan/ **S2-LF-**Fan Control with 300W incandescent

Single-Pole Dimmer light

Product Above: Fan/light controls require two switched hot wires between the control and the fan/light, see Wiring Diagram #21, pg.166. Derating required if ganged, pg.91.

Slide-to-Off Fan-Speed Controls

Single Pole, Adjustable 5A Minimum Speed SFS-5E-

Products Above: To use as a combined fan-speed control/light switch (360W incandescent), see Wiring Diagram #18 and #19, pg.166. Derating required if ganged, pg.91.

Replacement Parts



White (WH) Preset/Slide-to-Off Knobs

Ivory (IV) Preset/Slide-to-Off Knobs

SK-IV

Split Knobs

Contact

Contact Customer Service

Product Above: Standard replacement knobs available in white and ivory only. Contact Lutron Customer Service to custom order additional colors for preset, slide-to-off, or split replacement knobs.

Important Information

Ships in 48 hrs.

Colors/Finishes

Add color/finish suffix to model # Example: **S2-LF-WH**

WH White

IV Ivory

AL Almond

LA Light Almond

GR Gray

BR Brown

BL Black

Colors meet NEMA color standards where standards exist

Wallplates & Accessories



Claro® wallplates sold separately, pg.77.

Matching Claro switches, receptacles, phone and cable jacks, pg.72.

What's Included



Control, knob

*Maximum Capacities

For capacities in multigang installations, see ganging and derating information, pg.91.

Single-Gang Wallplate Dimensions

W: 2.94" (75mm) H: 4.69" (119mm) D: 0.30" (7.6mm)

Controls are 120V 60Hz unless noted.





Global Ordering see pg.181

For More Information: www.lutron.com/skylark Fax-on-Demand 1.800.523.9466

