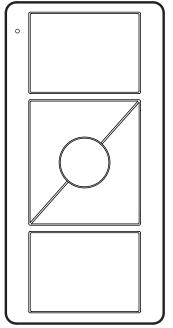
369612h 1 01.12.16

Pico_® Wireless Control (for North, Central, and South America)

The Pico® wireless control is a flexible and easy to use device that allows the user to control Lutron® wireless load-control devices from anywhere in the space. This battery-operated control requires no external power or communication wiring.

Features

- Provides control for the following:
 - Caséta® Wireless controls
 - Energi Savr Node™, Quantum®, and myRoom™ systems, through the use of a QS sensor module (QSM)
 - Vive™ systems, including:
 - · Maestro Wireless® controls
 - · PowPak® modules
 - GRAFIK Eye® QS wireless systems
 - HomeWorks® QS wireless systems
 - Maestro Wireless® controls
 - PowPak® modules
 - RadioRA® 2 systems
 - Serena® RF remote control shades
 - Sivoia® QS wireless systems
- Control available in a variety of button marking options.
- Easy reconfiguration for use as:
 - Handheld remote
 - Wall-mount control (with or without faceplate; faceplate adapter kit sold separately)
 - Car visor control (car visor clip sold separately)
 - A table top control (table top pedestal sold separately).
- Battery-powered. Requires no wiring.
- 10 year battery life (one CR2032 battery included).
- Can provide control of blinds, curtains, or lighting devices within a range of 30 ft (9 m) through walls and 60 ft (18 m) line-of-sight.
- BAA-compliant model numbers available. Add a "U" prefix to the model number.



Pico® wireless control

LUTRON SPECIFICATION SUBMITTAL

**EOTHOR* SPECIFICATION SODWITTAL			raye.
	Job Name:	Model Numbers:	
	Job Number:		

369612h 2 01.12.16

Specifications

Regulatory Approvals

- Lutron® Quality Systems registered to ISO 9001:2008.
- FCC Certified (U.S.A.)
- IC Certified (Canada)
- COFETEL Certified (Mexico)
- SUTEL Certified (Costa Rica)
- Anatel Certified (Brazil)

Power

- Operating Voltage 3 V===
- (1) CR2032 Battery (included)

System Communication and Capacity

- Communicates using Radio Frequency (RF) at 431 MHz to 437 MHz.
- Thousands of system addresses prevent interference between systems.
- Can be assigned to control blinds, curtains or lighting devices that are within a 30 ft (9 m) range.
- Can be configured as a scene or zone control in GRAFIK Eye® QS wireless applications.

Mounting Considerations

- Mounting of any RF devices on or in close proximity to a metal surface will drastically reduce the effective range of radio signal transmission or reception.
- All RF devices must be mounted on non-conductive materials to ensure proper performance.
- If you wish to mount your Pico_® wireless control to a metal surface, the PICO-MOUNT-1-XX-CPN5733 will be required in order to maintain proper RF performance. For availability, please contact your local Lutron_® sales office.

Environment

- Ambient operating temperature: 32 °F to 140 °F (0 °C to 60 °C)
- Maximum 90% non-condensing relative humidity
- Indoor use only

Warranty

1 Year Limited Warranty
 For additional Warranty information, please visit www.lutron.com/TechnicalDocumentLibrary/ 369-119_Wallbox_Warranty.pdf


 \$\$LUTRON •	SPECIFICATION	SUBMITTAL
----------------------	---------------	-----------

**LOTTON GODWITTAL		r agc.
Job Name:	Model Numbers:	
Job Number:		

369612h 3 01.12.16

Model Number

For order quantities of 96 pieces or greater of the same model number, bulk packaging may be available. Mounting hardware is not included with bulk packaging. Please contact Lutron® Customer Service for availability at 1.888.LUTRON1 (1.888.588.7661).



Frequency/Channel Codes:

<u>Code</u>

J — 431.0 - 437.0 MHz

Button Configuration Codes:

Button Config	<u>guration</u>	<u>Code</u>	
2 Button		2B	
2 Button with	Raise/Lower	2BRL	
3 Button		3B	
3 Button with	n Raise/Lower	3BRL	
2 Button (2B)	2 Button with Raise/Lower (2BRL)	3 Button (3B)	3 Button with Raise/Lower (3BRL)

Color Codes:

<u>Gloss Color</u>	<u>Code</u>
White	WH
Black	BL
lvory	IV
Light Almond	LA

White/Gray WG (Top and Raise buttons are White; Preset, Lower, and Bottom buttons are Gray)

Continued on next page...

%LUTRON	N₃ SP	ECIFICAT	TION S	UBMITTA
ジLU I KO r	Na SP	ECIFICA	HON S	UBMITTA

Job Name:	Model Numbers:
Job Number:	

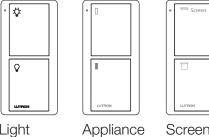
369612h 4 01.12.16

Model Number (continued)



Button Marking Codes:

2 Button

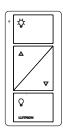


Light (L01) (L02)

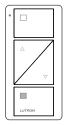


Screen (S08)

2 Button with Raise/Lower

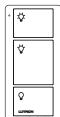


Light (L01)



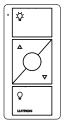
Shade (icons) (S01)



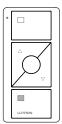


Light (L01)

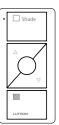
3 Button with Raise/Lower



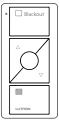
Light (L01)



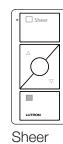
Shade (icons) (S01)



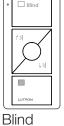
Shade (text) (S02)



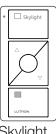
Blackout (S03)



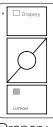
(S04)



(S05)



Skylight (S06)



Drapery (S07)



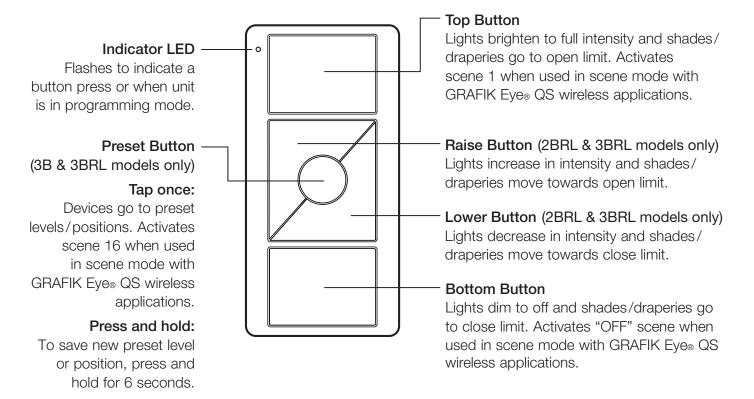
Blind (S09)

LUTRON SPECIFICATION SUBMITTAL

Page: Model Numbers: Job Name: Job Number:

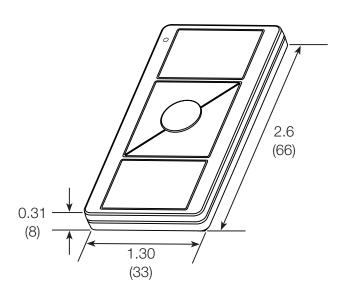
369612h 5 01.12.16

Operation



Dimensions

Measurements shown as: in (mm)



LUTRON SPECIFICATION SUBMITTAL

Job Name:	Model Numbers:
Job Number:	

369612h 6 01.12.16

Pico_® Pedestal Model Number

Pedestals sold separately. Available in gloss finish only.



Capacity Codes:

Capacity	<u>Code</u>
Single	1
Double	2
Triple	3
Quadruple	4

Color Codes:

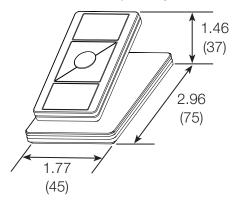
Gloss Color	<u>Code</u>
White	WH
Black	BL

Dimensions

Measurements shown as: in (mm)

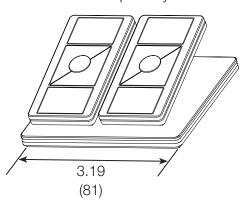
Single Pedestal

Pedestals sold separately.



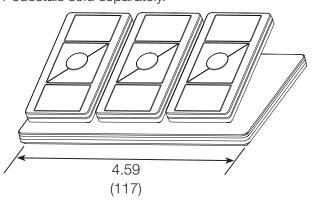
Double Pedestal

Pedestals sold separately.



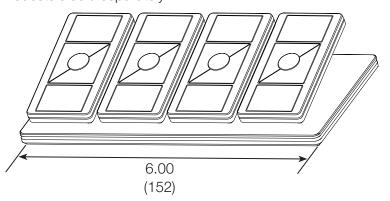
Triple Pedestal

Pedestals sold separately.



Quadruple Pedestal

Pedestals sold separately.



Page:

LUTRON SPECIFICATION SUBMITTAL

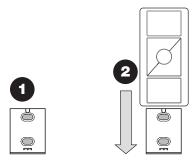
Job Name:	Model Numbers:
Job Number:	

369612h 7 01.12.16

Mounting Options

Stand Alone Mounting

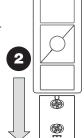
Adhesive-Mount (included with Pico® wireless control)



Screw-Mount (sold separately) Model PICO-SM-KIT

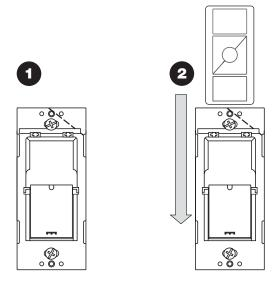
Note: Kit includes special screws to be used for more permanent mounting and/or for non-smooth surfaces.

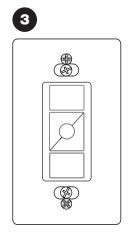


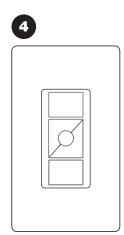


Wallbox Adapter

Model PICO-WBX-ADAPT (sold separately)







*Wallplate adapter/wallplate sold separately

Continued on next page...

※L L	JTRON.	SPECIFICATION	SUBMITTAL
-------------	--------	----------------------	-----------

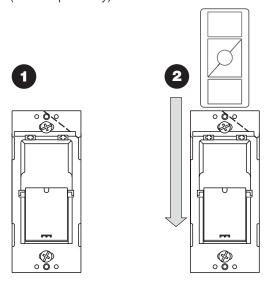
Job Name:	Model Numbers:
Job Number:	

369612h 8 01.12.16

Mounting Options (continued)

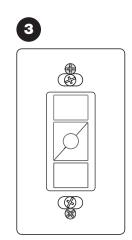
Wall-Mounting Kit

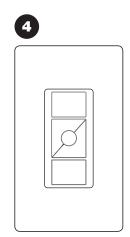
Model PJ2-WALL-WH-L01R (sold separately)



Kit includes:

- Pico® wireless control
- Claro® wallplate (with wallplate adapter)
- Wallbox adapter





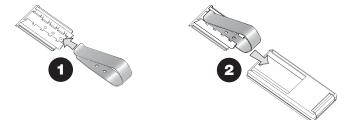
Mounting to Metal Surfaces

Model: PICO-MOUNT-1-XX-CPN5733 (sold separately)



Car Visor

Model PICO-CARVISOR-CL (sold separately)





LUTRON. SPECIFICATION SUBMITTAL

LUTRON SPECIFICATIO	Page:	
Job Name:	Model Numbers:	
Job Number:		