
Z 0

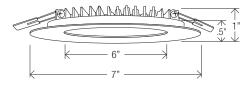
 $\Box$ 

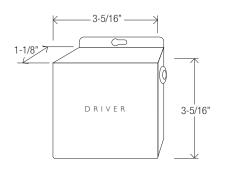
LED

6"



## **DIMENSION**





#### **INSTALLATION**

 Cut hole in ceiling and snap fixture in opening with attached spring clips. Space in ceiling needed for the driver to fit through the ceiling hole — 2".



### **CERTIFICATIONS**

• ETL listed

Energy Star

# **6" ROUND SLIM LED**

#### 1" THICK LED FIXTURE WITH HIGHER BRIGHTNESS

## FOR NEW CONSTRUCTION - INSULATED AND DROPPED CEILINGS

INPUT VOLT.	INPUT FREQ.	THD	POWER FACTOR	INPUT POWER	LUMENS
120	60Hz	<20%	>0.95	12W(+/-5%)	700L
277-347 (Non-dimmable)	60Hz	<20%	>0.95	12W(+/-5%)	700L
120	60Hz	<20%	>0.95	15W(+/-5%)	900L
277-347 (Non-dimmable)	60Hz	<20%	>0.95	15W(+/-5%)	900L

#### FEATURES

Round 6" fixtures with integral LEDs. Isolated external driver factory installed inside junction box.

One driver for every fixture required. PF>0.95. Maximum number of fixtures per standard 150W LED dimmer: 10

- Dimmable
- cETLus Approved and Energy Star Certified
- Type IC Rated Approved for Direct Contact with Insulation
- Air-tight and damp location approved
- Pot Light Housing is NOT Required even for Insulated Ceilings
- Fast and Easy to Install in Limited Space Locations
- External Driver Factory Mounted Inside Connection Box
- New Construction Rough-In Plates and Jumper Cables Available
- Available in 4 Color Temperatures (2700K, 3000K, 3500K and 4000K)
- 50,000 Hours Life; 5 Year Warranty

## **TECHNICAL SPECIFICATIONS**

**WATTAGES:** 12W and 15W

**OUTPUT: Default** Driver Voltage: 120V AC 60 Hz (Dimmable)

**Optional** Driver Voltage: 277V-347V AC 60 Hz (Non-Dimmable)

**OPTICS:** 120°

**CRI:** 90+

**▶ AMBIENT TEMPERATURE:** -40°F (-40°C) to +104°F (+40°C)

## **ACCESSORIES**



RL675-ACC-1-10F 10-ft long extension



RL675-ACC-1-20F 20-ft long extension



RL675-ROUGHPLATE



TYPE	LUMEN	CCT	CRI	FINISH	ACCESSORIES
RL675	☐ 700L-DIMTR-120 ☐ 700L-277-347 (Non-Dimmable)	ble)	90+	□ WH ( White) □ BK ( Black) □ SN ( Satin Nickel)	□ RL675-ACC-1-10F □ RL675-ACC-1-20F □ RL675-Roughplate
	□ 900L-DIMTR-120 □ 900L-277-347 (Non-Dimmable)				

