### JUNO Project: Fixture Type: Location: T420, T421, T423, T425 and T427 Contact/Phone:

#### **PRODUCT DESCRIPTION**

Designed especially for halogen PAR lamps. The Mini-PAR's compact shape and slotted yoke make it ideal for today's high styled applications.

Construction Drawn steel housing with die-formed steel yokes.

Lampholder Medium base porcelain with nickel plated copper screw shell.

Aiming 90° vertical aiming capability and 358° rotation

• Two locking screws provided.

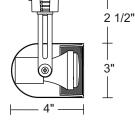
Adapter Copper alloy contacts provide precise spring action - no arcing and will not take a set • True, positive electrical ground • On/off switch included • Patented embossed polarity arrows on bottom of adapter • Spring-loaded positive latch with embossed polarity arrows secures trac light to trac "Pull-up" contact to up position for two-circuit application.

Labels UL listed, CSA certified.

Product specifications subject to change without notice.

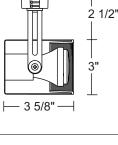
#### Line Voltage PAR16

| Catalog Number | Finish  | Baffle | Lamp         |
|----------------|---|--------|--------------|
| T420B-WH       | White   | Black  | 45-60W PAR16 |
| T420B-BL       | Black w/ both Black and Red Adjusting Buttons | Black  | 45-60W PAR16 |
| T420B-SC       | Satin Chrome w/ Black Adjusting Buttons       | Black  | 45-60W PAR16 |
| T420W-WH       | White   | White  | 45-60W PAR16 |



#### Line Voltage PAR16

| Catalog Number | Finish  | Baffle | Lamp         |
|----------------|---|--------|--------------|
| T421B-WH       | White   | Black  | 45-60W PAR16 |
| T421B-BL       | Black w/ both Black and Red Adjusting Buttons | Black  | 45-60W PAR16 |
| T421B-SC       | Satin Chrome w/ Black Adjusting Buttons       | Black  | 45-60W PAR16 |
| T421W-WH       | White   | White  | 45-60W PAR16 |

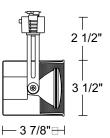


#### Line Voltage PAR20

| Catalog Number | Finish  | Baffle | Lamp         |  |
|----------------|---|--------|--------------|--|
| T423B-WH       | White   | Black  | 35-50W PAR20 |  |
| T423B-BL       | Black w/ both Black and Red Adjusting Buttons | Black  | 35-50W PAR20 |  |
| T423B-SC       | Satin Chrome w/ Black Adjusting Buttons       | Black  | 35-50W PAR20 |  |
| T423W-WH       | White   | White  | 35-50W PAR20 |  |

| ACCESSORIES                                 |                   |         |                        |          |                         |  |
|---|-------------------|---------|------------------------|----------|-------------------------|--|
| Cat. No.                                    | Description       | Cat. No | . Description          | Cat. No. | Description             |  |
| T71BL                                       | Black Barn Doors† | T560BL  | Black Accessory Holder | T561-6   | Color Filters           |  |
| T569BL                                      | Cube Cell Louver  | T5677   | Prismatic Spread Lens  | T5678    | Linear Spread Lens      |  |
| T5621                                       | Uniformity Lens   | T5622   | UV Filter              | T5618    | Color Correction Filter |  |
| See specification sheet D1.2.2 for details. |                   |         |                        |          |                         |  |

† Barn Doors accept Color Filters, Lenses and Louvers.







## **TRAC-MASTER®** Avant Garde **MINI-PAR SERIES**

D1.3.4

#### D1.3.4

# **TRAC-MASTER®**

Avant Garde

## **MINI-PAR SERIES**

T420, T421, T423, T425 and T427

#### **PRODUCT DESCRIPTION**

Designed especially for halogen PAR lamps. The Mini-PAR's compact shape and slotted yoke make it ideal for today's high styled applications.

Construction Drawn steel housing with die-formed steel yokes.

Lampholder Medium base porcelain with nickel plated copper screw shell.

Aiming 90° vertical aiming capability and 358° rotation

• Two locking screws provided.

Adapter Copper alloy contacts provide precise spring action - no arcing and will not take a set • True, positive electrical ground • On/off switch included • Patented embossed polarity arrows on bottom of adapter • Spring-loaded positive latch with embossed polarity arrows secures trac light to trac

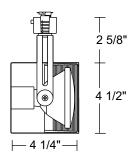
• "Pull-up" contact to up position for two-circuit application.

Labels UL listed, CSA certified.

Product specifications subject to change without notice.

#### Line Voltage PAR30

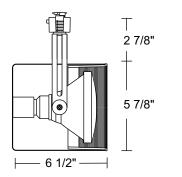
| Catalog I        | Number         | Finis   | h                                       |                        | Baffle       | Lamp                    |
|------------------|----------------|---|---|------------------------|--------------|-------------------------|
| T425B-W          | н              | White   |   |                        | Black        | 50-75W PAR30            |
| T425B-BL         |                | Black w/ both Black and Red Adjusting Buttons |   | Black                  | 50-75W PAR30 |                         |
| T425B-SC         |                | Satin C                                       | Satin Chrome w/ Black Adjusting Buttons |                        | Black        | 50-75W PAR30            |
| T425W-V          | VH             | White   |   |                        | White        | 50-75W PAR30            |
| ACCESSO          | RIES           |   |   |                        |              |                         |
| Cat. No.         | Descripti      | on  | Cat. No.                                | Description            | Cat. No.     | Description             |
| T72BL            | Black Barn Do  | ors†  | T570BL                                  | Black Accessory Holder | T571-6       | Color Filters           |
| T579BL           | Cube Cell Louv | er  | T5777                                   | Prismatic Spread Lens  | T5778        | Linear Spread Lens      |
| T5721            | Uniformity Len | s   | T5722                                   | UV Filter              | T5718        | Color Correction Filter |
| See specificatio | n sheet D1.2.2 | for detai                                     | s.                                      |                        |              |                         |



#### Line Voltage PAR38

| Catalog N         | lumber                  | Finish                 |                          | Baffle   | Lamp                   |
|-------------------|-------------------------|------------------------|--------------------------|----------|------------------------|
| T427B-WI          | -                       | White                  |                          | Black    | 45-250W PAR38          |
| T427B-BL          |                         | Black w/ both Black an | nd Red Adjusting Buttons | Black    | 45-250W PAR38          |
| T427W-W           | /Н                      | White                  |                          | White    | 45-250W PAR38          |
| ACCESSO           |                         |                        |                          |          |                        |
| Cat. No.          | Descriptio              | on Cat. No.            | Description              | Cat. No. | Description            |
| T73BL             | Black Barn Doo          | rs† <b>T73WH</b>       | White Barn Doors†        | T580BL   | Black Accessory Holder |
| T581-6            | Color Filters           | T589BL                 | Cube Cell Louver         |          |                        |
| See specification | n sheet <b>D1.2.2</b> f | or details             |                          |          |                        |

† Barn Doors accept Color Filters and Louvers.





1300 S. Wolf Road • Des Plaines, IL 60018 • Phone (847) 827-9880 • Fax (847) 827-2925 220 Chrysler Drive • Brampton, Ontario • Canada L6S 6B6 • Phone (905) 792-7335 • Fax (905) 792-0064 Visit us at www.junolightinggroup.com