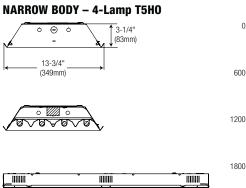


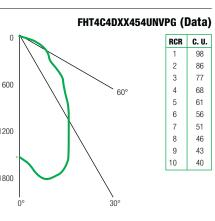


T-Bay



48" (1219mm)

Fluorescent High/Low Bay for Restricted Budgets





T-Bay is a low-budget fluorescent high bay dedicated to contractors. T-Bay installation is easy thanks to the QuickHang flexible chain accessory making lighting retrofit from a metal halide high bay easier than ever while decreasing energy costs up to 50%.

Features

- Materials: Low profile, full-body housing constructed of die-formed 22-gauge cold rolled steel
- Finish: Exterior chassis & cavity post painted in a white baked polyester powder coat finish, eliminating exposed edges for safe handling and rust protection
- Access Plate: Top access plate located at each end for easy installation and maintenance
- Mounting System: QuickHang mounting plate perfect for HID retrofit
- Reflector: Contoured Miro IV reflector with 95% reflectivity
- Electrical: Thermally protected class "P" ballast C.B.M. approved, non PCB. If K.O. is within 3" of ballast, use wire suitable for at least 90°C

Options

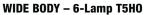
Ballast: Specify voltage (120, 277, UNV, 347) and add suffix, e.g. UNVPG.

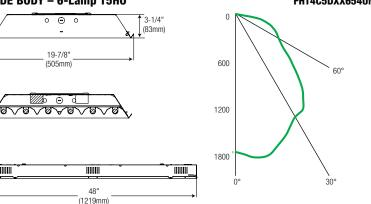
- PG: Elect. P.R.S., T5/T5H0, 1 or 2 LPB, THD <10%
- PU: Elect. P.R.S., T5/T5H0, 3 LPB, THD <10%
- **PV:** Elect. P.R.S., T5/T5H0, 4 LPB, THD <10%
- HA: Elect. I.S., T8, 1 or 2 LPB, HBF, THD <10%
- HB: Elect. I.S., T8, 3 LPB, HBF, THD <10%
- HC: Elect. I.S., T8, 4 LPB, HBF, THD <10%
- H4: Elect. I.S., T8, 4 LPB, THD <10%
- P6: Elect. P.S., T5/T5HO, One 4 LPB for outside lamps and one 2 LPB for inside lamps, THD <10%
- P7: Elect. P.S., T5/T5HO, One 3 LPB for lamps 1, 3 and 5 and one 3 LPB for lamps 2, 4 and 6,THD <10%
- H5: Elect. I.S., T8, One 4 LPB for lamps 1, 2, 5, 6 and one 2 LPB for lamps 3, 4, <10% THD

H6: Elect. I.S., T8, Two 3 LPB, <10% THD LPB: Number of lamps per ballast.

Lamps: not included except upon request. For T5HO

lamps (8/41K) installed, CFI choice of brand. Suffix: 6.







Wireguard. Order cat. no. FHTWG4 (narrow body) or FHTWG5 (wide body).

Prismatic wrap lens. Order cat. no. FHTLN4 (narrow body) or FHTLN5 (wide body).

Wireguard with acrylic prismatic lens. Order cat. no. FHTWG4-VA (narrow body) or FHTWG5-VA (wide body).

Cord/Plug:

Replace XX by X3: No shielding, 3' cord, twist lock plug (single switching)

Replace XX by X6: No shielding, 6' cord, twist lock plug (single switching for 4 lamps or less; double switching for 6 lamps)

Replace XX by X7: No shielding, 6' cord, no plug (double switching)

For additional shielding and mounting options, consult specification sheet.

FHT4C5DXX654UNVPG (Data)

RCR C.U.

2 81

3 71

4 64

5 56

7 45

8 41

9 37

10 33

92

50 6

number

Options

| Reference Data | Application Data* | | | | |
|---|--------------------------|-------|--|--|--|
| Efficiency 92.7% | Luminaire Spacing | FC | | | |
| Spacing Ratio (along) 1.3 | 100' x 12' x 28' Space | | | | |
| Spacing Ratio (across) 1.2 | 20' on centre | 16/12 | | | |
| Electronic Ballast | 100' x 12' x 28' Space | | | | |
| Input Watts (120V) 232.0W Ballast Factor | 15' on centre | 24/31 | | | |
| ບລາເລຣເ 1 ລບເບາ | | | | | |

| Ordering Guide | | | | | | | | |
|---|-----------------------------|---|--------------------------------|--|--|--|--|--|
| Lamp Qty/Type | Lamp/Lumina Nominal Leng | | | Catalogue Number | | | | |
| 2-T8 3-T8 4-T8 6-T8 | 48" 48" 48" 48" | 14" 14" 14" 20" | I | FHT4C4DXX232120 FHT4C4DXX332120 FHT4C4DXX432120 FHT4C5DXX632120 | | | | |
| FHT4C4 Basic Catalog T-Bay Narrow 4-lamp | | UNV Voltage: UNV: 120-277V 347: 347V | PVHI Ballast: See p. 138 | Options: See p. 138 and Add appropriate suffix to catalogue | | | | |

Voltage

Ballast

| Reference Data | Application Data* | | | Ordering | | |
|---|--------------------------|-------|---------|----------|----------------|----|
| Efficiency 84.0% | Luminaire Spacing | FC | W/Sq Ft | Lamp | Lamp/Luminai | re |
| Spacing Ratio (along) 1.2 Spacing Ratio (across) 1.1 | 100' x 12' x 28' Space | | | Qty/Type | Nominal Length | |
| Spacing Ralio (across) 1.1 | 20' on centre | 21/15 | 1.31 | 2-T5H0 | 48" | |
| Electronic Ballast | 100' x 12' x 28' Space | | | 3-T5H0 | 48" | |
| Input Watts (120V) 314.5W | 15' on centre | 28/21 | 1.83 | 4-T5H0 | 48" | |
| Ballast Factor 1.0 | | 20/21 | 1.03 | 6-T5H0 | 48" | |
| | | | | EHT/C5 | DXX654 | |

W/Sq Ft

1.00

1.39



Quick Hang Mounting Plate including chain set. Order cat. no. **FHTMTG**.



Basic Catalogue Number

Set of two mounting chains of 24" with sturdy "V" hooks allows gripping luminaire at 4 knockout points for level suspension. One set required per luminaire. Order cat. no. **EE9HC**.



Stem and canopy set for luminaire suspension at 12" (**STKF12**), 18" (**STKF18**), 24" (**STKF24**), 36" (**STKF36**) or 48" (**STKF48**)