PHILIPS LIGHTOLIER



Downlighting

LyteCaster

3" Accent square adjustable 800 Lumens



| Project: | | |
|-----------|------|--|
| Location: | | |
| Cat.No: | | |
| Type: | | |
| Lamps: | Qty: | |
| Notes: | | |

Philips Lightolier LyteCaster LED Accent adjustable features a 3.5" luminaire height that conserves plenum space without compromising the 35° adjustable tilt. The modular and interchangeable light engine allows for an easy future upgrade. The accent adjustable is damp location listed and comes in 2 standard finish options.

Example: L308830NF

Example: L3SAD

Complete product = Frame-in kit + Light engine + Trim Order each separately

Ordering guide: Frame-In kit Example: L3AE1 Series Frame type Dimming Input voltage L3 L3 LyteCaster 3" A AirSeal IC, New Construction, Screw E ELV/Triac dimming 1 120V AN AirSeal IC, New Construction, Nail Accent N New Construction Non-IC **Z10** 0-10V U Universal (120-277V)

Ordering guide: Light engine

Series Lumens CRI сст Beam Option L3 80 L3 LyteCaster 3" **08** 800 **8** 80 27 2700K Spot, 16° s Accent **30** 3000K NF Narrow flood, 20° 35 3500K F Flood, 27° 27 2700K Spot, 16° **9** 90 CW CrispWhite¹ S 30 3000K1 NF Narrow flood, 20° F Flood, 27°

Ordering guide: Square trim

Series Shape Luminaire type Finish Flange L3 S Α D S Square A Adjustable L3 LyteCaster 3" D Diffuse cone blank White Accent A Aluminum



1. 3000K and CrispWhite must be ordered together

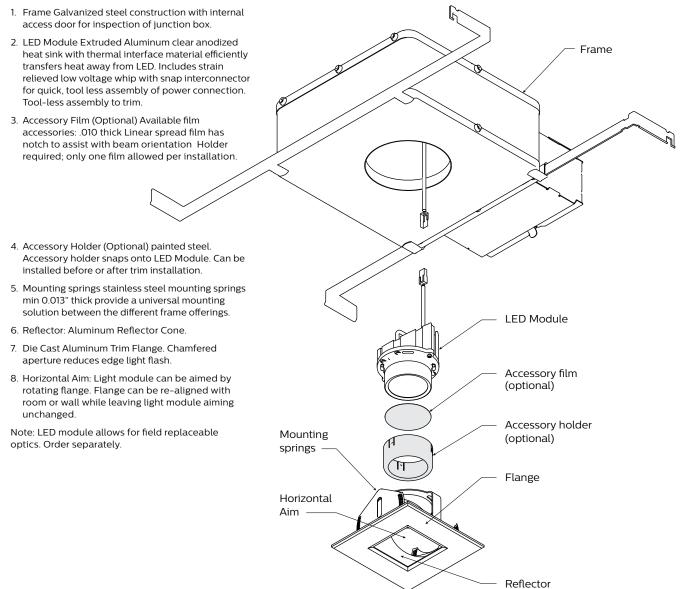
General purpose accent adjustable, 800 lumens

Ordering guide: Accessories

| Series | Туре | Beam | Finish |
|-------------------------------|---|-------------------------------------|--------------------|
| L3 LyteCaster 3.75" Accent | AH Accessory holder | | W White B Black |
| | LS Linear lens spread film ² SD 5° soft diffusion film ² | | |
| | RP Replacement Optic | S Spot NFNarrow flood F Flood | |

2. Accessory holder required.

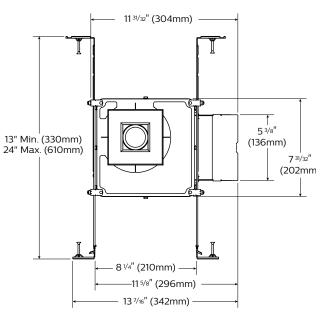
Assembled configuration:

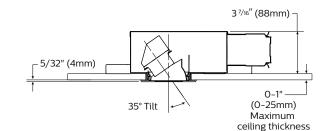


General purpose accent adjustable, 800 lumens

L3AE1 & L3ANE1 new construction in IC AirSeal frame-in kits

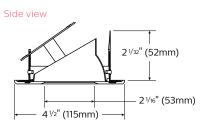
Bottom vie





Square trim

Side view



Light engine



Features

- Housing: #23 ga. (.026") thick Galvanized steel. cULus listed for direct contact with thermal insulation (IC rated). AirSeal housing minimizes air leakage to less than 2 CFM at 1.57PSF (or 75PA), which complies with Title 24, the International Energy Conversation Code, and Washington State Energy Code (Section 502.4). This helps to reduce heat loss and condensation in ceiling. Internal access door for inspection of junction box.
- Lower frame and top cover: #23 ga. (026") thick Galvanized steel. Accommodates ceilings up to 1" (25.4 mm) thick. Bottom cover provided with a .5" (6.2mm) lip and 4 embossed indicator lines to simplify alignment during installation. Housing can be locked into position on the mounting bars with locking screws.
- 3. Junction box: 2 ½" (64mm) x 5 3/8" (137mm) x 2" (51mm) #21 ga. (.032") thick galvanized steel, cULus listed 90 degrees C rated supply conductors. Rated for branch circuit wiring supplying connected luminaires (daisy chaining).
- 4. Mounting bars: #16 ga. (.059") thick galvanized steel. Bars pivot for easy attachment and wire in from below the ceiling line. Bars can extend to accommodate 16" (406mm) to 24" (610mm) O.C. joist spacing. Bars can accommodate 12" (305mm) O.C. joist spacing after slight field modification (see instruction sheet). Features integral self-tapping screw phillips/square drive for attachment to wood or metal construction. Also available with integral nails (N). Attaches to T-bar ceilings without accessories. Bars installed on shortest dimension of frame can be easily rotated 90° from original position
- Electronic dimming driver: Class 2 electronic LED Driver, with less than 1 second start up, RoHS compliant, suitable for damp locations. 120v 50/06Hz >.9 power factor. Sound rating Class "A" (<24dB). Complies with FCC,CFR title 47 part 15 Class B for EMI/ RFI. Dimmable with standard electronic low voltage (ELV) & Triac dimmers. Dims to less than or equal to 10% of relative high output. 5 year limited warranty.
- 6. Ceiling cutout: 3 ¾" diameter.

Options and Accessories

For fire rated box accessory, use Fireline:

| 16FR2X10 | 16" on center 2x10 construction |
|----------|---------------------------------|
| 16FR2X6 | 16" on center 2x6 construction |

See Fireline spec sheets for more information.

Electrical

Input voltage 120v, Input freq.: 50/60 hZ, Input current .25 amps, Input Power 12W, Power factor >.9

Warranty

5 year limited warranty. (visit philips.com/warranties for details)

Labels

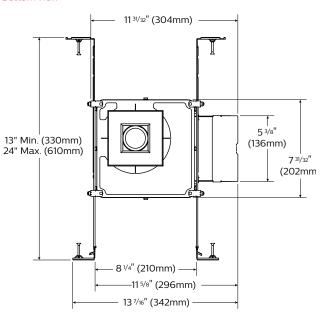
cULus type IC listed suitable for damp location. AirSeal.

This product complies with the requirements of the California Energy Commission regulated under Title 24, and has been listed in the Title 20 database.

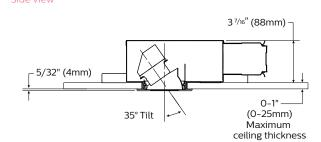
General purpose accent adjustable, 800 lumens

L3NZ10V New construction non IC 0-10V frame-in kit

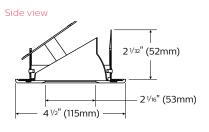
Bottom view



Side view



Square trim



Light engine



Features

- Non-IC housing: #23 ga. (.026") thick Galvanized steel. cULus listed for damp locations. AirSeal housing minimizes air leakage to less than 2CFM at 1.57 PSF (or 75PA), complies with Title 24, International Energy Conversation Code, and Washington State Energy Code (section 502.4) Frame provided with internal access door for inspection of junction box.
- Lower frame and top
 cover: #23 ga. (026 ")
 thick Galvanized steel.
 Accommodates ceilings up
 to 1" (25.4 mm) thick. Bottom
 cover provided with a .5"
 (6.2mm) lip and 4 embossed
 indicator lines to simplify
 alignment during installation.
 Housing can be locked into
 position on the mounting bars
 with locking screws.
- Junction box: 2 ½" (64mm) x 5 3/8" (137mm) x 2" (51mm) #21 ga. (.032") thick galvanized steel, cULus listed 90 degrees C rated supply conductors. Rated for branch circuit wiring supplying connected luminaires (daisy chaining).
- 4. Mounting bars: #16 ga. (.059") thick galvanized steel. Bars pivot for easy attachment and wire in from below the ceiling line. Bars can extend to accommodate 16" (406mm) to 24" (610mm) O.C. joist spacing. Bars can accommodate 12" (305mm) O.C. joist spacing after slight field modification. (see instruction sheet) Features integral self-tapping screw phillips/square drive screws for attachment to wood or metal construction. Attaches to T-bar ceilings without accessories. Bars installed on shortest dimension of frame can be easily rotated 90° from original position.
- Electronic dimming driver: Class 2 electronic LED driver, RoHS compliant, suitable for damp location. 120/277v 50/06Hz >.9 power factor. MTP (module thermal protection) current cutback up to 10% to prevent overheating. Sound rating Class "A" (<24dB). Complies with FCC, CFR title 47 part 15 Class A for EMI/ RFI. Dimming Protocol (0–10v). Dims to less than or equal to 10% of relative high output.
- 6. Ceiling cutout: 3 ¾" diameter.

Electrical

Input voltage: 120/277, input freq.:50/60hZ. Input current .14A/.06A Input Power 16.4W, Power factor >.9

Warranty

5 year limited warranty. (visit philips.com/warranties for details)

Labels

cULus listed suitable for damp location. AirSeal. Inherently Protected. IP rated.

This product complies with the requirements of the California Energy Commission regulated under Title 24, and has been listed in the Title 20 database. For 120V only.

General purpose accent adjustable, 800 lumens

Electrical Specifications

| Frame-in kit | Input volts | Input freq. | Input current | LED drive current | Input power | LED power | THD factor | Power factor |
|--------------|-------------|-------------|---------------|-------------------|-------------|-----------|------------|--------------|
| L3AE1 | 120V | 50/60Hz | .090 A | 260 ma | 10.64 W | 8.76 W | <20% | 9. < |
| L3ANE1 | 120V | 50/60Hz | .090 A | 260 ma | 10.64 W | 8.76 W | <20% | 9. < |
| L3CE1 | 120V | 50/60Hz | .090 A | 260 ma | 10.64 W | 8.76 W | <20% | 9. < |
| 1 21/21011 | 120V | 50/60Hz | .102 A | 260 ma | 11.8 W | 9.74 W | <10% | 8. < |
| L3NZ10U | 277V | 50/60Hz | .047 A | 260 ma | 11.8 W | 8.90 W | <10% | 8. < |

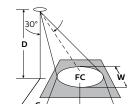
Adjustment factors

| Color temperature (CCT) |
|-------------------------|
| 2700K = 88% |
| 3000K = 96% |
| 3500K = 100% |

Finish

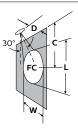
| White Baffle (BW) = 100% |
|--------------------------|
| White Cone (DW) = 100% |
| Diffuse (DD) = 100% |
| Chrome (DC) = 102% |
| |

| Color Rendering Index (CRI) |
|------------------------------|
| 80 = 100% |
| 90 = 85% |
| 90 (CW) Crisp White = 78% |

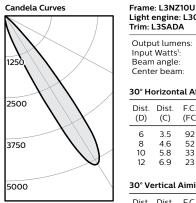


30° Horizontal Aiming

30° Vertical Aiming



Beam spread: Spot



| Light engine: Trim: L3SAD/ | | Repo | ort no ³ : 554GFR | | |
|---|------------------------|------|------------------------------|--|--|
| Output lume Input Watts ¹ : Beam angle: Center beam | 11.8 W | | y: 59.6lm/W 3500K ≥80 | | |
| 30° Horizontal Aiming | | | | | |
| Dist. Dist. (D) (C) | F.C. Bea (FC) Lengt | | eam Ith (W) | | |

| 6 | 3.5 | 92 | 2.3 | 1.9 |
|--------|---------|-------|------------|-----------|
| 8 | 4.6 | 52 | 3.0 | 2.6 |
| 10 | 5.8 | 33 | 3.8 | 3.2 |
| 12 | 6.9 | 23 | 4.5 | 3.9 |
| 30° Ve | ertical | Aimin | g | |
| Dist | | | - | |
| Dist. | Dist. | F.C. | Beam | Beam |
| (D) | (C) | (FC) | Length (L) | Width (W) |

1. Wattage: controlled to within $\pm\,10\%$

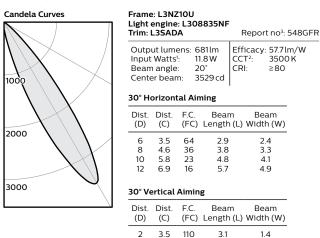
2. Correlated Color Temperature: within specs as defined in ANSI_NEMA_ANSLG C78.377-2008: Specifications for the Chromaticity of Solid State Lighting Products.

3. Tested using absolute photometry as specified in LM79: IESNA Approved Method for the Electrical and Photometric Measurements of Solid-State Lighting Products.

LyteCaster_L3S_Adjustable 09/15 page 5 of 6

General purpose accent adjustable, 800 lumens

Beam spread: Narrow flood

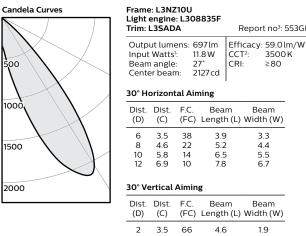


3 5.2 49

4 6.9 28

5 8.7 18

Beam spread: Flood



| Beam | Watts angle er bear orizont | : 2 n: 2 | .8W 7° 127cd ning | CC1 CRI | | 3500 K ≥80 |
|---------------------|---|----------------------|----------------------------|------------|-----------------------|---------------|
| Dist. (D) | Dist. (C) | F.C. (FC) | Beai Length | | Bea Width | |
| 6 8 10 12 | 3.5 4.6 5.8 6.9 | 38 22 14 10 | 3.9 5.2 6.5 7.8 | | 3. 4. 5. 6. | 4 5 |
| 30° Vertical Aiming | | | | | | |
| Dist. (D) | Dist. (C) | F.C. (FC) | Bear Length | | Bea Width | |
| 2 3 4 5 | 3.5 5.2 6.9 8.7 | 66 30 17 11 | 4.6 7.0 9.3 11.6 | | 1.9 2. 3. 4. | 9 8 |

4.7

6.2

7.8

2.1

2.8

3.5

Report no³: 553GFR

1. Wattage: controlled to within ± 10%

2. Correlated Color Temperature: within specs as defined in ANSI_NEMA_ANSLG C78.377-2008: Specifications for the Chromaticity of Solid State Lighting Products. 3. Tested using absolute photometry as specified in LM79: IESNA Approved Method for the Electrical and Photometric Measurements of Solid-State Lighting Products.

© 2015 Koninklijke Philips N.V. All rights reserved. Philips reserves the right to make changes in specifications and/or to discontinue any product at any time without notice or obligation and will not be liable for any consequences resulting from the use of this publication. philips.com/luminaires



Philips Lighting, North America Corporation 200 Franklin Square Drive, Somerset, NJ 08873 Tel. 855-486-2216

Philips Lighting Canada Ltd. 281 Hillmount Rd, Markham, ON, Canada L6C 2S3 Tel. 800-668-9008