

# WIREMOLD® WMFB Series Floor Boxes

# Wood Floor Boxes for New & Retrofit Residential Applications

TOP GUARD

Protection from water, dirt, and debris.

**Wiremold®** WMFB Series Residential Wood Floor Boxes from Legrand® provides an excellent and cost effective solution for power, communication, and A/V requirements in open space areas.

WMFB Series Floor Boxes provide a wide variety of service combinations to meet a broad range of residential power, communication, and A/V requirements.

WMFB Series Floor Boxes are available with a wide range of both brass and nickel covers that enhance residential applications



WMFB Series Single- & Dual-Gang Floor Boxes.

#### FEATURES & BENEFITS

- Single- and dual-gang boxes. Provides a wide variety of either single- or dual-service capabilities to deliver power and communication services to the point-of-use.
- Exclusive dual service capability in single-gang box.

  Removable divider with single-gang box allows both power and communication services in a single-gang box. Eliminates the need for separate boxes to provide dual service.
- Installs easily in either new or retrofit applications. Ensures best possible finish for better aesthetics.
- Two attachment methods. Four screw hole openings in box flange allow for quick attachment to floor from above by installing four screws through the flange and into the flooring. Integral swing brackets, adjusted from inside the box, pulls tabs snug to the underside of the floor to hold box secure. The swing brackets are an excellent solution when installing on tile or marble and screwing through the top flange is not suitable.
- TopGuard protection. An integral design which keeps out water, dirt, and debris from the power or communication compartments. Meets and exceeds the new UL scrub water exclusion requirements.
- Datacom connectivity options. Accepts industry standard and proprietary devices from a wide range of manufacturers to provide a seamless and aesthetically pleasing interface for voice, data, audio, and video applications at the point of use. A wide selection of data and bezel options are available for use with Ortronics® TracJack™ and Series II devices.
- Boxes and covers have been listed by Underwriters Laboratories Inc. to their standards UL514A, 514C, and 514D, and to Canadian standard C22.2.



Brass & Nickel Covers for WMFB Series Boxes.



Single-Gang WMFB Series Floor Box with removable Divider.



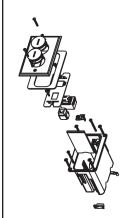
Single-Gang WMFB Box with Single Receptacle and one Communication Port.

## WMFB Series Wood Floor Box Ordering Information

#### Catalog No./Item

### **Description/Specifications**

#### WMFB1SRKS1B



## Single-Gang Floor Box Assembly

- Includes single-gang box, divider, one 15A receptacle, one opening for communication device, and brass cover with two screw plugs.

#### **Box Dimensions:**

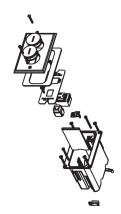
2 1/8" W x 3 3/4" L x 3 7/8" D [54mm W x 95mm L x 98mm D]

#### **Device Plate:**

3 1/8" W x 4 15/16" L [79mm W x 125mm L]

NOTE: For hole cut dimensions, see installation instructions sheet.

#### WMFB1SRKS1N



## Single-Gang Floor Box Assembly

- Includes single-gang box, divider, one 15A receptacle, one opening for communication device, and nickel cover with two screw plugs.

#### **Box Dimensions:**

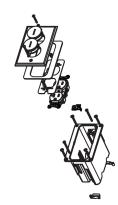
2 1/8" W x 3 3/4" L x 3 7/8" D [54mm W x 95mm L x 98mm D]

#### **Device Plate:**

3 1/8" W x 4 15/16" L [79mm W x 125mm L]

NOTE: For hole cut dimensions, see installation instructions sheet.

## WMFB1SRKS1N



## Single-Gang Floor Box Assembly

- Includes single-gang box, one 15A, 125V tamper-resistant duplex receptacle, and brass cover with two screw plugs.

#### **Box Dimensions:**

2 1/8" W x 3 3/4" L x 3 7/8" D [54mm W x 95mm L x 98mm D]

## **Device Plate:**

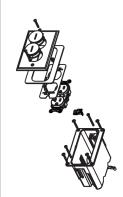
3 1/8" W x 4 15/16" L [79mm W x 125mm L]

NOTE: For hole cut dimensions, see installation instructions sheet.

#### Catalog No./Item

# **Description/Specifications**

#### **LEGFB1DRN**



## Single-Gang Floor Box Assembly

- Includes single-gang box, one 15A, 125V tamper-resistant duplex receptacle, and nickel cover with two screw plugs.

#### **Box Dimensions:**

2 1/8" W x 3 3/4" L x 3 7/8" D [54mm W x 95mm L x 98mm D]

#### **Device Plate:**

3 1/8" W x 4 15/16" L [79mm W x 125mm L]

NOTE: For hole cut dimensions, see installation instructions sheet.

#### **LEGFB1DRB**



#### Single-Gang Floor Box Assembly

- Includes single-gang box, one 15A, 125V tamper-resistant single receptacle, and brass cover with one screw plug.

#### **Box Dimensions:**

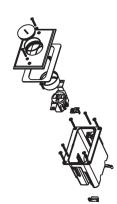
2 1/8" W x 3 3/4" L x 3 7/8" D [54mm W x 95mm L x 98mm D]

#### **Device Plate:**

3 1/8" W x 4 15/16" L [79mm W x 125mm L]

NOTE: For hole cut dimensions, see installation instructions sheet.

#### WMFB1SRN



## Single-Gang Floor Box Assembly

- Includes single-gang box, one 15A, 125V tamper-resistant single receptacle, and nickel cover with one screw plug.

## **Box Dimensions:**

2 1/8" W x 3 3/4" L x 3 7/8" D [54mm W x 95mm L x 98mm D]

## **Device Plate:**

3 1/8" W x 4 15/16" L [79mm W x 125mm L]


NOTE: For hole cut dimensions, see installation instructions sheet.

## WMFB Series Wood Floor Box Ordering Information

#### Catalog No./Item

#### **Description/Specifications**

#### WMFB2DR2B



## **Dual-Gang Floor BoxAssembly**

 Includes dual-gang box, two
 15A, 125V tamper-resistant duplex receptacles, and brass cover with four screw plugs.

#### **Box Dimensions:**

3 1/4" W x 3 3/4" L x 3 7/8" D [83mm W x 95mm L x 98mm D

#### **Device Plate:**

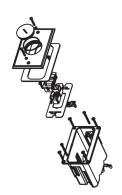
4 7/8" W x 5 1/16" L [124mm W x 129mm L]

NOTE: For hole cut dimensions, see installation instructions sheet.

## Catalog No./Item

#### \_\_\_\_

#### WMFB1KS2N



## Single-Gang Floor Box Assembly

**Description/Specifications** 

 Includes single-gang box, device plate with two openings for communication devices, and nickel cover with one screw plugs.

#### **Box Dimensions:**


2 1/8" W x 3 3/4" L x 3 7/8" D [54mm W x 95mm L x 98mm D]

#### **Device Plate:**

3 1/8" W x 4 15/16" L [79mm W x 125mm L]

NOTE: For hole cut dimensions, see installation instructions sheet.

#### WMFB2DR2N



## **Dual-Gang Floor Box Assembly**

 Includes dual-gang box, two
 15A, 125V tamper-resistant duplex receptacles, and nickel cover with four screw plugs.

#### **Box Dimensions:**


3 1/4" W x 3 3/4" L x 3 7/8" D [83mm W x 95mm L x 98mm D

#### **Device Plate:**

4 7/8" W x 5 1/16" L [124mm W x 129mm L]

NOTE: For hole cut dimensions, see installation instructions sheet.

#### WMFB1KS4B



#### **Single-Gang Floor Box Assembly**

 Includes single-gang box, 106 adapter with four openings for communication devices, and brass cover with two screw plugs.

#### **Box Dimensions:**

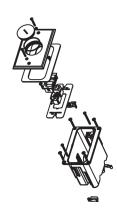
2 1/8" W x 3 3/4" L x 3 7/8" D [54mm W x 95mm L x 98mm D]

#### **Device Plate:**

3 1/8" W x 4 15/16" L [79mm W x 125mm L]

NOTE: For hole cut dimensions, see installation instructions sheet.

## WMFB1KS2B



## **Single-Gang Floor Box Assembly**

 Includes single-gang box, device plate with two openings for communication devices, and brass cover with one screw plug.

#### **Box Dimensions:**

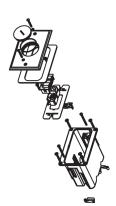
2 1/8" W x 3 3/4" L x 3 7/8" D [54mm W x 95mm L x 98mm D]

## **Device Plate:**

3 1/8" W x 4 15/16" L [79mm W x 125mm L]

NOTE: For hole cut dimensions, see installation instructions sheet.

## WMFB1KS4N



## **Single-Gang Floor Box Assembly**

- Includes single-gang box, 106 adapter with four openings for communication devices, and nickel cover with two screw plugs.

## **Box Dimensions:**

2 1/8" W x 3 3/4" L x 3 7/8" D [54mm W x 95mm L x 98mm D]

## **Device Plate:**

3 1/8" W x 4 15/16" L [79mm W x 125mm L]

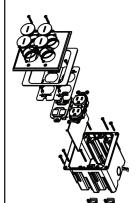
NOTE: For hole cut dimensions, see installation instructions sheet.

## WMFB Series Wood Floor Box Ordering Information

#### Catalog No./Item

#### **Description/Specifications**

#### WMFB2DRKS4B



## **Dual-Gang Floor BoxAssembly**

 Includes dual-gang box, one
 15A, 125V tamper-resistant duplex receptacle, 106 adapter with four openings for communication devices, and brass cover with four screw plugs.

## **Box Dimensions:**

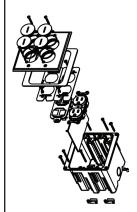
3 1/4" W x 3 3/4" L x 3 7/8" D [83mm W x 95mm L x 98mm D

#### **Device Plate:**

4 7/8" W x 5 1/16" L [124mm W x 129mm L]

NOTE: For hole cut dimensions, see installation instructions sheet.

## WMFB2DRKS4N



## **Dual-Gang Floor Box Assembly**

 Includes dual-gang box, one
 15A, 125V tamper-resistant duplex receptacle, 106 adapter with four openings for communication devices, and nickel cover with four screw plugs.

#### **Box Dimensions:**

3 1/4" W x 3 3/4" L x 3 7/8" D [83mm W x 95mm L x 98mm D

#### **Device Plate:**

4 7/8" W x 5 1/16" L [124mm W x 129mm L]

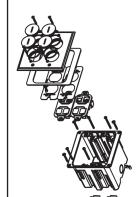
NOTE: For hole cut dimensions, see installation instructions sheet.

## Catalog No./Item





#### WMFB2KS8B



Includes dual-gang box, two 106 adapters with eight openings for communication devices, and brass cover with four screw plugs.

#### **Box Dimensions:**


3 1/4" W x 3 3/4" L x 3 7/8" D [83mm W x 95mm L x 98mm D

#### **Device Plate:**

4 7/8" W x 5 1/16" L [124mm W x 129mm L]

NOTE: For hole cut dimensions, see installation instructions sheet.

#### WMFB2KS8N



#### **Dual-Gang Floor Box Assembly**

 Includes dual-gang box, two 106 adapters with eight openings for communication devices, and nickel cover with four screw plugs.

#### **Box Dimensions:**

3 1/4" W x 3 3/4" L x 3 7/8" D [83mm W x 95mm L x 98mm D

#### **Device Plate:**

4 7/8" W x 5 1/16" L [124mm W x 129mm L]

NOTE: For hole cut dimensions, see installation instructions sheet.



Integral swing tabs hold box securely to the floor from below.



Single-gang box with single receptacle option.



Dual-gang box with combination power and communication option.

NOTE: All brand and product names referenced in this document are registered trademarks or trademarks of their respective holders.



NOTE: The paper used to print this document is an environmentally responsible paper with 10% post consumer waste, with FSC and SFI Chain of Custody certifications, Lacey Act complaint. 100% of the electricity used to manufacture Flo sheets is generated with Green-e certified renewable energy.



## **Electrical Wiring Systems**

60 Woodlawn Street West Hartford, CT 06110 Phone: 1.877.BY.LEGRAND (295-3472) www.legrand.us

570 Applewood Crescent Vaughan, Ontario L4K 4B4 Phone:905.738.9195 www.legrand.ca

