Superstrut®

Finishes and Materials

Finishes on Steel

Bare (Suffix BC)

Pregalvanized (Suffix PGC)

A zinc coating is applied to the steel coil at the mill prior to fabrication. Once the material is worked by roll-forming, cutting, or punching, minimal protection is provided for raw edges. This weakness is typical with precoated material and affects the channel section around holes, extreme ends, and the edges of the U-shape lips. Superstrut® pregalvanized material is in conformance with ASTMA-525/G-90 specification standards, representing 0.90 oz. of zinc per square foot of steel. This finish is often referred to as "mill galvanized."

Electrogalvanized (Suffix EGC)

Often referred to as "zinc plated" or "electroplated zinc," the steel and 0.5 mils of zinc are bonded by an electrolysis process. Electrogalvanizing is most commonly applied to small fittings, hardware, and threaded products.

GoldGalv® (No Suffix)

Gold coloured zinc dichromate is applied over the zinc, producing a chemically bonded non porous barrier for protection from moisture and air. This extends the protective life of the zinc, and provides an excellent base for paint, if desired. The GoldGalv® hardware finish also provides a low electrical resistance when grounding of the system is required. Superstrut® channel and fittings are plated after fabrication, so there are no unprotected edges from cutting or punching. Where field cutting is necessary or scratches occur due to construction handling, you still have the sacrificial protection of the plated zinc to minimize the corrosion of raw edges and prevent spreading.

Hot-Dipped Galvanized (Suffix HDGC)

The material is zinc coated after fabrication providing total product protection on all surfaces. The fabricated channel or fitting is suspended and then dipped into tanks of hot zinc for a prolonged period, creating a coherent bond. The result is superior corrosion resistance as compared to pregalvanized material. Hot-dipped galvanizing is not recommended for threaded products, considering the zinc coating thickness will often disrupt the threads. Superstrut® hot-dipped galvanized is in conformance with ASTM Specifications A-123 (formerly A-386) and A-153. Superstrut channels maintain a minimum 1.5 oz. of zinc per square foot of steel or 2.5 mils (ASTM A-123, Thickness Grade 65). This finish is also referred to as "Hot-dipped galvanized after fabrication".

Epoxy Powder Coated — Green, Grey or White (Suffix GR, GY or WH)

Epoxy powder resins are applied electrostatically to the steel after fabrication. Once the material is completely covered with the powder-form epoxy, it proceeds through a 400°F (204°C) baking process for ten minutes, creating a chemical bond. This results in a minimum of 1.5 mil thickness of epoxy coating providing excellent resistance to chipping or peeling.

Special Materials

Aluminum (Suffix ALC)

Superstrut® channel is available in aluminum. Fittings in HDG finish or fiberglass material are suggested for fastening products.

Stainless Steel (Suffix SS)

Superstrut® channel is supplied in Type 316 (T316L) stainless steel. All fittings and accessories are in 316SS (SS6). Contact your Regional Sales Office for availability.

Thomas & Betts reserves the right to change material and finish specifications without notice, to improve its products.

Bare (suffix BC) is available upon request.





Fittings and Brackets



Material

Superstrut® fittings and brackets are manufactured from hot rolled carbon steel.

Dimensions

The following standard dimensions apply to all fittings except as indicated on the individual drawings.

13/16 in. from end of fittings **Hole spacing**

Hole spacing 1-7/8 in. centers 9/16 in. diameter **Hole size** Material 1-5/8 in. wide Material 1/4 in. thick

Application Instructions

Parts drawings illustrate a typical use for the fitting, and in many cases other uses for the part are appropriate.

Design Data

Load ratings vary depending fittings and brackets are used with 12, *14 or 16 gauge channel. Ratings are shown for each channel material. (See page A57 for Engineering Data and Specifications).



Nuts and Bolts Required

Unless otherwise noted, nuts and bolts for use with fittings and brackets should be ordered separately.

The standard bolt for the 9/16 in. hole is a 1/2 in. hex head cap screw 1 in. long. The 1 in. length may be used with all Series channel.

Design Load

For more information on design load, see page A57 Engineering Data and Specifications.

Finishes and Special Materials

Standard finishes are Hot Dipped Galvanized (HDGC) and GoldGalv® (no suffix). Fittings are also available in Electrogalvanized (EG) and Stainless Steel 316 (SS6C). Contact your Regional Sales Office for availability and minimum quantities.

Aluminum channel

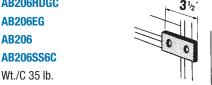
For Aluminum channel, we suggest fittings in HDG (C) or SS6 (C).

Fittings and Brackets

Flat Fittings

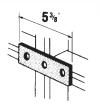
AB206

AB206HDGC AB206EG **AB206 AB206SS6C**



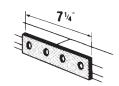
AB207

AB207HDGC **AB207EG AB207 AB207SS6C** Wt./C 52 lb.



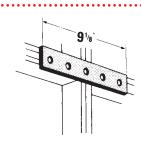
X207

X207HDG **X207EG** X207 X207SS6 Wt./C 78 lb.



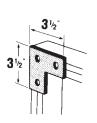
X208

X208HDG **X208EG** X208 X208SS6C Wt./C 88 lb.



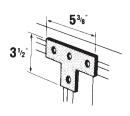
AB219

AB219HDGC **AB219EG AB219 AB219SS6C** Wt./C 53 lb.



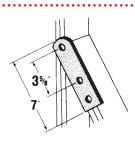
AB220

AB220HDGC AB220EG **AB220 AB220SS6C** Wt./C 78 lb.



AB240

AB240HDG AB240EG **AB240** Wt./C 69 lb.



AB241

*Finishes

- **HDGC**
- EG
- GoldGalv

Cat. No.

AB241-1/4*

AB241-3/8*

AB241-1/2*

AB241-5/8* AB241-3/4*

AB241-5/16*

SS6C

15%
* **

Wt./C lb.

18

18

17

Bolt Size

(in.)

5/16

3/8

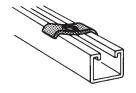
1/2

3/4

AB242

AB242HDGC AB242EG **AB242**

Wt./C 9 lb.



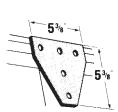
For use with either 3/8 in. or 1/2 in. hanger rod.

AB253

AB253HDGC **AB253EG AB253 AB253SS6C**



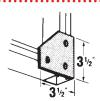
Wt./C 148 lb.



AB255

AB255HDGC AB255EG **AB255**

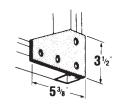
Wt./C 70 lb.



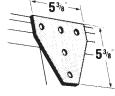
AB257

AB257HDGC AB257EG **AB257**

Wt./C 105 lb.



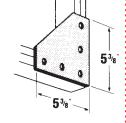
AB261HDGC **AB261EG AB261**



AB263

AB263HDGC **AB263EG AB263 AB263SS6**

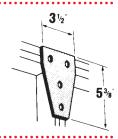
Wt./C 150 lb.



AB265

AB265HDGC **AB265EG AB265**

Wt./C 105 lb.



Standard

Hole Spacing Hole Spacing Hole Size Material Material

13/16 in. From End 1-7/8 in. Centers 9/16 in. Diam. 1-5/8 in. Width 1/4 in. Thick

Materials

HDG(C) EG(C) (No suffix) SS6(C)

Hot-Dipped Galvanized Electrogalvanized GoldGalv® Stainless Steel 316