
# Hospital grade straight blade receptacles



# Performance, longevity, reliability

In today's healthcare environment the power to save lives begins with the electrical system. Downtime is not an option and the right receptacle can make the difference in critical situations

# Premium hospital grade AH8200, AH8300 series features & benefits



#### Additional features & benefits

- Available in 15A & 20A duplex & single configurations, including lighted, tamper resistant and ArrowLink modular styles
- Glass-filled nylon base provides superior strength and heat resistance
- Convenient built-in #10 and #12 AWG wire strippers

- High impact- and chemical-resistant nylon face holds structural integrity
- Tri-head combination brass terminal screws are backed out and ready to wire

# Hospital grade receptacles

Rating V/AC

125

125

15

20



# Hospital grade straight blade receptacles

# **Product description**

2-pole, 3-wire grounding 15A, 125V/AC; 20A, 125V/AC NEMA 5-15R, 5-20R





5-15R 5-20R

Catalog no.

☐ TR8200

☐ TR8300



TR8355







TR8200\_M

Hospital grade combination USB charger







		Rating				
<u>A</u>	V/AC	Amps	V/DC	Description	Color suffix	Catalog no.
15	125	3.1	5	USB charger with hospital grade tamper resistant duplex receptacle	GY, LA, RD, V, W	□ TR8255
20	125	3.1	5	USB charger with hospital grade tamper resistant duplex receptacle	GY, LA, RD, V, W	□ TR8355

# Tamper resistant hospital grade receptacles







Color suffix

GY, RD, V, W

B, GY, RD, V, W



Hospital	grade	receptacles

NEMA

5-15R

5-20R







Rating								<i>-</i>	
A	V/AC	NEMA	Description	Color suffix	Catalog no.	<b>&gt;</b>	•	_	RoHS
15	125	5-15R	Duplex receptacle, back & side wire	B, GY, RD, V, W	□ 8200	•	•	•	•
20	125	5-20R	Duplex receptacle, back & side wire	B, GY, LA, RD, V, W	□ 8300	•	•	•	•

# Panel-mount special use hospital grade single receptacles

Duplex receptacle, back & side wire

Duplex receptacle, back & side wire







R	ating					
Α	V/AC	NEMA	Description	Color suffix	Catalog no.	A ROHS
15	125	5-15R	Strap center to center spacing = 1.9375" (49.2mm), back & side wire	V	□ 8210MV	• •
20	125	5-20R	Strap center to center spacing = 1.9375" (49.2mm), back & side wire	RD, V	□ 8310M	• •

## Accessories for hospital grade NEMA 5-15 & 5-20 receptacles

Description	Color suffix	Catalog no.	₩ (And S)
2-Gang, standard size duplex receptacle pre-marked wallplate "emergency"	Stainless Steel	☐ EM93102	• •
1-Gang, standard-size duplex receptacle wallplate, CuVerro®	CU, CUR	□ 93101	• •
1-Gang, mid-size duplex receptacle wallplate, "GFCI protected"	V, W	□ PJ8GF	•
2-Gang, standard size decorator wallplate, CuVerro®	CU, CUR	□ 93402	• •
2-Gang, mid-size duplex receptacle pre-marked wallplate, "emergency"	RD	□ PJ82EMRD	•



93101CUR








93402CU

PJ82EMRD

### Color ordering information:

Tamper resistant

For ordering devices, include Catalog no. followed by the Color suffix: B (Brown), GY (Gray), LA (Light Almond), RD (Red), V (Ivory), W (White), CU (White Bronze) CuVerro® ONLY, CUR (Rose) CuVerro® ONLY



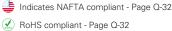
Specification information: Tamper resistant HG receptacles: A-28, Panel mount HG receptacles: A-28, HG receptacles: A-28, HG USB receptacles: A-34, ArrowLink HG receptacles: A-36, CuVerro® wallplates: K-22

Compliances, specifications and availability are subject to change without notice.















# Hospital grade receptacles specification & performance data

# Hospital grade receptacles

# **Product description**

2-pole, 3-wire grounding 15A, 125V/AC; 20A, 125V/AC NEMA 5-15, 5-20

Device type	Hospital grade tamper resistant USB duplex receptacles: TR8255, TR8355 series	Hospital grade tamper resistant duplex receptacles: TR8200, TR8300 series	Hospital grade duplex receptacles: 8200, 8300 series	Hospital grade panel mount receptacles: 8210M, 8310M series
Wiring type	Wire leads	Back & side wire	Back & side wire	Back & side wire
Testing & code compliance	• cULus Listed to UL498 and UL1310, file no. E15058	Listed to UL498 file no. E1505     UL verified to Fed Spec WC-596G     NOM certified	<ul> <li>Listed to UL498, file no. E15058</li> <li>UL verified to Fed Spec WC-596G</li> <li>CSA certified to C22.2, no. 42, file no. 6914 (6233-01)</li> <li>NOM certified</li> </ul>	<ul> <li>Listed to UL498 file no. E2369</li> <li>UL verified to Fed Spec WC-596G</li> <li>CSA certified to C22.2, no. 42, file no. 6914 (6233-01)</li> <li>NOM certified</li> </ul>
Environmental specifications	Flammability: Meets UL94 requirements; V2 rated  Temperature rating: -20°C to 60°C (-4°F to 140°F)	Flammability: Meets UL94 requirements; V2 rated  Temperature rating: -20°C to 90°C (-4°F to 194°F)	Flammability: Meets UL94 requirements; V2 rated  Temperature rating: -20°C to 90°C (-4°F to 194°F)	Flammability: Meets UL94 requirements; V2 rated  Temperature rating: -40°C to 75°C (-40°F to 167°F)
Electrical specifications	Dielectric voltage - AC output: Receptacle withstands 2000V per UL498	<b>Dielectric voltage:</b> Withstands 2000V per UL498	<b>Dielectric voltage:</b> Withstands 2000V per UL498	<b>Dielectric voltage:</b> Withstands 2000V per UL498
	Current interrupting: Yes, at full-rated current  Temperature rise - AC output: Receptacle - max. 30°C (86°F) after 100 cycles of overload @ 150% of rated current (DC)  Switching frequency - DC output: Typical 140 kHz  Output voltage - DC output: Nominal 5V (+/- 10%)  Protection - DC output: Current limiting and thermal shutdown protection  Output current - DC output: Constant current maximum 2.1A	Current interrupting: Yes, at full-rated current Temperature rise: Max. 30°C (86°F) after 250 cycles of overload @ 200% of rated current (DC)	Current interrupting: Yes, at full-rated current  Temperature rise: Max. 30°C (86°F) after 250 cycles of overload @ 200% of rated current (DC)	Current interrupting: Yes, at full-rated current Temperature rise: Max. 30°C (86°F) after 250 cycles of overload @ 200% of rated current (DC)
Mechanical specifications	Terminal accommodation: Device can be wired using #14 or #12 AWG wires, three 6" pre- stripped wire leads for line, neutral and ground, #14AWG for TR8245 and #12AWG for TR8345	<b>Terminal accommodation:</b> #14 - #10 AWG	Terminal accommodation: #14 - #10 AWG	<b>Terminal accommodation:</b> #14 - #10 AWG
	Voltage ratings: N/A	<b>Voltage ratings:</b> Permanently marked on device	<b>Voltage ratings:</b> Permanently marked on device	<b>Voltage ratings:</b> Permanently marked on device
Materials	Top housing: PC Bottom housing: PC Strap: 0.045" thick steel, zinc plated	Top housing: Nylon Bottom housing: PVC Strap: 0.05" thick steel, zinc plated	plated	Top housing: Nylon Bottom housing: Nylon Strap: 0.05" thick nickel plated state record slipe N/A
	Auto ground clip: Phosphor bronze Line contacts: 0.030" thick brass	Auto ground clip: Phosphor bronze Line contacts: 0.037" thick triple-	Auto ground clip: Phosphor bronze Line contacts: 0.030" thick triple-	Auto ground clip: N/A Line contacts: 0.030" thick triple-
	Ground contact: 0.014" thick brass	wipe brass  Ground contact: Riveted	wipe brass  Ground contact: Riveted	wipe brass  Ground contact: Riveted
	Terminal screws: N/A	<b>Terminal screws:</b> #8-32 steel, neutral screw nickel plated	<b>Terminal screws:</b> #8-32 steel, brass plated, neutral screw nickel plated	<b>Terminal screws:</b> #8-32 brass, neutral screw nickel plated
	Ground screw: N/A	<b>Ground screw:</b> #8-32 steel, green	•	<b>Ground screw:</b> #8-32 brass, green
	Screw terminal guards: N/A Tamper resistant shutters: Reliable Delrin® shutter assembly	Screw terminal guards: N/A Tamper resistant shutters: Reliable Delrin® shutter assembly	Screw terminal guards: N/A Tamper resistant shutters: N/A	Screw terminal guards: N/A Tamper resistant shutters: N/A

# Straight blade receptacles



# Hospital grade straight blade receptacles

# **Product description**

NEMA 5-15R, 5-20R





5-15R 5-20R









#### Specification Information:

HG receptacles: A-29 ArrowLink HG receptacles: A-29 Tamper resistant HG receptacles: A-28 Panel mount HG receptacles: A-28 CuVerro® wallplates K-22

TR8200

# 8200

Tamper resistant hospital grade receptacles

2-pole, 3-wire grounding 15A, 125V/AC; 20A, 125V/AC



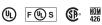






Rating						Rotes
<u>A</u>	V/AC	NEMA	Description	Color suffix	Catalog no.	RoHS
15	125	5-15R	Duplex receptacle, back & side wire	GY, RD, V, W	☐ TR8200	• • •
20	125	5-20R	Duplex receptacle, back & side wire	B, GY, RD, V, W	☐ TR8300	• • •

# Hospital grade receptacles







Rating								<u></u>	
Α	V/AC	NEMA	Description	Color suffix	Catalog no.	$\triangleright$	W	#	RoHS
15	125	5-15R	Duplex receptacle, back & side wire	B, GY, RD, V, W	□8200	•	•	•	•
20	125	5-20R	Duplex receptacle, back & side wire	B, GY, LA, RD, V, W	□8300	•	•	•	•

# Panel-mount special use hospital grade single receptacles







MOI
NUI
42

Rating						
Α	V/AC	NEMA	Description	Color suffix	Catalog no.	<b>♣</b> (RoHs)
15	125	5-15R	Strap center to center spacing = 1.9375" (49.2mm), back & side wire	V	□ 8210M	• •
20	125	5-20R	Strap center to center spacing = 1.9375" (49.2mm), back & side wire	RD, V	□ 8310M	• •

#### Accessories for hospital grade NEMA 5-15 & 5-20 receptacles

Description	Catalog no.	<b>●</b> (v)
2-Gang, standard size duplex receptacle pre-marked stainless steel wallplate "emergency"	□ EM93102	• •
1-Gang, standard-size duplex receptacle wallplate, CuVerro®	□ 93101CU	• •
1-Gang, mid-size duplex receptacle wallplate, ivory / "GFCI protected"	□ PJ8GFV	•
2-Gang, standard size decorator wallplate, CuVerro®	□ 93402CUR	• •
2-Gang, mid-size duplex receptacle pre-marked wallplate, red / "emergency"	□ PJ82EMRD	•











#### **Color ordering information:**

For ordering devices, include Catalog no. followed by the Color suffix: B (Brown), GY (Gray), LA (Light Almond), RD (Red), V (Ivory), W (White)



# Compliances, specifications and availability are subject to change without notice.

