UNIDUCT® 2700 SERIES RACEWAYS

Ordering Information

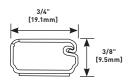
Uniduct® 2700 Series Raceway Wire Fill Capacities for Communications

		O.D. (Approx. Dia.)		40%
	CABLE/WIRE SIZE	Inches	[mm]	FILL
UNSHIELDED TWISTED PAIR	4-pair, 24 AWG, Cat 3	0.190	[4.8]	2
	4-pair, 24 AWG, Cat 5e	0.210	[5.3]	1
	4-pair, 24 AWG, Cat 6	0.250	[6.3]	1
	4-pair, 24 AWG, Cat 6a*	0.354	[9.0]	0
	25-pair, 24 AWG	0.410	[10.4]	0
COAXIAL	RG6/U	0.270	[6.9]	1
FIBER	ZipCord	0.118 x 0.236	[3 x 6]	2
	Round 4 Strand Fiber	0.187	[4.8]	2
	Round 6 Strand Fiber	0.256	[6.5]	1

NOTE: For additional information, refer to the Technical Section.

* Category 6 augmented (6a) cable for 10 gigabit ethernet – max allowed cable diameter per addenda No. 11 ANSI TIA/EIA 568-B.2.

2700, 2700L8 One-Piece Latching Raceway Cover



Co-extruded design, smooth plastic 2700L8 finish with adhesive backing. Available in [1.8m] length, packed 120' [36.6m] per carton. 2700L8 available in 8' [2.44m] length, packed 160' [48.8m] per carton. Also available in white [2700-WH, 2700L8-WH].

PVC-1 PVC Raceway Cutter



Regular duty cutter. Ideal for use with small nonmetallic raceways.

2706 Cover Clip



Covers seam where two pieces of 2700 Series Raceway Cover come together. Also available in white (2706-WH).

2710B Blank End Fitting



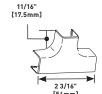
Closes off open end of 2700 Series Raceway. Also available in white (2710B-WH).

2700, 2700L8 One-Piece Latching Raceway Cover



Makes right angle turns in 2700 Series Raceway on same surface. Also available in white (2711-WH).

2715 Tee



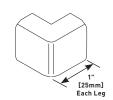
For branching of raceway running at right angles. Also available in white (2715-WH).

2717 Internal Elbow



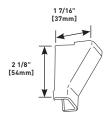
Makes right angle turns around internal corners. Also available in white (2717-WH).

2718 External Elbow



Makes right angle turns around external corners. Also available in white (2718-WH).

2786 Drop Ceiling Connector



Conceals cables dropped from ceiling into the 2700 Series Raceway. Also available in white (2786-WH).

NOTE: Device Boxes for Uniduct 2700 Series Raceway can be found on pages located at the end of this product section.