## **La legrand**®

## COMMERCIAL DIMMERS & FAN SPEED CONTROLS

### Titan® Series







## A complete solution for easy, economical multi-gang installations.

The P&S Titan® Series dimmers have key features designed to increase installer productivity. Each comes with all the screwless wall plate components necessary for single gang or multi-gang installations. No need to order any additional components such as long-lead time custom wall plates to finish the job. Complete the installation with everything right out of the box, increasing productivity by finishing up in one visit instead of several.

### **CD703PW**

**Titan Commercial Dimmers** 

- A. Exclusive labeling system has a built-in label holder enabling instant circuit identification; looks clean and professional.
- **B.** Included end-caps and spacers screw directly to heat sinks; center plate snaps easily on and off.
- C. Enclosed slider helps prevent dust and dirt contamination.
- D. Exclusive adjustable limit control in incandescent dimmers saves energy and extends bulb life reduces maximum output by up to 10 percent.
- E. Air-gap switch
- **F. Improved heat management** enables superior load ratings.


**Included screwless wall plate components** make it easy to assemble a custom multi-gang wall plate in any configuration — saving money and time.

**Preset models** feature large ON/OFF button and single pole/three-way functionality.

**High-reliability design with** built-in surge and static protection plus oversize output devices to stand up to abuse.

**Power-failure memory** retains presets through power outages.

**Widest choice of amperage ratings** with minimal or no de-rating for faster job planning.





**CDADAPTORKITW** 



Adaptor kit enables matching installation of standard P&S Decorator Devices – outlets, switches, GFCIs and more.



## COMMERCIAL DIMMERS & FAN SPEED CONTROLS

## Titan® Series Magnetic Low-Voltage Dimmers & Adaptor Kit









CDLV700W - Narrow

CDLV1103PW - Wide

CATALOG NUMBER	DESCRIPTION	RATINGS	NARROW OR WIDE	COLOR
MAGNETIC LOW-VOLTAGE				
CDLV700I	1402			lvory
CDLV700W				White
CDLV700	6: 1 8 1 6::1 : 055	4001/ 50014/		Brown
CDLV700GRY	Single Pole, Slide-to-OFF	120V, 700W	Narrow	Gray
CDLV700BK				Black
CDLV700LA				Light Almond
CDLV703PI				lvory
CDLV703PW				White
CDLV703P	Single Pole/3-Way, Preset	120V, 700W	Narrow	Brown
CDLV703PGRY	Single Foto, o Way, Freset	1201, 70011	Harrow	Gray
CDLV703PBK				Black
CDLV703PLA				Light Almond
CDLV1100I				lvory
CDLV1100W				White
CDLV1100	Single Pole, Slide-to-OFF	120V, 1100W	Narrow	Brown
CDLV1100GRY				Gray Black
CDLV1100BK CDLV1100LA				Light Almond
CDLV1103PI				lvory
CDLV1103FV				White
CDLV1103P				Brown
CDLV1103PGRY	Single Pole/3-Way, Preset	120V, 1100W	Narrow	Gray
CDLV1103PBK				Black
CDLV1103PLA				Light Almond
CDLV1600I				Ivory
CDLV1600W				White
CDLV1600	Cinala Dala Clida ta OFF	1201/ 1/001//	Wide	Brown
CDLV1600GRY	Single Pole, Slide-to-OFF	120V, 1600W	wide	Gray
CDLV1600BK				Black
CDLV1600LA				Light Almond
CDLV1603PI				Ivory
CDLV1603PW				White
CDLV1603P	Single Pole/3-Way, Preset	120V, 1600W	Wide	Brown
CDLV1603PGRY	5	,		Gray
CDLV1603PBK				Black
CDLV1603PLA				Light Almond
ADAPTOR KIT				lvery
CDADAPTORKITI CDADAPTORKITW				lvory White
CDADAPTORKITW	Danastas Davida			Brown
CDADAPTORKITGRY	Decorator Device Adaptor Kit		Narrow	Grav
CDADAPTORKITEK	, .aap.01 1110			Black
CDADAPTORKITLA				Light Almond
CDADAF TURKTILA				Light Athlohu

#### **Features**

- Field configurable wall plate system.
- Labeling system.
- Adjustable low end output voltage.
- Shipped with protective film.
- Rugged construction.
- Superior ratings with a minimum of de-rating when ganged.
- Simple to plan the rough-in.
- Available in single pole slideto-OFF and single pole/3-way preset models.
- Attractive European styling.
- Eye-catching packaging.
- Exclusive adaptor kit to install other Decorator opening devices under the Titan® wall plate system.
- Blank center plate included.



**CDADAPTORKITW** 

Adaptor kit enables matching installation of standard P&S Decorator Devices – outlets, switches, GFCIs and more. See Page L-23.


For technical specifications, de-rating, and rough-in box charts, see Page R-191.



# **DEVICES & WALL PLATES**

## **Color Selection Chart**

### **Devices & Plastic Wall Plate Colors**



See specific device and wall plate catalog charts for particular color availabilities.


### **Metal Wall Plates**

Metal Finish



## **Custom Metal Wall Plates Paint Finish Colors**

Paint Color



To order custom metal wall plates, see Pages P-40 - P-42.

For additional colors consult factory.