400, 800, 2300 & 2300D SERIES[™] RACEWAYS Two-Piece, Single- and Dual-Channel, Low Profile



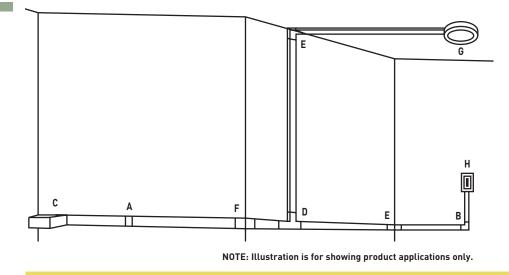
Two-piece, single- and dual-channel, low profile raceway. Easy-toinstall and ideal for power or communication installations.

CODE REFERENCE

cULus Listed Raceway: File E90378 Guide RJTX. Complies with flammability requirements of UL-5A.

Fittings: File E90377 Guide RJYT. Meets Article 388 of NEC. UL Listed for up to 600V. Meets Section 12-1600 of CEC.

400, 800, 2300 & 2300D Series Raceways System Layout



KEY

- A. 406, 806, 2306 Cover Clip
- B. 411, 811, 2311, 2311DFO Flat Elbow Fitting
- **c.** 810A2, 2310A, 2310DFO Entrance End Fitting **D.** 415, 815, 2315 Tee
- E. 417, 817, 2317, 2317DFO Internal Elbow F. 418, 818, 2318, 2318DFO External Elbow
- G. 2337A, 2338A Round Device Boxes
- H. 2344, 2347, 2348 Sure-Snap Device Boxes

COLOR OPTIONS



400, 800, 2300 Series Raceway Part Numbers with a "-WH" suffix have a white finish. Part Numbers without a suffix have an ivory finish. 400, 800, 2300 Series Raceways are paintable using latex paint.

Custom color options are also available. Consult the factory for more information.

124

400, 800, 2300 & 2300D SERIES[™] RACEWAYS Ordering Information

400 Series Raceway Wire Fill Capacities for Communications

		0.D. (Approx. Dia.)		
	CABLE/WIRE SIZE	Inches	[mm]	40% FILL
UNSHIELDED TWISTED PAIR	4-pair, 24 AWG, Cat 3	0.190	[4.8]	1
	4-pair, 24 AWG, Cat 5e	0.210	[5.3]	1
	4-pair, 24 AWG, Cat 6	0.250	[6.3]	1
	4-pair, 24 AWG, Cat 6a*	0.354	[9.0]	0
	25-pair, 24 AWG	0.410	[10.4]	0
COAXIAL	RG6/U	0.270	[6.9]	0
FIBER	ZipCord	0.118 x 0.236	[3 x 6]	1
	Round 4 Strand Fiber	0.187	[4.8]	1
	Round 6 Strand Fiber	0.256	[6.5]	1

400 Series Raceway Wire Fill Capacities for Power

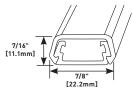
WIRE SIZE	0.D.		NO. OF	
THHN/THWN	Inches	[mm]	CONDUCTORS	
14 AWG	0.111	[2.8]	5	
12 AWG	0.130	[3.3]	3	
10 AWG	0.164	[4.2]	0	

NOTE: For additional information, refer to the Technical Section.

Category 6 augmented (6a) cable for 10 gigabit ethernet – max allowed cable diameter

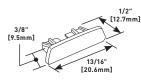
per addenda No. 11 ANSI TIA/EIA 568-B.2.

400BAC Raceway Base and Cover



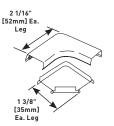
Low-profile, two-piece raceway with durable, textured PVC ivory or white finishes. Available in 5' [1.52m] lengths. Packed 100' [30.5m] per carton. Supplied with wide adhesive tape along its entire length. Also available in white (400BAC-WH).

410B Blank End Fitting



For closing open end of 400BAC Series Raceway. Also available in white (410B-WH).

411 Flat Elbow



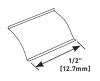
For right angle turns on same surface. Also available in white (411-WH).

PVC-1 PVC Raceway Cutter



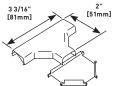
Regular duty cutter. Ideal for use with small nonmetallic raceways.

400WC Wire Clip



For holding conductors in place.

415 Tee



For branching of raceway running at right angles. Also available in white (415-WH).

406 Cover Clip



For covering joint where two pieces of 400BAC Series Raceway Cover come together. Also available in white (406-WH).

417 Internal Elbow



For right angle turns around internal corners. Also available in white (417-WH).