

Dimensions (in.)

A

1-3/8

1 - 1/2

1-13/16

2

2-5/16

2-7/16

3-3/8

3-7/16

3-7/8

4-3/16

Rigid and Intermediate Metal Conduit Fittings

Conduit Size (in.)

1/2

3/4

1-1/4

1-1/2

2

2-1/2

3

3-1/2

4

For Dura-Plate® finish, add prefix 040- to Cat. No. Consult your Regional Sales Office for details

Sizes 1/2 in.-2 in. made of steel. Sizes 2-1/2 in.-4 in. are malleable iron

Insulated Set-Screw Fitting

Cat. No.

8125

8225

8325

8425

8625

8825

8855

8975

8525-TB

8725-TB



В

13/32

7/16

35/65

5/8


5/8

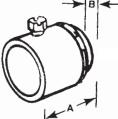
11/16

1

1 1-1/16

1-1/8

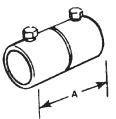




Eliminate conduit threading with these set screw fittings. Captive hex head screws tighten down onto conduit for positive holding strength and ground. The fittings are furnished with insulated throats reducing wire pulling effort by as much as 50%. Approved concrete-tight.

Set Screw Coupling





Dimensions (in.) Cat. No. Conduit Size (in.) Α 8124 2-1/2 1/2 8224-TB 3/4 2-11/16 8324-TB 2-27/32 8424 1-1/4 3 3-3/8 8524 1-1/2 8624 2 3-5/8 8724-TB 2-1/2 3-7/8 8824-TB 4-1/4 3 3-1/2 8854 4-15/16 8974 4 5-3/8

Sizes 1/2 in.-2 in. made of steel; sizes 2-1/2 in.-4 in. are malleable iron

For Dura-Plate® finish, add prefix 040- to Cat. No. Consult your Regional Sales Office for details

Eliminate the need for threading conduit ends when joining rigid conduit with these set screw couplings. Captive hex head screws provide positive holding strength and ground continuity. Approved concrete-tight.



