
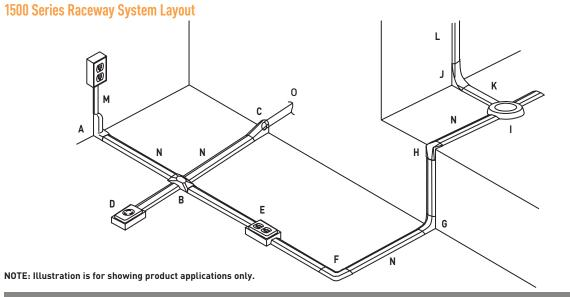
1500 SERIES[™] OVERFLOOR RACEWAY



Wiremold[®] 1500 Series[™] Steel Pancake Raceway provides permanent protection for overfloor cabling in high traffic areas.

CODE REFERENCE

cULus Listed Underfloor Raceways: File E4376 Guide RJBT. Fittings: File E41751 Guide RJPR. Meets Article 386 of NEC. Meets Section 12-1600 of CEC.



- A. V1517B Adapter Fitting
- B. 1528 Utility Box
- **C.** 1585 Combination Connector
- D. 1546A Single Receptacle Box E. 1546B Duplex Receptacle Box
- F. 1511 90° Flat Elbow
- G. 1517 Internal Elbow
- H. 1518 External Elbow
- I. 2642D Junction Box
- J. 2686FO Transition Feed Fitting
- K. 2600 Series Pancake Overfloor Steel Raceway

- L. 2400 Series Raceway
- M.V500 500/700 Series Raceway
- N. 1500 Raceway Base & Cover
- 0. 1/2" Conduit or Armored Cable

98

COLOR OPTIONS

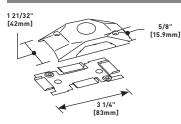


galvanized steel unless otherwise indicated in the part number description.

1500 Series™ Raceway components are available in

1500 SERIES[™] OVERFLOOR RACEWAY Ordering Information

1528 Utility Box

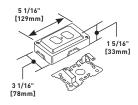


Junction Box

Base and cover each have 1/2" trade size KO. May be used as a cross, tee, straight through or to terminate run. Two 1500WC Wire Clips included.

1546B Duplex Receptacle Box





Will accommodate commercially available 15A or 20A duplex receptacles. Base has 1/2" and 3/4" concentric trade size KOs. Nonmetallic cover has 1500 and 2600 Series Raceway twistouts on all four sides. Two 1500WC Wire Clips included. Side wiring recommended. Gray finish.

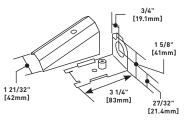
NOTE: Box covers are manufactured of UL Listed Noryl plastic, gray textured finish.

1546T Telephone Outlet Box

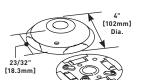


Furnished with 1/2" [12.7mm] rubber stem. Designed to accept modular connecting blocks within the fitting. Nonmetallic cover has 1500 and 2600 Series Raceway twistouts on both ends and both sides. Two 1500WC Wire Clips included. Not UL Listed. Gray finish.

1585 Combination Connector



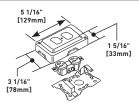
For connecting 1/2" trade size conduit or armored cable to 1500 Series Raceway.



1542D

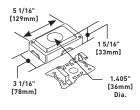
May be used as a cross, tee or elbow. Cover has 1/2" trade size KO. Base has 1/2" and 3/4" concentric trade size KOs to enable connection to floor outlet boxes or underfloor duct systems (use Chase nipple – not included). Two 1500WC Wire Clips included.

1543GL Grounding Duplex Receptacle 15A-125V NEMA 5-15R & Cover



Cover has twistouts for 1500 and 2600 Series Raceway on all four sides. Base has 1/2" and 3/4" trade size concentric KOs. Two 1500WC Wire Clips included. Gray finish.

1546A Single Receptacle Box



Will accommodate commercially available straight blade and locking single receptacles with face diameters of 1.38-1.40" [35-36mm]. Base has 1/2" and 3/4" trade size concentric KOs. Nonmetallic cover has 1500 and 2600 Series Raceway twistouts on all four sides. Two 1500WC Wire Clips included. Gray finish.

NOTE: Parts identified with this symbol are Certified to Canadian Safety Standards for sale in Canada. When ordering these products, add "C" prefix to part number to denote the Canadian version, i.e "C1546A".