

# Metal Framing

## **Surface Raceway and Lighting Systems**

**Fixture Fittings** 

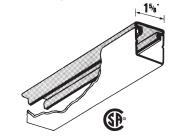
**AB815** 

Wt./C 95 lb.

**Swing Connector** 

For 1/2 in. or 3/4 in. conduit.

AB844PGC Steel Closure Strip AB844PC Plastic Closure Strip Colour: Gold AB844PCGY Plastic Closure Strip Colour: Grey



Nuts and bolts to clamp to channel is included.

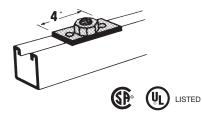
- When used as a raceway, channel is normally installed with the slot up. After wiring has been completed the closure strip is installed.
- For all channels

**AB885** 

15° Swivel

• Standard length: 10 ft.

### AB803 Cast Conduit Connector




To connect 1/2 in. or 3/4 in. conduit to raceway channel. Furnished complete with stud nuts and hex nuts. Part has removable bushing to increase size from 1/2 in. to 3/4 in.

Wt./C 60 lb.

#### AB867 Spacer





Wt./C 24 lb.

For use with AB866

wiring stud nuts.

### Stud Nut



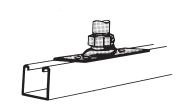
Cat. No.	For Channel	Wt./C lb.
811-1STR	1/4 x 1	8
811-2STR	1/4 x 1-1/4	9

812 Stud Nut



For attaching fixture to slot down channel or to slot up knockouts. Specify length. Hex nut included.

Cat. No.	For Channel	Wt./C lb.
812-1EG	1/4 x 1	6



Nuts and bolts to clamp to channel included. For 1/2 in. or 3/4 in. conduit. Wt./C 25 lb.

#### AB866 Wiring Stud Nut

1/2 in. Pipe thread

Wt./C 21 lb.



AB868 Fiber Retainer for Cables Until Closure Strip is Installed

