### **FEATURES**

- Surface-mounted luminaire suitable for industrial, commercial and residential applications.
- Flat bottom, pattern 12 acrylic prismatic diffuser.
- Sturdy one piece construction.
- Low profile design minimizes ceiling shadows and sharp contrast.
- · For surface or stem mounting.
- · High-gloss, baked white enamel finish.
- Guaranteed for one year against mechanical defects in manufacture.

### **SPECIFICATIONS**

BALLAST — Thermally protected, resetting, Class P, HPF, non-PCB, UL listed, CSA-certified ballast is standard. Energy saving and electronic ballasts are sound rated A.

WIRING & ELECTRICAL — Fixture is suitable for damp locations. AWM, TFN or THHN wire used throughout, rated for required temperatures.

MATERIALS — Housing formed from code-gauge steel. Diffuser is 100% virgin acrylic. No asbestos is used in this product.

FINISH — Five-stage iron-phosphate pretreatment ensures superior paint adhesion and rust resistance. Painted parts finished with high-gloss, baked white enamel.

LISTING — Listed and labeled to comply with Canadian Standards.

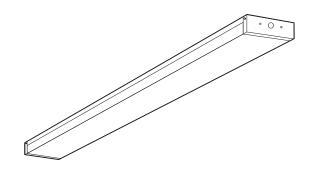
Specifications subject to change without notice.



#### **Commercial Wraparound**

# **BWX**

4' length 2 lamps



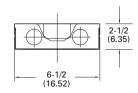
### **PHOTOMETRICS**

Full photometric data on these and other configurations available upon request.

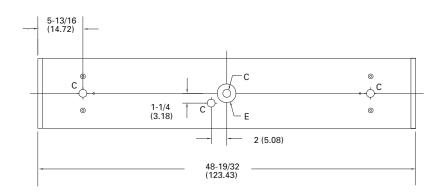


### **DIMENSIONS**

Inches (centimeters). Subject to change without notice.



C = 7/8 (2.22) Dia.K.O.



## **ORDERING INFORMATION**

**Series** BWX Commercial Wraparound

**BWX** 

Number of lamps 2 Not included

Lamp Type 32W T8 (48") 40W T12 (48") Voltage 120, 347 Others available

**Options** ES Energy-saving ballasts (40W lamps only).

Example: **BWX 2 40 120 ES** 

**GEB** Electronic ballasts, ≤ 20% THD. GEB10 Electronic ballast, <10% THD.

GLR Internal fast-blow fuse. GMF Internal slow-blow fuse.