3" ROUND SLIM LED

1" THICK LED FIXTURE WITH HIGHER BRIGHTNESS

FOR NEW CONSTRUCTION - INSULATED AND DROPPED CEILINGS

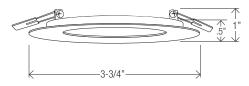
INPUT VOLT.	INPUT FREQ.	THD	POWER FACTOR	INPUT POWER	LUMENS
120	60Hz	<20%	>0.95	7W(+/-5%)	550L
277-347 (Non-dimmable)	60Hz	<20%	>0.95	7W(+/-5%)	550L

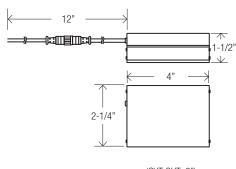
FEATURES

Round 3" fixtures with integral LEDs. Isolated external driver factory installed inside junction box. One driver for every fixture required. PF>0.95. Maximum number of fixtures per standard 150W LED dimmer: 12

- Dimmable
- cETLus Approved and Energy Star Certified
- Type IC Rated Approved for Direct Contact with Insulation
- Air-tight and wet location approved
- Pot Light Housing is NOT Required even for Insulated Ceilings
- Fast and Easy to Install in Limited Space Locations
- External Driver Factory Mounted Inside Connection Box 120V or 277V-347V
- New Construction Rough-In Plates and Jumper Cables Available
- Available in 4 Color Temperatures (2700K, 3000K, 3500K and 4000K)
- 50,000 Hours Life; 5 Year Warranty

DIMENSION





(CUT OUT: 3")

TECHNICAL SPECIFICATIONS

WATTAGES: 7W

OUTPUT: Default Driver Voltage: 120V AC 60 Hz (Dimmable)

Optional Driver Voltage: 277V-347V AC 60 Hz (Non-Dimmable)

OPTICS: 120°

▶ AMBIENT TEMPERATURE: -40°F (-40°C) to +104°F (+40°C)

ACCESSORIES

INSTALLATION

• Cut hole in ceiling and snap fixture in opening with attached spring clips. Space in ceiling needed for the driver to fit through the ceiling height -2".







RL-ACC-SLIM-1-20F 20-ft long extension



RL-ACC-SLIM-3-ROUGHPLATE

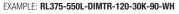






CERTIFICATIONS

- ETL listed for wet location
- ENERGY STAR



TYPE	LUMEN	CCT	FINISH	ACCESSORIES
RL375	□ 550L-DIMTR-120 □ 550L-277-347 (Non-Dimmable)	□ 27K □ 30K □ 35K □ 40K	□ WH (White) □ BK (Black) □ SN (Satin Nickel)	□ RL-ACC-SLIM-1-10F □ RL-ACC-SLIM-1-20F □ RL-ACC-SLIM-3-Roughplate

LED