
Arrow Hart commercial grade GFCI receptacles

Project Name:	Prepared By:		
Project Number:	Date:		
Catalog Number:	Туре:		



Description

2-pole, 3-wire grounding 15A, 125V/AC 20A, 125V/AC



Design features

- Performs periodic self-tests to ensure integrity of GFCI protection
- Visual trip indicator light gives quick notification of a tripped or "end of life" condition
- Meets and exceeds 10 kA short circuit testing and Underwriters Laboratories (UL) UL943 safety standards
- Automatic grounding system eliminates need for bonding jumper in grounded metal enclosure, provides redundant measure of ground continuity where jumper is used
- Ground termination with back wire clamp provides secure wiring and reduces installation time
- Tamper resistant shutters help prevent foreign objects from being inserted
- · Line side terminals are backed out and staked for fast installation
- Horizontal test/reset button alignment provides larger unobstructed area
- Test and reset buttons are color matched to provide superior aesthetics
- Tapered back wire openings handle multiple wire sizes and types for applications up to #10 AWG solid or stranded wire
- When downstream receptacles are wired from load side, a 20A feed-through rating offers full protection
- · Black tamper resistant shutters create seamless look
- Line-load miswiring protection: GFCIs will not provide power downstream when wired incorrectly
- Tri-combo head terminal and mounting screws
- UL Listed, fully compliant with all latest UL943 Class A GFCI requirements
- Tamper resistant models comply with 2017 and 2020 NEC Article 406.12
- Weather resistant models comply with 2017 and 2020 NEC Article 406.9 that states that all receptacles installed in wet or damp locations must be weather resistant
- Longer, wider "bridged" strap provides 40% more contact area with wallboard, virtually eliminating floating installations
- Matching thermoplastic wallplate included

Compliances, specifications and availability are subject to change without notice.

Project Name:	Prepared By:
Project Number:	Date:
Catalog Number:	Туре:

Table 1. Commercial grade

Table 2. Commercial grade, tamper and weather resistant

	Rating				
Catalog no.	Description	Α	V/AC	NEMA	Color suffix
□ SGF15	Duplex GFCI, back & side wire	15	125	5-15R	A, B, BK, GY, LA, V, W
□ SGF15F	Duplex GFCI USMCA compliant, back & side wire	15	125	5-15R	B, BK, GY, LA, V, W
UWRSGF15	Weather resistant duplex GFCI, back & side wire	15	125	5-15R	B, GY, V, W
□ SGF1550	SGF15 50-pack No screws & wallplates	15	125	5-15R	A, BK, GY, V, W
□ SGF20	Duplex GFCI, back & side wire	20	125	5-20R	A, B, BK, GY, LA, RD, V, W
SGF20F	Duplex GFCI USMCA compliant, back & side wire	20	125	5-20R	B, BK, GY, LA, RD, V, W
UWRSGF20	Weather resistant duplex GFCI, back & side wire	20	125	5-20R	B, BK, GY, V, W
□ SGF2050	SGF20 50-pack No screws & wallplates	20	125	5-20R	B, BK, V
SGFD20	Blank face / Dead front	20	125	5-20R	A, B, BK, LA, V, W

	Rating				
Catalog no.	Description	Α	V/AC	NEMA	Color suffix
□ TRSGF15	Tamper resistant duplex GFCI, back & side wire	15	125	5-15R	A, B, BK, GY, LA, V, W, SG, RB
□ TRSGF1550	TRSGF15 50-pack No screws & wallplates	15	125	5-15R	W
□ TRSGF15M	Tamper resistant duplex GFCI with mid-size wallplate, back & side wire	15	125	5-15R	la, V, W
TRSGF15F	Tamper resistant duplex GFCI USMCA compliant, back & side wire	15	125	5-15R	B, BK, GY, LA, V, W
□ TWRSGF15	Tamper & weather resistant duplex GFCI, back & side wire	15	125	5-15R	B, GY, LA, V, W
□ TRSGF20	Tamper resistant duplex GFCI, back & side wire	20	125	5-20R	A, B, BK, GY, LA, RD, V, W
TRSGF20F	Tamper resistant duplex GFCI USMCA compliant, back & side wire	20	125	5-20R	B, BK, GY, LA, RD, V, W
TWRSGF20	Tamper & weather resistant duplex GFCI, back & side wire	20	125	5-20R	B, GY, LA, V, W

Table 3. GFCI status indicators

EOL indicator RED LED	Trip indicator AMBER LED	Diagnosis	Color suffix
OFF	OFF	Device is functioning properly OR branch circuit may have no power	Manually depress TEST button to trip device. Amber light should come ON If Amber light does <u>not</u> come ON, check if there is power to the branch If Amber light does come ON, manually depress the RESET button to restore power to the device If GFCI does not reset, replace GFCI If GFCI does reset, device is functioning properly
OFF	ON	Device is in tripped state	Manually depress the RESET button to restore power to the device If GFCI does not reset, replace GFCI
Blinking or ON	OFF	Device's "end of life" indication device is in reset state	Manually depress TEST button to trip device. Amber light should come ON If Amber light does <u>not</u> come ON, check if there is power to the branch If Amber light does come ON, manually depress the RESET button to restore power to the device If it does not reset, and/or the blinking continues, replace GFCI
Blinking or ON	ON	Device's "end of life" indication device is in tripped state	Manually depress the RESET button to restore power to the device • If it does not reset, and/or the blinking continues, replace GFCI

EOL: End of Life

Applications

GFCI receptacles are designed with the safety of the user in mind. In commercial and industrial areas like public bathrooms, breakrooms and food service areas, the NEC requires GFCI receptacles. Arrow Hart GFCI receptacles are UL Listed and fully compliant with all of the latest UL943 Class A GFCI and UL498 requirements. Additionally, GFCIs incorporate lock-out functionality to protect against mis-wired line-load connections and GFCI circuitry damage.

Project Name:	Prepared By:
Project Number:	Date:
Catalog Number:	Туре:

Table 4. Specifications

Catalog no.	GFCI 15A & 20A SGF and SGF_F series	GFCI 15A & 20A; TRSGF, TRSGFF, WRSGF, TWRSGF series
Device type	Specification grade	Specification grade tamper resistant & weather resistant duplex
Wiring type	Back & side wire	Back & side wire
Testing & code compliance	 cULus Listed to UL 498 and UL 943, file no. E60120 Meets all UL 943 (GFCI), UL 498 (receptacles) and applicable CSA requirements NOM certified 	 cULus Listed to UL 498 and UL 943, file no. E60120 Meets all UL 943 (GFCI), UL 498 (receptacles) and applicable CSA requirements NOM certified
Environmental specifications	Flammability: Meets UL 94 requirements; V2 rated Temperature rating: -35°C to 66°C (-31°F to 150.8°F)	Flammability: Meets UL 94 requirements; V2 rated Temperature rating: -35°C to 66°C (-31°F to 150.8°F)
Electrical specifications	Dielectric voltage: Withstands 2000V per UL 498 Current interrupting: Yes, at full-rated current Temperature rise: Max. 30°C (86°F) after 100 cycles of overload @ 150% of rated current (DC) Trip time: 0.025 seconds (Class A) Frequency: 60 Hz; Voltage: 125V; Amperage: 15A/20A 20A feed-through Short circuit testing: Meets and exceeds 10 kA Maximum interrupting capacity: 20 Amps	Dielectric voltage: Withstands 2000V per UL 498 Current interrupting: Yes, at full-rated current Temperature rise: Max. 30°C (86°F) after 100 cycles of overload @ 150% of rated current (DC) Trip time: 0.025 seconds (Class A) Frequency: 60 Hz; Voltage: 125V; Amperage: 15A/20A 20A feed-through Short circuit testing: Meets and exceeds 10 kA Maximum interrupting capacity: 20 Amps
Mechanical specifications	Terminal accommodation: #14 - 10 AWG Voltage ratings: Permanently marked on device	Terminal accommodation: #14 - 10 AWG Voltage ratings: Permanently marked on device

Table 5. Materials

Catalog no.	GFCI 15A & 20A SGF and SGFF series	GFCI 15A & 20A; TRSGF, TRSGFF, WRSGF, TWRSGF series
Top housing	Thermoplastic, polycarbonate	Thermoplastic, polycarbonate
Bottom housing	Thermoplastic, PVC	Thermoplastic, PVC
Strap	0.042" thick steel, zinc-plated	0.042" thick steel, zinc-plated; WR & TWR: nickel-plated
Line contacts	0.030" thick brass	0.030" thick brass
Terminal & ground screws	#8-32 steel, brass-plated; neutral screw nickel-plated, ground screw green	Terminal: Brass/nickel-plated steel; WR & TWR brass/nickel-plated stainless steel; Ground: ground screw green on all models, WR and TWR stainless steel
Terminal clamps	0.070" thick steel	Brass-plated steel; WR & TWR nickel-plated steel

Table 6. Color ordering information

For ordering devices, include Cat. no. followed by the color code: A (Almond), B (Brown), BK (Black), GY (Gray), LA (Light Almond), RD (Red), V (Ivory), W (White), SG (Silver Granite), RB (Oil Rubbed Bronze)



Project Name:	Prepared By:
Project Number:	Date:
Catalog Number:	Туре:

Product dimensions

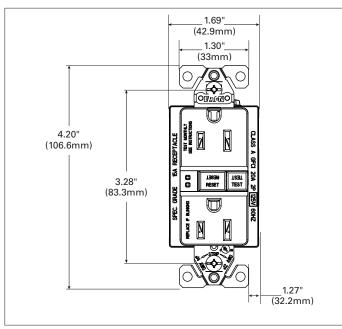


Figure 1. SGF15, SGF15-M & SGF15F Line art with dimensions

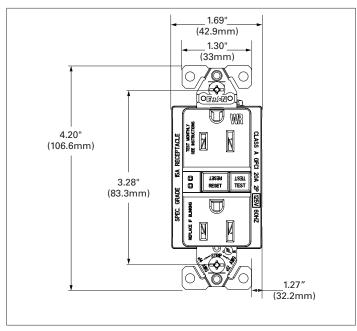


Figure 3. WRSGF15 Line art with dimensions

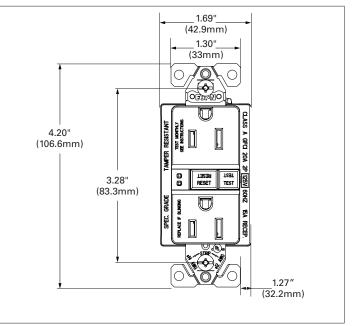


Figure 2. TRSGF15, TRSGF15-M & TRSGF15F Line art with dimensions

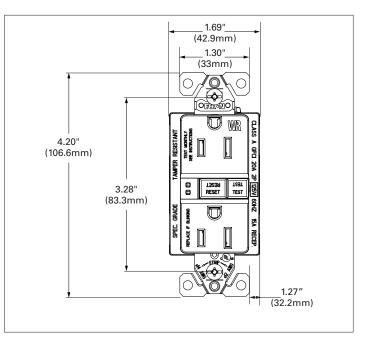


Figure 4. TWRSGF15 Line art with dimensions

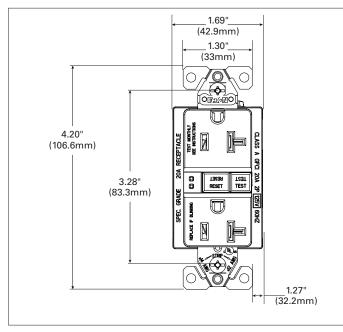


Figure 5. SGF20 & SGF20F Line art with dimensions

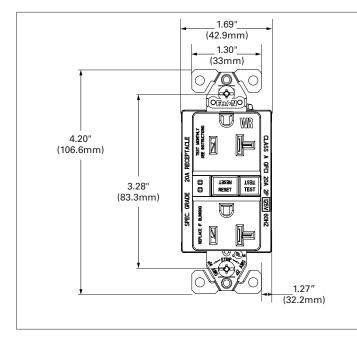


Figure 7. WRSGF20 Line art with dimensions

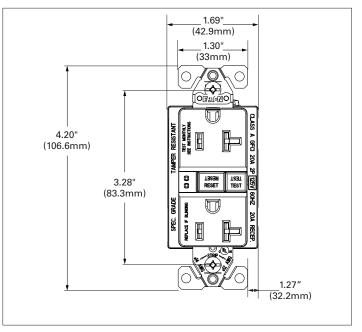


Figure 6. TRSGF20 & TRSGF20F Line art with dimensions

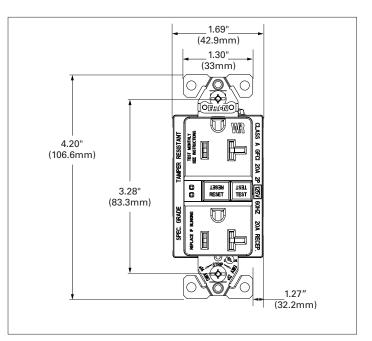


Figure 8. TWRSGF20 Line art with dimensions

Technical Data Effective December 2020

Project Name:	Prepared By:
Project Number:	Date:
Catalog Number:	Туре:

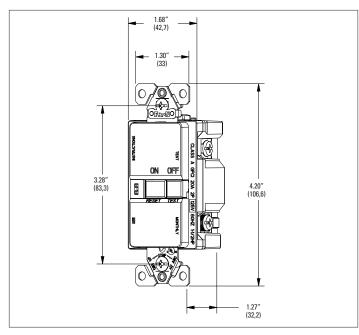


Figure 9. SGFD20 Line art with dimensions

Certifications & compliances

cUL)us	٩	NOM 426	
•		•	•
•		•	
•	•	•	
•		•	•
•		•	
٠	•	•	
•		•	
•		٠	•
٠		•	•
•	٠	•	
•		•	•
٠	•	•	
•		•	
•	•	•	•
	c(lk) ist ·	(W):s: (P) · ·	Image: Constraint of the second of

KEY: 600 08 CULus 226 NOM

Powering Business Worldwide

Arrowlink 🕜 ROHS

🖉 Parts are manufactured and designed in accordance with article 4 of the European Union's RoHS2 directive 2011/65/EU

Electrical Sector 203 Cooper Circle Peachtree City, GA 30269 United States Eaton.com Eaton.com

Eaton 1000 Eaton Boulevard Cleveland, OH 44122 United States Eaton.com Electrical Sector Canada Operations 5925 McLaughlin Road Mississauga, Ontario, L5R 1B8 Canada Eaton.com/wiringdevices

© 2020 Eaton All Rights Reserved Printed in USA Publication No. TD610126EN December 2020 Electrical Sector Mexico Operations Carr. Talahepantla -Cuautitián Km 17.8 s/n Col. Villa Jardín esq. Cerrada 8 de Mayo Cuautitián, México CP 54800 México Eaton.com/wiringdevices

Eaton is a registered trademark.

All other trademarks are property of their respective owners.