PanZone® Wall Mount Cabinet

SPECIFICATION SHEET

specifications

Hinged wall mount cabinet shall be constructed from steel and capable of managing 12, 18, or 26 rack units of active and passive networking equipment. The cabinet shall have hinged doors on front and back for complete access to networking equipment. The cabinet shall have removable and locking side panels. Cabinet shall allow use of standard length patch cords and have capabilities for managing all patch cord slack without blocking ventilation openings or vertical pathways. Cabinet shall be engineered to allow proper climate control for use with various networking equipment including Power over Ethernet (PoE) switches and Uninterrupted Power Supplies (UPS).



technical information

100111110	
Standards:	Accepts 19" EIA rack mount panels and equipment.
Performance:	Tested to 2X the working load rating 12RU 250 lbs. 18RU 300 lbs. 26RU 350 lbs.
Packaging:	Cabinet and keys, locks, two adjustable #12-24 threaded rails, removable cover panel for vent on top of cabinet, assembly hardware and rear cable routing accessory kit.

Part Number	No. of Rack Units	Height In. (mm)	Width In. (mm)	Depth In. (mm)
PZWMC12*	12	23.8 (605)	25.0 (635)	25.0 (635)
PZWMC1230*	12	23.8 (605)	25.0 (635)	30.0 (762)
PZWMC18*	18	34.0 (864)	25.0 (635)	25.0 (635)
PZWMC1830*	18	34.0 (864)	25.0 (635)	30.0 (762)
PZWMC26*	26	48.1 (1224)	25.0 (635)	25.0 (635)
PZWMC2630*	26	48.1 (1224)	25.0 (635)	30.0 (762)
PZWMC1230WH	12	23.8 (605)	25.0 (635)	30.0 (762)
PZWMC1830WH	18	34.0 (864)	25.0 (635)	30.0 (762)
PZWMC2630WH	26	48.1 (1224)	25.0 (635)	30.0 (762)

kev features and benefits

KCy ICALUICS	
Structurally engineered design	Allows cabinet to swing freely for easy operation even under maximum load capacity
Horizontal slack manager (available)	Improves cable routing by enabling front accessible moves, adds, and changes; increases airflow through the cabinet because patch cords are no longer in the vertical channel blocking side ventilation
Thermal management system	Optimizes airflow for improved heat dissipation from various switches and power supplies
Fan kits (available)	Provides additional ventilation for multiple switches or PoE enabled devices; use in cabinets with a windowed door
Adjustable equipment rails (0.9" increments)	Increases usable cabinet depth by accommodating various equipment including 1 RU or 2 RU PoE switches up to 26.8" deep. The cabinet will also accommodate 2.3" of room in the front of the cabinet for patch cords and cable management
Rack spaces identification	Allows for quick and easy location of rack spaces speeding installation of horizontal rack mount products
Grounding kit (available)	Complies with TIA/EIA grounding and bonding specifications
Removable and locking side panels	Allows for easy, secured access to installed equipment and cable routing

applications

The PanZone® Wall Mount Cabinet is a zone cabling solution for connecting anywhere from 96 zsecurity is a concern. There are two options for cable routing and management inside the cabinet. The optional horizontal slack manager can be installed between an active network switch and patch panel to manage the patch cords, which is especially useful for high-density applications. This method allows for improved airflow and cooling of network equipment and is of particular benefit for

PoE applications. The second option is to use traditional horizontal cable managers located adjacent to the patch panels to route the patch cords and any slack should be bundled in the cabinet's vertical channel. Optional rear equipment rails provide additional support for network equipment up to 26.8" deep, providing versatility for greater range of applications.

PanZone® Wall Mount Cabinets

Windowed Door: PZWMC12[^] PZWMC1230^ PZWMC18[^]

PZWMC1830^ PZWMC26[^] PZWMC2630[^]

White: PZWMC1230WH

PZWMC1830WH PZWMC2630WH

PanZone® Cable Management Options

Horizontal

PZCHSM2 slack manager:

Cable bend radius

post, 3": PZBR3

Cable bend radius

post. 3.5": PZBR3.5

Cable bend radius

post, 4": PZBR4

Strain relief bracket,

2" offset: SRB19BLY

PanZone® Accessories

Fan kit, 51 cfm: **PZCFK** Fan kit, 120 cfm: **PZWMCFKHF**

Fan filter replacement: Grounding kit:

PZCFR PZWMCGK

Rear equipment rails kit, #12-24 threaded:

P7WMC12RR PZWMC18RR

PZWMC26RR White: PZWMC12RRWH

PZWMC18RRWH PZWMC26RRWH

Combination

Lock Kit: PZWMC-CL 1 RU Shelf: SRM19FM1 2 RU Shelf: SRM19FM2

PanZone® Solid UTP Patch Cords**

Cat. 6A, plenum,

plug to plug, blue: UZPPBU

Cat. 6, plenum,

plug to plug, blue: UPPBU*

PanZone® Solid STP Patch Cords**

Cat. 6A, plenum,

plug to plug, blue: SAPPBU*

Power Strips 19" Horizontal

P12B01M 15 A: 20 A: P12B19M

Mini-Com® Ultimate ID® Modular Patch Panels

UICMPP24BLY 24-port: 48-port: **UICMPP48BLY**

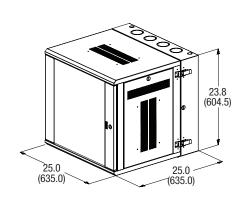
Replace ^ with W for windowed doors or P for perforated doors.

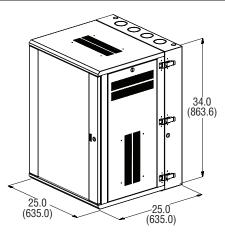
*Zone cords are available in 10 to 100 ft. lengths in 5 ft. increments. And 100 to 150 ft. lengths in 10 ft. increments.

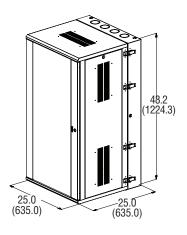
**Plug to Plug versions are listed. Jack to Plug and Jack to Jack options are also available.

PanZone® Wall Mount Cabinet

Part Number	Number of Rack Units	Depth In. (mm)	Load Rating Lbs. (kg)	Door
PZWMC12W	12	25 (635)	250 (113.4)	Windowed
PZWMC12P				Perforated
PZWMC1230W		30 (762)		Windowed
PZWMC1230P				Perforated
PZWMC18W	18	25 (635)	300 (136.1)	Windowed
PZWMC1830P				Perforated
PZWMC1830W		30 (762)		Windowed
PZWMC1830P				Perforated
PZWMC26W	26	25 (635)	350 (158.8)	Windowed
PZWMC26P				Perforated
PZWMC2630W		30 (762)		Windowed
PZWMC2630P				Perforated







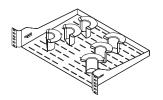
PZWMC12W - Wall Mount Cabinet with windowed door

PZWMC18W - Wall Mount Cabinet with windowed door


PZWMC26W - Wall Mount Cabinet with windowed door

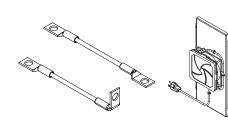
PanZone® Wall Mount Cabinet Cable Management Options and Accessories











PZWMC-CL Combination Lock

PZCHSM2 Horizontal Slack Manager, 2 RU

PZBR4 4" Bend Radius Post Kit

PZWMC**RR Rear Equipment Rail Kit

PZWMCGK Grounding Kit

PZCFK Fan Kit

**12, 18, or 26 to align with Wall Mount Cabinet size. Dimensions are in inches. [Dimensions in parenthesis are metric]

WORLDWIDE SUBSIDIARIES AND SALES OFFICES

PANDUIT US/CANADA Phone: 800.777.3300 PANDUIT EUROPE LTD. London, UK Phone: 44.20.8601.7200 PANDUIT SINGAPORE PTE. LTD. Republic of Singapore Phone: 65.6305.7575 PANDUIT JAPAN Tokyo, Japan Phone: 81.3.6863.6000 PANDUIT LATIN AMERICA Guadalajara, Mexico Phone: 52.33.3777.6000 PANDUIT AUSTRALIA PTY. LTD. Victoria, Australia Phone: 61.3.9794.9020

For a copy of Panduit product warranties, log on to www.panduit.com/warranty

For more information

Visit us at www.panduit.com

Contact Customer Service by email: cs@panduit.com or by phone: 800.777.3300

© 2020 Panduit Corp. ALL RIGHTS RESERVED. ZCSP31--WW-ENG 2/2020

