# **BQ2 Series**

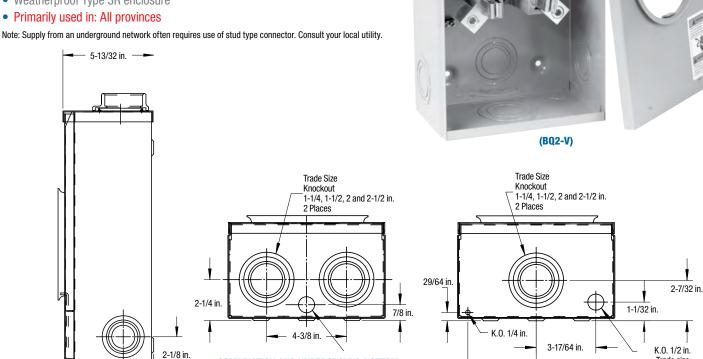
### 200 A 600 V; Standard Enclosure

#### **Product Specifications**

- Conductor range: 6 AWG-250 kcmil
- · Aluminum tunnel type connectors for both load and line sides
- · For overhead, underground and combination overhead/underground
- Supplied with screw type ring
- · Weatherproof Type 3R enclosure
- · Primarily used in: All provinces

**-**1-13/16 in.

5-5/16 in.



3-3/4 in.

**OVERHEAD BOTTOM** 

Cat. No	Description	D	Dimensions (in.)			t Each			
Gat. NO	Description	H	W	D	lb.	kg			
4 JAW									
BQ2-V	Overhead, hub opening								
BQ2-1 1/2 V	Overhead, hub opening c/w 1-1/2 in. hub		0.47/04						
BQ2-2V	Overhead, hub opening c/w 2 in. hub								
BQ2-TV	Underground	15-5/8		5-13/32	12	5.4			
BQ2-TCV	Combination, overhead-underground	10-0/6	8-47/64	J-13/32	12				
BQ2-22VNH	Overhead, twin hub opening								
BQ2-22V	Overhead, twin hub opening c/w 2 in. hubs								
BQ2-2VR	Overhead, twin hub opening c/w 2 in. hub for B.C								
<b>FACTORY INSTAL</b>	LED ACCESSORIES								
Include: -GN	Ground lug on neutral								
-5	5th jaw standard capacity								
-6	5 <sup>th</sup> jaw full capacity, 6 o'clock position								

**COMBINATION AND UNDERGROUND BOTTOM** 

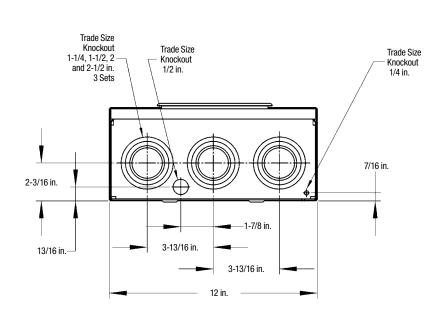


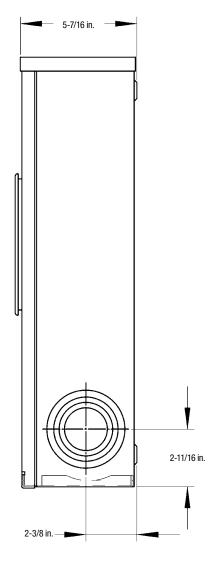
### **BP2-TV**

### 200 A 600 V; Standard Enclosure

### **Product Specifications**

- Conductor range: 6 AWG-250 kcmil
- Aluminum tunnel type connectors for both load and line sides
- For underground service only
- Supplied with screw type ring
- Weatherproof Type 3R enclosure
- Primarily used in: Ontario







Cat. No.	Description	Dimensions (in.)			Weight Each	
		Н	W	D	lb.	kg
BP2-TV	Underground	20	12	5-7/16	16.5	7.48



# **BS2 Series**

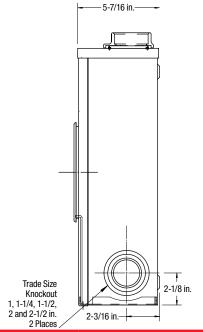
### 200 A 600 V; Oversize Enclosure

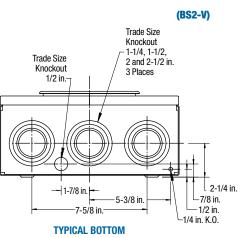
### **Product Specifications**

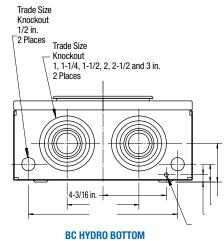
- Conductor range: 6 AWG-250 kcmil
- · Aluminum tunnel type connectors for both load and line sides
- For overhead, underground and combination overhead/underground
- Supplied with screw type ring
- · Weatherproof Type 3R enclosure
- Primarily used in: B.C., AB, Sask., Man., Ont., N.S.
- \* May be use in all regions

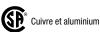
NOTE: Supply from an underground network often requires use of stud type connector. Consult your local utility.











Cat. No.	Description	Dimensions (in.)			Weight Each	
Gal. No.	Description	Н	W	D	lb.	kg
4 JAW						
BS2-V	Overhead, hub opening					
BS2-1 1/2 V	Overhead, hub opening c/w 1-1/2 in. hub		12			
BS2-2V	Overhead, hub opening c/w 2 in. hub	17 1/0				
BS2-TV	Underground	17-1/8				
BS2-TCV	Combination, overhead-underground			5-7/16	14	6.3
BS2-TCVBC	Combination overhead-underground for British Columbia only		12	3-7/10	14	
BS2-TCVFA*	Combination OH and UG (Fortis Alberta approved) c/w 350 kcmil lug	27-7/16				
BS2-22VNH	Overhead, twin hub opening					
BS2-22V	Overhead, twin hub opening c/w 2 in. hubs	17-1/8				
BS2-9-14V	Overhead, hub opening c/w 5th jaw, 9 o'clock & insulated neutral					
<b>FACTORY INSTAI</b>	LLED ACCESSORIES					
Include: -5	5 <sup>th</sup> jaw, standard capacity, 9 o'clock position					
-6	5 <sup>th</sup> jaw, full capacity, 6 o'clock position					
-9	5 <sup>th</sup> jaw, full capacity, 9 o'clock position					
-IN	Insulated neutral					

-GN

Ground lug on neutral

(BS2-TCV-KIT2U)

Trade Size

Knockout 1/2 in.



Trade Size Knockout 1-1/4, 1-1/2, 2 and 2-1/2 in.

3 Places

5-3/8 in.

**TYPICAL BOTTOM** 

# **BS2 Series Kit**

### 200 A 600 V; Oversize Enclosure with PVC Accessories

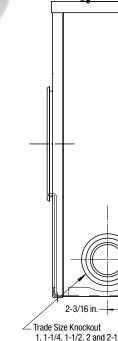
### **Product Specifications**

- · Conductor range: 6 AWG-250 kcmil
- Aluminum tunnel type connectors for both load and line sides
- For overhead, underground and combination

5-7/16 in. —

- · Supplied with screw type ring
- Weatherproof Type 3R enclosure
- · Primarily used in: Ontario only

Note: Supply from an underground network often requires use of stud type connector. Consult your local utility.



1, 1-1/4, 1-1/2, 2 and 2-1/2 in. 2 Places



2-1/8 in.

Approved for copper or aluminum

Cat. No.	Description	Qty.
KIT	Description	qty.
BS2-TCV-KIT2U	Kit – Meter socket with PVC accessories	
Consists of		
BS2-TCV	200 A meter socket	
E943J	2 in. terminal adaptor	1
E986J	2 in. LB access fitting	
E995J	2 in. meter offsets	0
E997JC	2 in. clamps	2
UA9AJCB-CTN	2 in. elbow 90 degree	1
CI1716	2 in. nut	3
PH20	2 in. hub	1

2-1/4 in. -7/8 in.

1/2 in. -1/4 in. K.O.



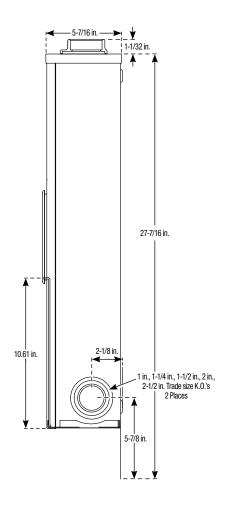
## **BS2-TCVFA**

### 200 A, 120/240; Single Phase Service

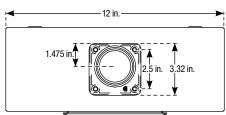
### **Product Specifications**

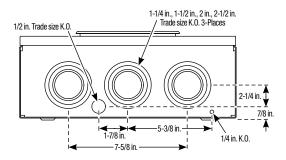
- Line: #6 AWG to 350 kcmil, Load 2 x #6 AWG 4/0
- Tunnel type connectors for both load and line sides
- For underground and above ground service
- Weatherproof Type 3R enclosure
- · Designed and manufactured in Canada
- Primarily used in: All provinces

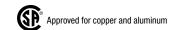
Application: When distance is a factor larger conductors require larger connectors.











Cat. No.	Description	Di	mensions (i	Weight Each		
		Н	W	D	lb.	kg
4 JAW						
BS2-TCVFA	Combination overhead and underground 200 A service		12	5-7/16	14	6.3



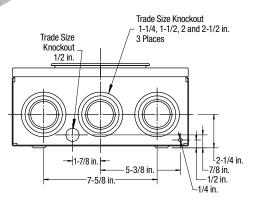


## **BS2L Series**

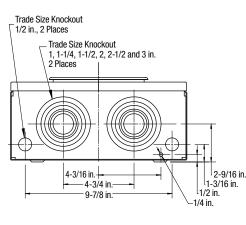
## 200 A 600 V; Oversize Enclosure Lay-In Lug

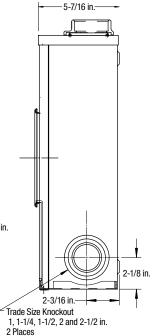
#### **Product Specifications**

- Same as BS2 Series with the exception that lay-in type connectors are provided
- Conductor range: 6 AWG-250 kcmil
- Aluminum lay-in type connectors for both load and line sides
- For overhead, underground and combination overhead/underground
- Supplied with screw type ring
- Weatherproof Type 3R enclosure
- Primarily used in: B.C., Ont.



**TYPICAL BOTTOM** 





**BC HYDRO BOTTOM** 

Cat. No.	Description	Dimensions (in.)			Weigh	nt Each
Gal. NO.	Description	Н	W	D	lb.	kg
4 JAW						
BS2L-V	200 A overhead with lay-in lugs					
BS2L-TV	200 A underground with lay-in lugs				16	7.2
BS2L-TCV	200 A over/under combination with lay-in lugs	17-1/8	12	5-7/16		
BS2L-TCVBCR	200 A over/under combination with lay-in lugs (BC)				10	1.2
BS2L-WTCV	200 A over/under combination water heater lugs					
BS2L-WTCVNY	200 A over/under combination with water heater lugs and North York assembly					
FACTORY INSTALLE	ED ACCESSORIES					
Include: -5	5 <sup>th</sup> jaw standard capacity					
-6	5 <sup>th</sup> jaw full capacity, 6 o'clock position					
-9	5 <sup>th</sup> jaw full capacity, 9 o'clock position					
-IN	Insulated neutral					
-NY	North York assembly					
-W	Water heater lugs					

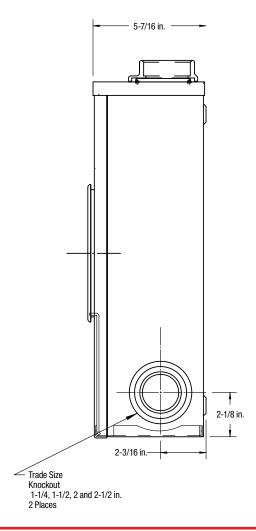


# **BS2M Series**

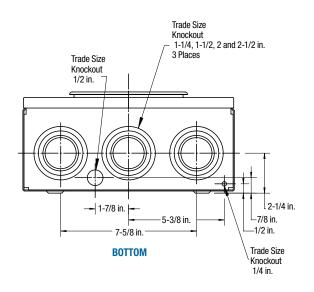
# 200 A 600 V; Oversize Enclosure, Subfeed on Load Side

#### **Product Specifications**

- Conductor range: Line: 6 AWG-250 kcmil, Load: 12-1/0 AWG
- · Aluminum tunnel type connector for line side
- For overhead service only
- Dual lug subfeed for load side
- Supplied with screw type ring
- Weatherproof Type 3R enclosure
- · Primarily used in: All provinces







Cat. No.	Description	Di	imensions (i	Weight Each		
		Н	W	D	lb.	kg
4 JAW						
BS2M-V	Overhead, hub opening	17-1/8	12	5-7/16	15	6.8

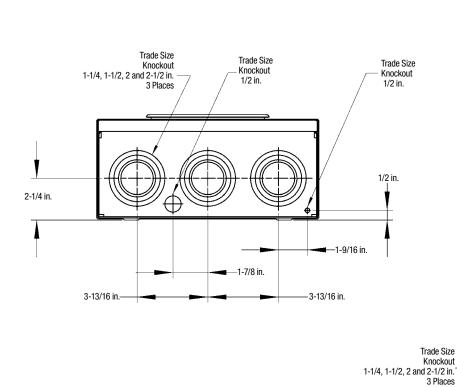


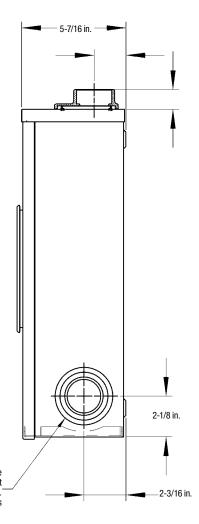
## **BS4M**

# 200 A 600 V; Oversize Enclosure, Subfeed on Load Side

#### **Product Specifications**

- Conductor range: Line: 6 AWG-250 kcmil Load: 6-4/0 AWG
- Aluminum tunnel type connectors for both line and load sides
- For overhead service only
- Dual lug subfeed connectors for load side
- Weatherproof Type 3R enclosure
- · Primarily used in: Manitoba







Cat. No.	Description	D	imensions (iı	Weight Each		
	Description	Н	W	D	lb.	kg
BS4M-V	Overhead hub opening	17	12	5-7/16	14.95	6.75



# **MO2 Series**

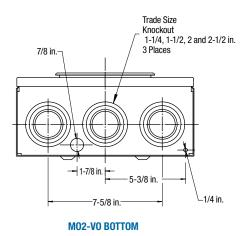
### 200 A 600 V; Underground Only

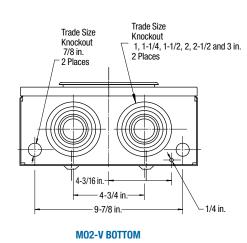
### **Product Specifications**

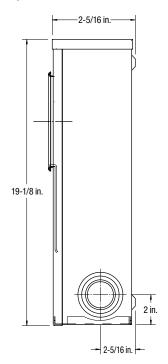
- Conductor Range: Line: Single 1/2 in. studs to accommodate compression lugs 350 kcmil max. (supplied by utility), Load: 6 AWG-250 kcmil
- For underground service only
- · Aluminum tunnel type connectors for load side, 1/2 in. studs on line side
- Supplied with screw type ring
- · Weatherproof Type 3R enclosure
- · Primarily used in: Sask., Man., Ont., Que.



(M02-V)







Approved for copper or aluminum

Cat. No.	Description	Dimensions (in.)			Weight Each	
	Description		W	D	lb.	kg
4 JAW						
M02-V	Underground 1/2 in. studs					
M02-V0	Underground 1/2 in. studs for Ontario	19-1/8 12		5-9/16	18	8.1
MO2MB-V	Underground 4/0 for Manitoba					
<b>FACTORY-INSTALLED</b>	ACCESSORIES					
Include: -W	Water heater lugs					
-M	2/0 AWG subfeed on load side					

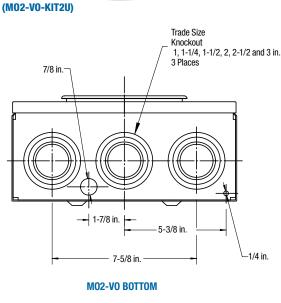


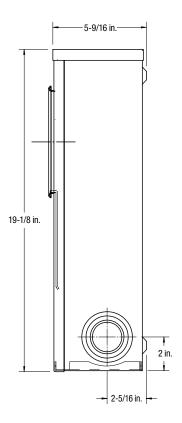
# **MO2 Series Kit**

# 200 A 600 V; Underground Only with PVC Accessories

#### **Product Specifications**

- Conductor range: Line: Single 1/2 in. studs to accommodate compression lugs (supplied by utility), Load: 6 AWG-250 kcmil
- For underground service only
- · Aluminum tunnel type connectors for load side
- · Supplied with screw type ring
- Weatherproof Type 3R enclosure
- Primarily used in: Ontario Only





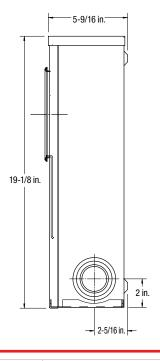
Cat. No.	Description	Qty.
KIT		
M02-V0-KIT2U	Kit – Meter socket with PVC accessories	
Consists of		
M02-V0	200 A Meter Socket	1
CI1716	2 in. Locknut	3
E943J	2 in. Male Adaptor	1
E977JC	2 in. Pipe Strap	2
E986J	2 in. Conduit Bodies – LB Type	1
E995J	2 in. Meter Offsets	2
UA9AJCB-UPC	2 in. 90° Elbow	1

# **MO2 Series Kit**

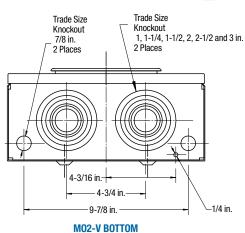
# 200 A 600 V; Underground Only with PVC Accessories

### **Product Specifications**

- Conductor range: Line: Single 1/2 in. studs to accommodate compression lugs (supplied by utility), Load: 6 AWG-250 kcmil
- For underground service only
- Aluminum tunnel type connectors for load side, 1/2 in. studs on line side
- Supplied with screw type ring
- Weatherproof Type 3R enclosure
- Primarily used in: Quebec Only







Cat. No.	Description	Qty.
KIT		
M02-V-KIT1-1/4U	Meter socket with PVC accessories	
Consists of		
M02-V	200 A Meter Socket	4
CE942RL	3 in. PVC/DB2 Adaptor	'
CI1710	1-1/4 in. nut	2
CI1724	3 in. nut	4
CI-DUCT-1	Duct Seal	'
E943G	1-1/4 in. Male Adaptor	2
E943L	3 in. Male Adaptor	
E945L	3 in. Expansion Fitting	
E977GC	1-1/4 in. Pipe Strap	4
E977LC-CAR	3 in. Pipe Strap	
E986G	1-1/4 in. Conduit Bodies – LB Type	
UA9AGCB-UPC	1-1/4 in. 90° Elbow	

Cat. No.	Description	Qty.
KIT		
MO2-V-KIT2U	Meter socket with PVC accessories	
Consists of		
M02-V	200 A Meter Socket	1
CE942RL	3 in. PVC/DB2 Adaptor	ľ
CI1716	2 in. nut	2
CI1724	3 in. nut	1
CI-DUCT-1	Duct Seal	· ·
E943J	2 in. Male Adaptor	2
E943L	3 in. Male Adaptor	
E945L	3 in. Expansion Fitting	
E977JC	2 in. Pipe Strap	1
E977LC-CAR	3 in. Pipe Strap	
E986J	2 in. Conduit Bodies – LB Type	
UA9AJCB-UPC	2 in. 90º Elbow	