ExpressTray®

Steel Wire Basket Tray

Straight Sections 2 in. Deep U-Profile

Fast connection system, low profile for confined spaces

The 2 in. deep U-profile is ideally suited for light- to medium-duty commercial and industrial applications where space is at a premium. Choose the QuikLok[™] fast connection profile for installations requiring long runs of straight cable tray lengths.

Description

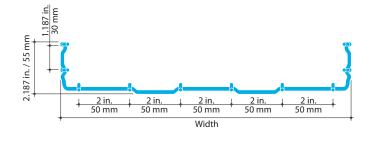
- Welded, wire-mesh cable management system made of high strength steel wire
- Standard tray length is 10 feet nominal (3 meters actual)
- Mesh measurement of 2 in. x 4 in. (50 x 102 mm) is standard for all widths of tray
- Eight (8) tray widths available ranging from 4 in. to 24 in. (102 to 610 mm)
- Electro-galvanized, hot-dipped galvanized, stainless steel (304 and 316) finishes available
- Temperature range -45°C (-49°F) to 150°C (302°F)
- For loading data, refer to the tables on pages C55 and C56

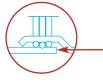
Applications

Long, straight runs requiring connection of many tray lengths. Network cabling, wiring closets, fiber-to-desktop applications and more, the 2 in. profile is often used in suspended ceiling plenum areas and under computer room flooring.









The 1/4 in. extension on the longtitudinal wires of QuikLokTM tray profiles ensures that tray splices are strong and secure. When cutting lengths of QuikLokTM wire basket tray, leave a 1/4 in. extension on longitudinal wires.

Note: To ensure electrical continuity, the Blackburn[®] **GPT-2** grounding connnector (see p. C30) and ground wire **MUST** be used in all QuikLok[™] Series tray applications.

		WIRE COUNT	
Width in.	Width mm		
4	100	lj	
6	150	1	
8	200	lj	
12	300	1	
16	400	1,,	
18	450	1,,	
20	500	1	
24	600	l l	



Steel Wire Basket Tray

Straight Sections

2 in. Deep U-Profile

Features

- QuikLok[™] Connection
- locks lengths of tray together in seconds with no hardware or tools required
 Low profile
- provides flexibility in confined spaces
- User-friendly installs in less time than conventional tray with no complex layouts, a minimum of tools and less wasted material
- Wide range of tray widths 4 in. to 24 in. widths accommodate as many or as few cables as required 2 in. (52 or 102 much size)
- 2 in. x 4 in. (50 x 102 mm) mesh size allows cables to be routed in or out without cutting wires
 Open design

Catalogue numbers in **bold** are the current fast movers.

continuous airflow prevents overheating and the build-up of dust and contaminants

• Chamfered side edge

minimizes risk of injury for installer and damage to cables during installation

* Minimum order quantities may apply. Please contact your inside sales representatives for further details.

Indoor applications Outdoor installations exposed to corrosion accelerators, indoor applications requiring more corrosion protection.

Applications requiring the maximum corrosion protection, both indoor and outdoor.

ELECTRO-GALVANIZED HOT-DIPPED GALVANIZED STAINLESS STEEL (TYPE 304) STAINLESS STEEL (TYPE 316) Wire Wire Weight Weight Wire Wire Weight Weight Wire Weight Weight Wire Wire Wire Weight Weight Cat. No. Cat. No. Cat. No. Cat. No. kg/m lb./ft. lb./ft. ø mm lb./ft. lb./ft. ø mm kg/m ø in. ø in. ø in. kg/m ø in. kg/m ø mm ø mm 1ETQ 2004SE10 ¹ETQ 2004SH10 1*ETQ 2004SS10 0.15 0.75 ETQ 2004S610 0.15 3.9 0.50 0.75 0.15 3.9 0.48 0.71 3.9 0.50 0.15 3.9 0.81 1.20 ¹ETQ 2006SH10 0.15 1ETO 2006SE10 0.15 0.58 0.86 0.60 0.90 1*ETQ 2006SS10 0.15 0.59 0.88 1ETO 2006S610 3.9 3.9 3.9 0.15 3.9 0.97 1.44 0.73 1.09 0.70 1.04 1*ETQ 2008SS10 0.15 0.65 0.97 ETQ 2008SE10 0.15 3.9 ¹ETQ 2008SH10 0.15 3.9 3.9 ETQ 2008S610 0.15 3.9 1.12 1.67 ET0 2012SE10 0.19 4.8 1.34 2.00 ETQ 2012SH10 0.19 4.8 1.35 2.01 1*ETQ 2012SS10 0.19 4.8 1.34 2.00 ETO 2012S610 0.19 4.8 1.44 2.14 1*ETQ 2016SS10 0.19 1*ETQ 2016S610 0.19 ETQ 2016SE10 2.44 ETQ 2016SH10 1.64 2.44 1.63 2.43 0.19 4.8 1.64 0.19 4.8 4.8 4.8 1.75 2.61 2.47 2.71 FT0 2018SF10 0.19 4.8 1.62 2.41 ETQ 2018SH10 0.19 4.8 1.67 2.48 1*ETQ 2018SS10 0.19 4.8 1.66 ^{1*}ETQ 2018S610 0.19 4.8 1.82 ETQ 2020SE10 0.19 4.8 1.93 2.87 ETQ 2020SH10 0.19 4.8 1.93 2.88 1*ETQ 2020SS10 0.19 4.8 1.93 2.87 1*ETQ 2020S610 0.19 4.8 2.07 3.08 1*ETQ 2024SS10 0.19 3.31 1*ETQ 2024S610 0.19 FT0 2024SF10 2.22 3.30 ETQ 2024SH10 0.19 3.32 0.19 4.8 4.8 2.23 4.8 2.22 4.8 2.24 3.34 1 Not UL Listed







Steel Wire Basket Tray

Straight Sections 4 in. Deep U-Profile



The 4 in. deep U-profile is ideally suited for light- to medium-duty commercial and industrial applications where more load capacity is required. The higher profile securely contains bulky cables, reducing the risk of cables falling out of heavily loaded trays. Choose the QuikLok™ fast connection profile for installations requiring long runs of straight cable tray lengths.

Description

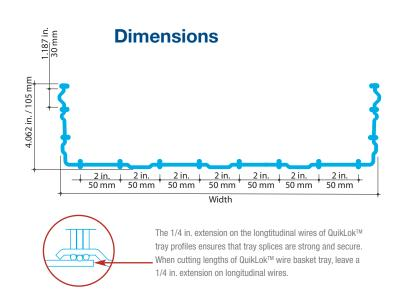
- Welded, wire-mesh cable management system made of high strength steel wire
- Standard tray length is 10 feet nominal (3 meters actual)
- Mesh measurement of 2 in. x 4 in. (50 x 102 mm) is standard for all widths of tray
- Eight (8) tray widths available ranging from 4 in. to 24 in. (102 to 610 mm)
- Electro-galvanized, hot-dipped galvanized, stainless steel (304 and 316) finishes available
- Temperature range -45°C (-49°F) to 150°C (302°F)
- For loading data, refer to the tables on pages C55 and C56

Applications

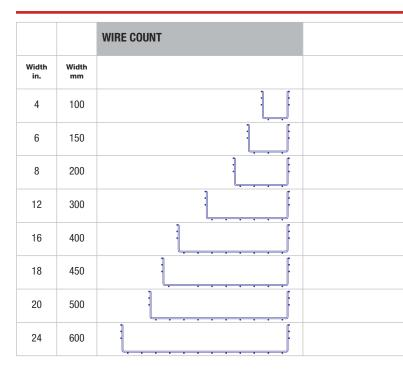
Long, straight runs requiring connection of many tray lengths.

Network cabling, wiring closets, fiber-to-desktop applications and more, this tray profile can be installed in suspended ceiling plenum areas and under computer room flooring. It is often used to route cables on main runs in combination with the 2 in. U-profile for branch runs.





Note: To ensure electrical continuity, the Blackburn[®] **GPT-2** grounding connnector (see p. C30) and ground wire **MUST** be used in all QuikLok[™] Series tray applications.







Steel Wire Basket Tray

Straight Sections Steel Wire Basket Tray

Features

- QuikLok[™] Connection
- locks lengths of tray together in seconds with no hardware or tools required **Higher profile**

enhances loading capacity, increases strength for more demanding applications and prevents cable fallout

- User-friendly installs in less time than conventional tray with no complex layouts, a minimum of tools and less wasted material
- Wide range of tray widths

 4 in. to 24 in. widths accommodate as many or as few cables as required
 2 in. x 4 in. (50 x 102 mm) mesh size
- allows cables to be routed in or out without cutting wires
 Onen design
 - Open design continuous airflow prevents overheating and the build-up of dust and contaminants
- Chamfered side edge

minimizes risk of injury for installer and damage to cables during installation

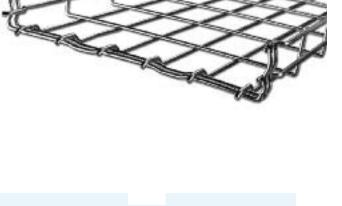
Indoor applications Outdoor installations exposed to corrosion accelerators, indoor applications requiring more corrosion protection.

Applications requiring the maximum corrosion protection, both indoor and outdoor.

ELECTRO-GA	IZED			HOT-DIPPED GALVANIZED					STAINLESS S	STAINLESS STEEL (TYPE 316)									
 Cat. No.			Weight Ib./ft.	Weight kg/m	Cat. No.			Weight Ib./ft.	Weight kg/m	Cat. No.	Wire ø in.		Weight Ib./ft.	Weight kg/m	Cat. No.			Weight Ib./ft.	
¹ ETQ 4004SE10	0.15	3.9	0.67	1.00	¹ ETQ 4004SH10	0.15	3.9	0.70	1.04	¹ ETQ 4004SS10	0.15	3.9	0.68	1.01	¹ ETQ 4004S610	0.15	3.9	0.68	1.01
¹ ETQ 4006SE10	0.15	3.9	0.79	1.17	¹ ETQ 4006SH10	0.15	3.9	0.81	1.20	¹ ETQ 4006SS10	0.15	3.9	0.83	1.23	¹ ETQ 4006S610	0.15	3.9	0.83	1.23
 ETQ 4008SE10	0.15	3.9	1.31	1.95	ETQ 4008SH10	0.19	4.8	1.35	2.01	¹ ETQ 4008SS10	0.19	4.8	1.32	1.96	¹ ETQ 4008S610	0.19	4.8	1.32	1.96
ETQ 4012SE10	0.19	4.8	1.59	2.37	ETQ 4012SH10	0.19	4.8	1.64	2.44	¹ ETQ 4012SS10	0.19	4.8	1.59	2.37	¹ ETQ 4012S610	0.19	4.8	1.59	2.37
ETQ 4016SE10	0.19	4.8	1.87	2.78	ETQ 4016SH10	0.19	4.8	1.94	2.88	ETQ 4016SS10	0.19	4.8	1.87	2.78	¹ ETQ 4016S610	0.19	4.8	1.87	2.78
ETQ 4018SE10	0.19	4.8	2.02	3.00	ETQ 4018SH10	0.19	4.8	2.08	3.10	¹ ETQ 4018SS10	0.19	4.8	2.02	3.00	¹ ETQ 4018S610	0.19	4.8	2.02	3.00
ETQ 4020SE10	0.19	4.8	2.14	3.19	ETQ 4020SH10	0.19	4.8	2.24	3.33	¹ ETQ 4020SS10	0.19	4.8	2.14	3.19	¹ ETQ 4020S610	0.19	4.8	2.14	3.19
 ETQ 4024SE10	0.19	4.8	2.41	3.59	ETQ 4024SH10	0.19	4.8	2.49	3.70	¹ ETQ 4024SS10	0.19	4.8	2.41	3.59	¹ ETQ 4024S610	0.19	4.8	2.41	3.59









ExpressTray®

Steel Wire Basket Tray

Straight Sections 6 in. Deep U-Profile

High profile for heavier loads

The 6 in. deep U-profile ExpressTray[®] is ideally suited for light- to medium-duty applications where more load capacity is required. The higher profile securely contains bulky cables, reducing the risk of cables falling out of heavily loaded trays.



Description

- Welded wire-mesh, cable management system made of high mechanical strength steel wire
- Standard tray length is 10 feet nominal (3 meters actual)
- Mesh measurement of 2 in. x 4 in. (50 x 102 mm) is standard for all widths of tray
- Four (4) tray widths available ranging from 12 in., 18 in., 20 in. and 24 in. (305, 457, 508 and 610 mm)
- Electro-galvanized, hot-dipped galvanized
- Temperature range -45°C (-49°F) to 150°C (302°F)

C

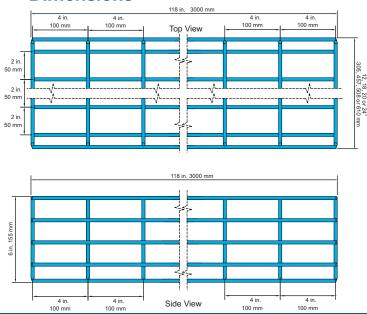
• For loading data, refer to the tables on pages C55 and C56

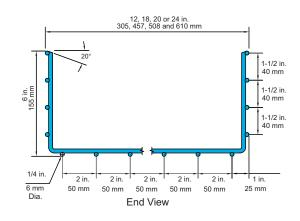
Applications

Network cabling, wiring closets, fiber-to-desktop applications and more, this tray profile can be installed in suspended ceiling plenum areas and under computer room flooring and is often used to route cables on main runs in combination with the 2 in. and 4 in. U-profile for branch runs.



Dimensions







Steel Wire Basket Tray

Straight Sections

Steel Wire Basket Tray

Features

- Higher profile enhances loading capacity, increases strength for more demanding applications, and prevents cable fallout
- User-friendly installs in less time than conventional tray with no complex layouts, a minimum of tools and less wasted material
- Wide range of tray widths

 12 in., 18 in., 20 in. and 24 in. (305, 457, 508 and 610 mm)
 widths accommodate as many or as few cables as required
- 2 in. x 4 in. (50 x 102 mm) mesh size allows cables to be routed in or out without cutting wires
- Open design continuous airflow prevents overheating and the build-up of dust and contaminants
- Chamfered side edge
 minimizes risk of injury for installer
 and damage to cables during installation

Indoor applications Outdoor installations exposed to corrosion accelerators, indoor applications requiring more corrosion protection.

		WIRE COUNT	ELECTRO-GA		HOT-DIPPED GALVANIZED							
Width in.	Width mm		Cat. No.			Weight Ib./ft.	Weight kg/m	Cat. No.			Weight Ib./ft.	Weight kg/m
12	300		ETU 6012SE10	0.25	6.4	3.36	5.04	ETU 6012SH10	0.25	6.4	3.66	5.49
18	450		ETU 6018SE10	0.25	6.4	4.12	6.18	ETU 6018SH10	0.25	6.4	4.49	6.74
20	500		ETU 6020SE10	0.25	6.4	4.37	6.56	ETU 6020SH10	0.25	6.4	4.76	7.14
24	600		ETU 6024SE10	0.25	6.4	4.88	7.32	ETU 6024SH10	0.25	6.4	5.32	7.98

Note:

Splices: Brackets:

Clamps and Clips:

Universal Splices (page C14) and adjustable splices (page C15) will function on the 6 in. Deep U-Profile. Due to the extreme wire size and load ratings of the 6 in. Deep U-Profile, Tablok™ system brackets will not function on the 6 in. Deep U-Profile. The suggested method to support this profile is Superstrut Metal Framing Channel (page C27). For horizontal applications, the 6 in. Deep U-Profile tray can be clipped to strut using the "Bat" Clip (page C31) or the universal clamp (page C25). For vertical applications, the universal clamp (page C25) should be used to attach the

6 in. Deep U-Profile to the strut (using a bolt and spring-nut).



ExpressTray®

Steel Wire Basket Tray

Straight Sections 2-1/2 in. Deep C-Profile

High strength for demanding applications

The 2-1/2 in. C-profile is ideally suited for more demanding applications that require high strength and cable protection in a lower profile. The additional rigidity offered by the C-profile makes possible dual-purpose installations such as installing power and communications cabling in one main run.

Description

- Welded wire-mesh, cable management system made of high mechanical strength steel wire
- Standard tray length is 10 feet nominal (3 meters actual)
- Mesh measurement varies according to tray width. Refer to dimensions below
- Five (5) tray widths available ranging from 2 in. to 16 in. (50 to 406 mm)
- Available in hot-dipped galvanized steel and stainless steel (304)
- Temperature range -45°C (-49°F) to 150°C (302°F)

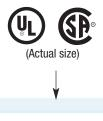
C

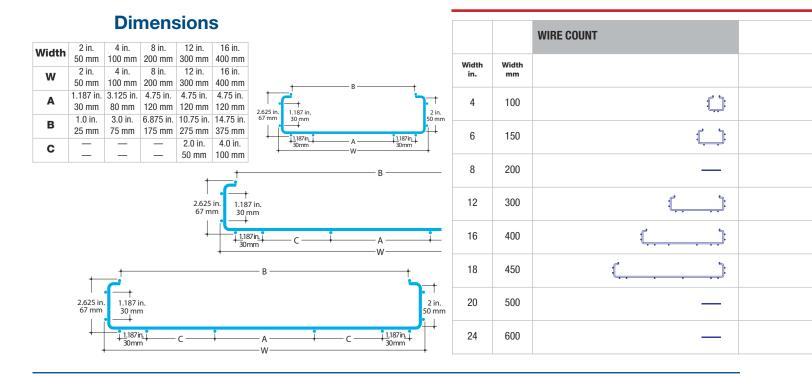
• For loading data, refer to the tables on pages C55 and C56

Applications

Structured cabling for voice, power and data applications in commercial buildings, industrial facilities, manufacturing plants and outdoor installations.

C







Steel Wire Basket Tray

Straight Sections Steel Wire Basket Tray

Features

- Flanged sides increase tray rigidity and strength while providing protection and containment for cables
- **C-profile** offers increased load capacity in a lower profile
- High rigidity and loading capabilities increase potential for multi-use applications and maximize use of space
- User-friendly

installs in less time than conventional tray with no complex layouts, a minimum of tools and less wasted material

- Wide range of tray widths
 2 in. to 16 in. (50 to 406 mm) widths accommodate as many or as few cables as required
- Open design

allows cables to be routed in or out without cutting wires and provides continuous airflow, preventing overheating and the build-up of dust and contaminants

 Chamfered side edge minimizes risk of injury for installer and damage to cables during installation

> This profile is not available in electro-galvanized steel.

Outdoor installations exposed to corrosion accelerators, indoor applications requiring more corrosion protection. Applications requiring the maximum corrosion protection, both indoor and outdoor.

	ELECTRO-GALV/	ANIZE	D			HOT-DIPPED GA			STAINLESS STEEL (TYPE 304)						
	Cat. No.	Wire ø in.	Wire ø mm	Weight lb./ft.	Weight kg/m	Cat. No.	Wire ø in.	Wire ø mm	Weight lb./ft.	Weight kg/m	Cat. No.	Wire ø in.	Wire ø mm	Weight Ib./ft.	Weight kg/m
	_	_	_		_	¹ ETC 2502SH10	0.18	4.5	0.92	1.37	¹ ETC 2502SS10	0.18	4.5	0.84	1.25
	_	_	_		_	¹ ETC 2504SH10	0.18	4.5	1.01	1.50	¹ ETC 2504SS10	0.18	4.5	0.90	1.34
	_	_	_		_	_	_	_		_	_	_	_	_	_
	_	_			_	ETC 2508SH10	0.18	4.5	1.21	1.80	¹ ETC 2508SS10	0.18	4.5	1.22	1.81
	_	_	_		_	ETC 2512SH10	0.18	4.5	1.38	2.05	_	_	_		_
	_	_	_	_	_	ETC 2516SH10	0.18	4.5	1.57	2.34	-	_	_	_	_
	_	_	_	_	_	_	_	_	—	_	-	_	_	_	_
	_	_	_	_	_	_	_	_	_	_	_	_	_	_	_
1 Not III Listed		-					-								

¹ Not UL Listed





