
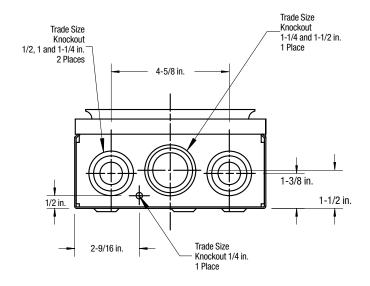
CL Series

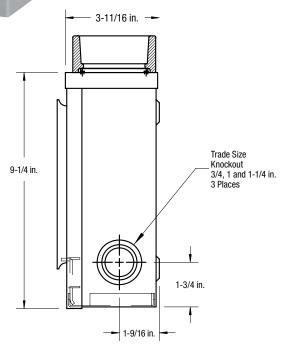
20 A 600 V; Transformer Rated

Product Specifications

- Conductor range: 14-10 AWG
- · Aluminum tunnel type connectors for both load and line sides
- · Circuit closing feature to short out current transformer upon removal of meter
- · For overhead hub opening only
- Supplied with screw type ring
- Weatherproof Type 3R enclosure
- Primarily used in: Sask., Man., Ont., N.B., N.S., P.E.I., Nfld.









Cat. No.	Description	D	Dimensions (in.)			Weight Each	
		Н	W	D	lb.	kg	
4 JAW							
CL4-V	Circuit closing on left side		7-5/8	3-11/16	7	3.1	
CL4-LRV	Circuit closing both left and right sides	9-1/4					
CL4-TV	Circuit closing on left side, no hub opening						
5 JAW							
CL5-V	Circuit closing on left side (Lower right hand jaw is a support only)	9-1/4	7-5/8	3-11/16	7	3.1	
6 JAW							
CL6-LRV	Circuit closing both left and right sides	9-1/4	7-5/8	3-11/16	7	3.1	

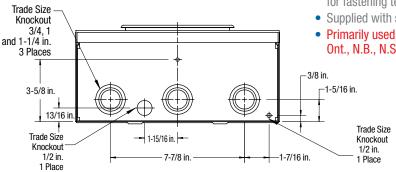


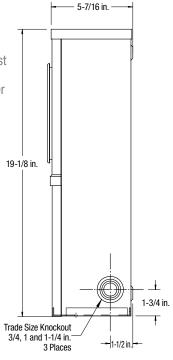
CT Series

20 A 600 V; Transformer Rated c/w Compartment for Test Switch

Product Specifications

- · Conductor range: 14-10 AWG
- Tunnel type connectors for both load and line sides
- For underground service only
- · Meter compartment cover overlaps lower test switch compartment cover; insertion of meter securely holds upper cover in place by means of a catch
- Lower test switch compartment cover securely held by upper cover and a catch
- · A removable mounting bridge is provided for fastening test switch
- Supplied with screw type ring
- · Primarily used in: AB, Sask., Man., Ont., N.B., N.S., P.E.I.







Approved for copper only

Cat. No.	Description	Dimensions (in.)			Weight Each	
Gal. No.		Н	W	D	lb.	kg
4 JAW						
CT104	Unwired unit with test switch provision	19-1/8	11-13/16	5-7/16	16	7.2
5 JAW						
CT105	Unwired unit with test switch provision	19-1/8	11-13/16	5-7/16	16	7.2
8 JAW						
CT108	Unwired unit with test switch provision	19-1/8	11-13/16	5-7/16	18	8.1
13 JAW						
CT113	Unwired unit with test switch provision	19-1/8	11-13/16	5-7/16	19	8.6

Lower test switch compartment cover securely held by upper cover and a out device with an enlarged pad hole (0.375 in. dia.)



Cat. No.	Description	Dimensions (in.)			Weight Each		
		Н	W	D	lb.	kg	
5 JAW							
CT105-L	BC Hydro approved with SWL cover with enlarged padlock hole	19-1/8	11-13/16	5-7/16	16	7.2	
8 JAW							
CT108-L	BC Hydro approved with SWL cover with enlarged padlock hole	19-1/8	11-13/16	5-7/16	18	8.1	
13 JAW							
CT113-L	BC Hydro approved with SWL cover with enlarged padlock hole	19-1/8	11-13/16	5-7/16	19	8.6	



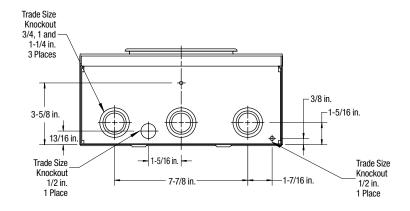


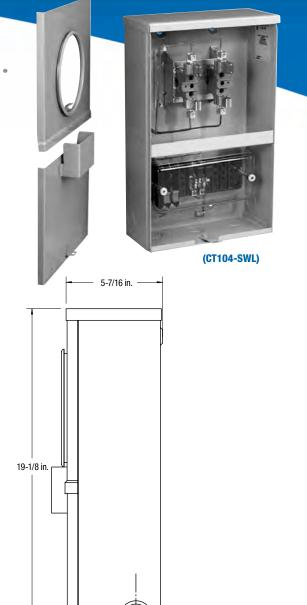
CT-SWL Series

20 A 600 V; Transformer Rated c/w Test Switch

Product Specifications

- Conductor range: 14-10 AWG
- · Tunnel type connectors for both load and line sides
- · For underground service only
- Lower test switch compartment cover securely held by upper cover and a out device with an enlarged pad hole (0.375 in. dia.)
- · Test switch included as part of these models
- · Units are prewired from base to test switch
- Furnished with tamper resistant device for meter ring
- Weatherproof Type 3R enclosure
- Primarily used in: Alberta (CT104-5SWLHQ for Hydro-Québec only)





Cat. No.	Description		Dimensions (in.)			Weight Each	
Gat. No.		Н	W	D	lb.	kg	
4 JAW							
CT104-SWL	Factory prewired unit with lockout device on bottom door				18	8.2	
CT104-6SWL	Factory prewired unit with lockout device on bottom door (Enmax approved) 5th Jaw in 6 o'clock position	19-1/8	11-13/16	5-7/16			
CT104-5SWLHQ	Hydro-Québec approved 20 A current transformer meter socket	18	8-1/4	4-1/2	11	5.4	
6 JAW							
CT106-SWL	Factory prewired unit with lockout device on bottom door	19-1/8	11-13/16	5-7/16	21	9.5	
13 JAW							
CT113-SWL	Factory prewired unit with lockout device on bottom door	19-1/8	11-13/16	5-7/16	21	9.5	



1-3/4 in.

Approved for copper only

--- 1-1/2 in.

Trade Size Knockout 1/2, 3/4, 1 and 1-1/4 in.