# Arrow Hart color coded industrial grade L23-30 locking devices

Project Name:	Prepared By:		
Project Number:	Date:		
Catalog Number:	Type:		



Photography is for reference only.

# **Description**

30A, 3ØY 347/600V/AC, 4-Pole, 5-Wire NEMA L23-30





= Black indicates 347/600 V/AC

Design features for plugs & connectors

- · All nylon construction
- · EPDM gasket seals cord hole from dust and debris
- · Back wire terminal clamps for easy secure wiring
- Individual wiring compartments with tapered channel for easy insertion of wires
- Clear cover over wiring compartments allows easy inspection of wiring terminations
- · Rating printed on side of device
- Largest-in-class grommet size allows for entire cord size range

#### **Design features for receptacles**

- · Rugged glass filled nylon body
- Clearly marked rating, NEMA configuration and approval listings on receptacle face
- One piece brass contacts offer superior performance and minimum heat rise
- · Back and side wiring terminal clamps for easy, secure wiring

#### Design features for flanged inlet & outlet

- All nylon construction
- Mounting holes interchangeable with competitive units
- · Back wire terminal clamps for easy, secure wiring
- Individual wiring compartments with tapered channel for easy insertion of wires

Table 1. NEMA L23-30 Color Coded Industrial Grade Locking Devices

Catalog No.	Description	Amps	Volts	Color
☐ AHCL2330P	Color Coded ultra grip plug, 3-phase	30	347/600	Black & Black
☐ AHCL2330C	Color Coded ultra grip connector, 3-phase	30	347/600	Black & Black
☐ AHCL2330R	Color Coded single receptacle, 3-phase	30	347/600	Black & Black
☐ AHCL2330F0	Color Coded flanged outlet, 3-phase	30	347/600	Black & Black
☐ AHCL2330FI	Color Coded flanged inlet, 3-phase	30	347/600	Black & Black

Table 2. NEMA L23-30 Industrial Grade Flat Locking Devices

Catalog No.	Description	Amps	Volts	Color
☐ AHL2330PF	Ultra grip plug,flat cable, 3-phase	30	347/600	Black
☐ AHL2330CF	Ultra grip connector, flat cable, 3-phase	30	347/600	Black

Powering Business Worldwide

Compliances, specifications and availability are subject to change without notice.

	Project Name:		Prepared By:		
	Project Number:	Date:			
	Catalog Number:	Туре:			

AUCI 2220 C--:--

## **Applications**

The new Eaton Arrow Hart color coded locking devices are designed specifically to improve safety and increase labor savings on the job site. Eaton's color coded locking devices are an industry-first solution that uses the six voltage rating color codes consistent with IEC 60309 standards for plugs, connectors, inlets/outlets and receptacles. Color coded locking devices are available in standard NEMA configurations for 20A and 30A applications. Plugs and connectors are built with a durable nylon shell and body to provide long lasting, dependable service in commercial and industrial environments—their ergonomic design has a comfortable feel, and the double dovetail cord clamps with reversible inserts provide secure cord retention over a full range of cord diameters.

Table 3. Specifications

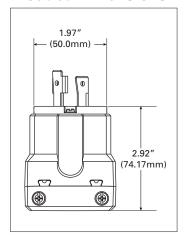
AHCL2330 Series		
Plugs & Connectors	Single Receptacles	Flanged Inlet & Outlet
NEMA L23-30	NEMA L23-30	NEMA L23-30
Back wire	Back & side wire	Back wire
Flammability: Meets UL94 requirements; V2 rated Temperature Rating: -40°C (w/o impact) to 60°C (-40°F to 140°F) -25°C (w/impact) to 60°C (-13°F to 140°F) Except flat cable: -40°C (w/o impact) to 75°C (-40°F to 167°F)	Flammability: Meets UL94 requirements; V0 rated Temperature Rating: -40°C (w/o impact) to 70°C (-40°F to 158°F)	Flammability: Meets UL94 requirements; V2 rated Temperature Rating: -40°C (w/o impact) to 60°C (-40°F to 140°F) -25°C (w/impact) to 60°C (-13°F to 140°F)
Dielectric Voltage: Twice the device rating + 1000V per UL498 Current Interrupting: Yes, at full-rated current Temperature Rise: Max. 30°C (86°F) after 50 cycles of overload at 150% of rated current (DC)	Dielectric Voltage: ≤300V: 2000V, 301-600V: 3000V per UL498 Current Interrupting: Yes, at full-rated current Temperature Rise: Max. 30°C (86°F) after 50 cycles of overload @ 150% of rated current (DC)	Dielectric Voltage: ≤300V: 3000V, 301-600V: 3000V per UL498 Current Interrupting: Yes, at full-rated current Temperature Rise: Max. 30°C (86°F) after 50 cycles of overload @ 150% of rated current (DC)
Terminal Accommodation: #14 - #8 AWG Voltage Ratings: Permanently marked on device	Terminal Accommodation: #14 - #8 AWG Voltage Ratings: Permanently marked on device	Terminal Accommodation: #14 - #8 AWG Voltage Ratings: Permanently marked on device
	Plugs & Connectors  NEMA L23-30  Back wire  Flammability: Meets UL94 requirements; V2 rated Temperature Rating: -40°C (w/o impact) to 60°C (-40°F to 140°F) -25°C (w/impact) to 60°C (-13°F to 140°F) Except flat cable: -40°C (w/o impact) to 75°C (-40°F to 167°F)  Dielectric Voltage: Twice the device rating + 1000V per UL498 Current Interrupting: Yes, at full-rated current Temperature Rise: Max. 30°C (86°F) after 50 cycles of overload at 150% of rated current (DC)	NEMA L23-30  Back wire  Flammability: Meets UL94 requirements; V2 rated Temperature Rating: -40°C (w/o impact) to 60°C (-40°F to 140°F) Except flat cable: -40°C (w/o impact) to 75°C (-40°F to 167°F)  Dielectric Voltage: Twice the device rating + 1000V per UL498  Current Interrupting: Yes, at full-rated current Temperature Rise: Max. 30°C (86°F) after 50 cycles of overload at 150% of rated current (DC)  Terminal Accommodation: #14 - #8 AWG Voltage Ratings: Permanently marked on device  Single Receptacles  NEMA L23-30  NEMA L23-30  Back & side wire  Flammability: Meets UL94 requirements; V0 rated Temperature Rating: -40°C (w/o impact) to 70°C (-40°F to 158°F)  Flammability: Meets UL94 requirements; V0 rated Temperature Rating: -40°C (w/o impact) to 70°C (-40°F to 158°F)  Flammability: Meets UL94 requirements; V0 rated Temperature Rating: -40°C (w/o impact) to 70°C (-40°F to 158°F)  Temperature Rating: -40°C (w/o impact) to 75°C (w/o impact) to 70°C (-40°F to 158°F)  Flammability: Meets UL94 requirements; V0 rated Temperature Rating: -40°C (w/o impact) to 70°C (-40°F to 158°F)  Temperature Rating: -40°C (w/o impact) to 75°C (w/o impact) to 70°C (-40°F to 158°F)  Flammability: Meets UL94 requirements; V0 rated Temperature Rating: -40°C (w/o impact) to 70°C (-40°F to 158°F)  Flammability: Meets UL94 requirements; V0 rated Temperature Rating: -40°C (w/o impact) to 70°C (-40°F to 158°F)  Flammability: Meets UL94 requirements; V0 rated Temperature Rating: -40°C (w/o impact) to 70°C

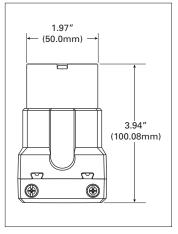
#### Table 4. Materials

Catalog No.	AHCL2330Series		
Device Type	Plugs & Connectors	Single Receptacles	Flanged Inlet & Outlet
NEMA Config	NEMA L23-30	NEMA L23-30	NEMA L23-30
Outer Shell	Nylon	N/A	Nylon
Face	N/A	Glass-filled nylon	N/A
Base	N/A	Glass-filled nylon	N/A
Mounting Strap	N/A	0.050" thick steel, zinc plated	N/A
Interior Body	Nylon	N/A	Nylon
Terminal Retainer	Polycarbonate	N/A	Polycarbonate
Blades	Brass	N/A	0.062" thick brass (inlet only)
Line Contacts	Bronze, tin plated	0.041" thick brass	0.031" thick brass (outlet only)
Terminal Clamps/Plates	Steel, tin plated	0.041" thick brass	Steel
Ground Contact	N/A	0.041" thick brass	N/A
Back Plate	N/A	0.041" thick brass, nickel plated	N/A
Mounting Screws	N/A	Steel, zinc plated	Steel, zinc plated
Terminal Screws	#10-32 brass, zinc plated (neutral screw)	#10-32 brass, nickel plated (neutral screw)	#10-32 brass, nickel plated (neutral screw)
Ground Screw	#10-32 brass (green)	#10-32 brass (green)	#10-32 brass (green)
Assembly Screws	Steel, nickel plated	N/A	Steel, nickel plated
Gasket/Dust Shield	EPDM	N/A	N/A
Cord Clamp Screws	Steel, nickel plated	N/A	N/A
Cord Clamp	Nylon	N/A	N/A

Project Name:	Prepared By:		
Project Number:	Date:		
Catalog Number:	Type:		

## **Product Dimensions**





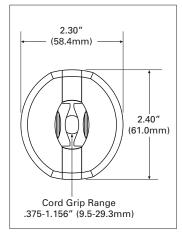


Figure 1. AHCL2330P

Figure 2. AHCL2330C

Figure 3. Base Angle

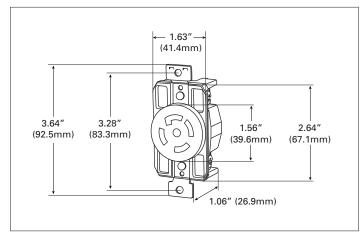


Figure 4. AHCL2330R

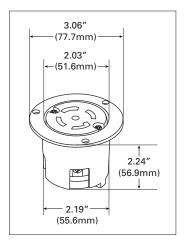


Figure 5. AHCL2330FO

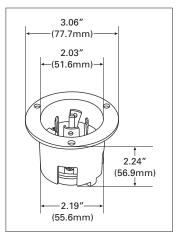


Figure 6. AHCL2330FI

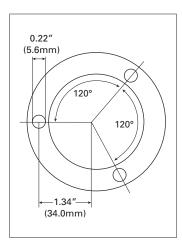


Figure 7. Top View

# Arrow Hart color coded industrial grade L23-30 locking devices

	Project Name:	Prepared By:		
	Project Number:	Date:		
	Catalog Number:	Type:		

## **Certifications & Compliances**

Catalog No.	c(UL)us	(4)	∰-	•	<b>4</b>	NOM 426
AHCL2330P	•			•	•	•
AHL2330PF				•	•	•
AHCL2330C	•			•	•	•
AHL2330CF				•	•	•
AHCL2330R		•	•	•	•	•
AHCL2330F0	•				•	•
AHCL2330FI	•			•	•	•

KEY: ••• culus •• UL •• CSA •• NAFTA •• ROHS •• NOM

Parts are manufactured and designed in accordance with article 4 of the European Union's RoHS2 directive 2011/65/EU

Compliances, specifications and availability are subject to change without notice.

Electrical Sector 203 Cooper Circle Peachtree City, GA 30269 United States Eaton.com Eaton.com/wiringdevices Electrical Sector Canada Operations 5925 McLaughlin Road Mississauga, Ontario, L5R 1B8 Canada EatonCanada.ca Eaton.com/wiringdevices Electrical Sector Mexico Operations Carr. Tlalnepantla -Cuautitlan Km 17.8 s/n Col. Villa Jardin esq. Cerrada 8 de Mayo Cuautitlan, Mexico CP 54800 Mexico Eaton.mx Eaton.com/wiringdevices

Eaton

1000 Eaton Boulevard Cleveland, OH 44122 United States Eaton.com

© 2019 Eaton All Rights Reserved Printed in USA Publication No. TD630058EN February 2019

Eaton is a registered trademark.

All other trademarks are property of their respective owners.

