

A luminaire ideal for a variety of industrial, commercial and residential applications. Installed either indoors or outside, the VPE4-L provides superior light distribution. Intended for applications where moisture and/or dust may be present.

APPLICATIONS:

- Garages .
- Industrial facilities
- Sporting applications
- Subways
- School .

FEATURES AND SPECIFICATIONS

CONSTRUCTION

Housing

- Lightweight, flexible and durable polycarbonate construction makes the luminaire highly impact resistant
- The housing is sealed with a uniform gasket that blocks the ingress of moisture and dust and reinforced snap clips lock the luminaire together
- Row mount aligners molded into housing ends
- Sealed strain relief/cable gland kit included

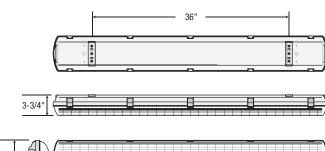
Lens

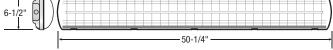
- The UV stabilized polycarbonate lens with LED diffusing pigment is impervious to rust or rot and is unaffected by extreme temperatures

SPECIFICATIONS

- Easy to clean and service
- LED technology for long term energy savings
- Colour consistency (SDCM) is 3 step MacAdam ellipse

DIMENSIONS





- Canopies
- Storage rooms
- Garden centers
- Airports

Driver

- 120-277V or 347V
- 0-10V dimming standard

Ambient temperature


-20°C to +35°C

Mounting

Stainless steel mounting hardware for wall, ceiling or suspended mounting.

COMPLIANCES

- Suitable for damp & wet locations
- IP65
- Meets requirements of ICES-005 issue 4 for class A products
- DLC
- cULus Certified
- cCSAus











65



(<code>Ŷ</code>) LED

WET LOCATION

ICES





Not all products are qualified on the DLC QPL. To view our DLC qualified products, please consult the DLC Qualified Products List at www.designlights.org/search.

OVERVIEW

Light source	LED	
Wattage	30W - 40W	
Lumens	5200lm - 7900lm	
Lm/W	173.3lm/W - 197.5lm/W	
Colour temperature	4000K, 5000K	
CRI	80+	





QUICK SHIP ORDERING GUIDE

Part number	Wattage	Lumens	Voltage	Colour temperature	LM/W	PF	CRI	THD (%)
VPE4-LA3-2/40K	40W	5200	120-277V	4000K	130lm/W	0.95	80+	10
VPE4-LA3-2/50K	40W	5200	120-277V	5000K	130lm/W	0.95	80+	20
VPE4-LA4-2/40K	60W	7900	120-277V	4000K	132lm/W	0.96	80+	7.61
VPE4-LA4-2/50K	60W	7900	120-277V	5000K	132lm/W	0.95	80+	10
VPE4-LA3-8/40K	40W	5200	347V	4000K	130lm/W	0.97	80+	4.21
VPE4-LA3-8/50K	40W	5460	347V	5000K	137lm/W	0.95	80+	10
VPE4-LA4-8/40K	60W	7900	347V	4000K	132lm/W	0.96	80+	10.98
VPE4-LA4-8/50K	60W	8175	347V	5000K	137lm/W	0.95	80+	10

* QUICK SHIP: Product availability is subject to change without notice. Please contact your AimLite customer service representative to confirm inventory levels at time of order.

ORDERING GUIDE

VPE4 -	– L	-	-	/
Series	Lamp type	Lumen package delivered	Voltage	Colour temperature
VPE4	L - LED	A3 - 5200 lumens (40W)	2 - 120-277V	40K - 4000K
		A4 - 7900 lumens (60W)	8- 347V	50K - 5000K

TM21 TABLE - VPE4-LA3

Time (t) at which to estimate lumen maintenance (hours)	50,000
Lumen maintenance at time (t) (%)	75.90%
Calculated L70 (hours)	64,000
Reported L70 (hours)	>36,000


TM21 TABLE - VPE4-LA4

Time (t) at which to estimate lumen maintenance (hours)	50,000
Lumen maintenance at time (t) (%)	75.90%
Calculated L70 (hours)	64,000
Reported L70 (hours)	>36,000

ACCESSORY (order separately)

CAS060-LATCH-SS	Stainless steel latches
-----------------	-------------------------

Comments



All products are subject to change or may be discontinued any time without notice.

AimLite VPE4-L • Rev. 9/5/2018