# PentaFlood Size 5

Page 1 of 2

### **Features**

- One-piece die-cast aluminum housing and lens frame. Lens frame fully gasketed, internally hinged and secured with four captive stainless steel hex-head screws for weatherproofing and leaves both hands free for service. Standard finish is Duraplex II™ bronze electrostatic powder coat, optional colours available.
- Lens is a clear, tempered, shock and heat resistant soda lime glass, permanently sealed with silicone to the lens frame.
- Porcelain, 4kV pulse rated, grip-type Mogul base socket prevents lamp loosening. 5kV for 1000W HPS.
- HID ballast, class H insulation, high power factor, CWA.
- HID lamps are BT/ED/E-56 for Metal Halide, & E-25 for High Pressure Sodium (see note # 3)
- Reflectors come in three standard grade & three specification grade 'PentaLume' distribution options: Standard Grade
  - Square (Standard)
  - Spot (S)
  - Cut-off (C)

### PentaLume Grade

- Wide (PLW)
- Narrow x Wide (PLNW)
- Spot (PLS)
- Available in two mounting configurations:
  - Adjustable Tenon Mount: Die-cast aluminum construction, powder finished same as fixture, with 180° of adjustability. For 2" (2-3/8" OD) pipe or tenon. Includes fully enclosed wiring compartment with access plate.
  - Yoke Mount: Heavy gauge steel, powder finished same as fixture. Supplied standard with 3ft. SOW 16/3 cable.
- EPA: Effective Projected Area: 2.63 ft<sup>2</sup> [0.244m<sup>2</sup>]
- · 3 year limited warranty.

### Available up to 1500W Metal Halide, 1000W High Pressure Sodium





cUL Approved for Wet Locations
Yoke Mount IP65 Tested & Certified

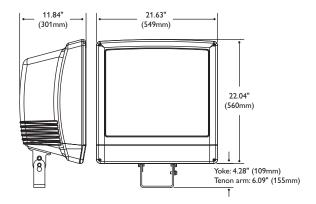
Job Information	Туре:
Job Name:	
Cat. No.:	
Lamp(s):	
Notes:	



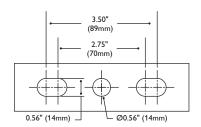
## PentaFlood Size 5

Page 2 of 2

#### **Dimensions**



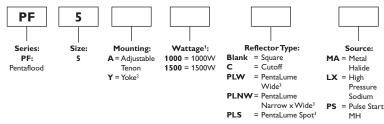
### Yoke Mounting Pattern

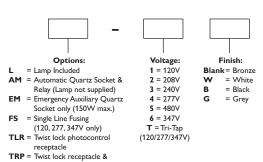


photocontrol PCB = Button Photocontrol (120 or 277V only)

### **Ordering information**

Explanation of catalog number: Example: PF5Y1500SMALTRP-6W





- 1 MA (1000W, 1500W); LX (1000W). 2 Supplied with 3' SOW 16/3 cable.
- 3 PLW, PLNW, PLS reflector styles not available in 1500W MH & require E37 lamp size.

Job Information

Type:



© 2014 Koninklijke Philips N.V. All rights reserved.

Philips reserves the right to make changes in specifications and/or to discontinue any product at any time without notice or obligation and will not be liable for any consequences resulting from the use of this publication.

SD0828 06/14 page 2 of 2 www.philips.com/luminaires Philips Lighting North America Corporation 200 Franklin Square Drive Somerset, NJ 08873 Tel. 855-486-2216

Imported by: Philips Lighting, A division of Philips Electronics Ltd. 281 Hillmount Rd, Markham, ON, Canada L6C 2S3 Tel. 800-668-9008