# **LED dimmable drivers**





Dimming is made easy with our LED Dimmable Driver series. These products will allow you to find just the right amount of light based on the time of day your lighting fixtures are being used.





#### Model

# BT06DIM-IC

6 W dimmable LED hardwire driver

IC

# BT12DIM-IC

12 W dimmable LED hardwire driver

IC RATED

#### BT24DIM-IC

24 W dimmable LED hardwire driver

IC RATED

#### BT36DIM

36 W dimmable LED hardwire driver

#### BT48DIM

48W dimmable LED hardwire driver

#### **Specifications**

Constant voltage mode power supply AC-dimming supply (with TRIAC or ELV dimmer)

Protection: short circuit / Over voltage Integrated junction box for hard wire installation

Fully isolated metal case - Cooling by air convection

2 years warranty

ETL certification

Optimal dimming when used at 50% or more of total load

Input voltage: 100VAC-230VAC, 50/60Hz

Output voltage: 12V DC Load Range: 50% to 100%

Operating temperature:  $-30^{\circ}\text{C}$  to  $45^{\circ}\text{C}$ 

#### Finish

**GR** Grey

# Order example

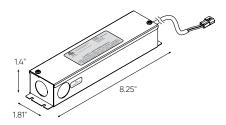
#### BT06DIM-IC

6W dimmable LED hardwire driver

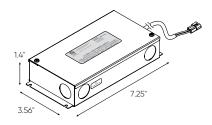
# BT06DIM-IC

# 1.4° 8.25°

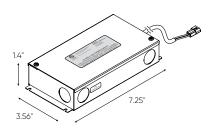
# BT12DIM-IC



# BT24DIM-IC



# BT36DIM



# BT48DIM

