

Project:		Type:
•		31
Drawn by:	Catalogue #:	Date:

# CIRKA - CRK SURFACE MOUNT LED FIXTURE

CIRKA is a LED ceiling and wall surfaced mount utilizing up-to-date LED technology in a lightweight slim housing. It provides highly efficient illumination that is perfectly suited for new surfaced installations solutions. Typical applications include hallways, bathrooms and closets.

## **FEATURES AND SPECIFICATIONS**

#### Construction

#### Housing

Housing comes standard in white with an anti-corrosive paint finish. Screwless magnetic trims available in five color. See accessories table below.

#### Mounting

Surface and ceiling mount.

#### **Applications**

- Residential
- Office
- Commercial
- Hospitality

### • Technical specifications

- Long life LEDs that provide 80+ CRI are available in 3 000 K and 4 000 K color temperature
- Estimated lifespan of over 90 000 hours to L70
- Phase-cut dimming is standard
- Suitable for damp locations
- Operating temperature: -20°C to +40°C
- Storage temperature: -40°C to +85°C

## Compliances

- Meets requirements of ICES-005 for class B products
- cETLus
- Energy Star certified











fixture













#### **OVERVIEW**

Light source	LED
Watts (W)	6 - 24
Lumen output (Im)	400 - 2000
Efficiency (Im/W)	67-83
Color temperature (K)	3 000, 4 000
CRI	80+
Weight (lbs)	0.4, 0.6, 0.88, 1.4



CRK • Rev. 16/6/2020



## QUICK SHIP AND TECHNICAL SPECIFICATION TABLE : 1

Order code	Part number	Watts	Volts	Color temp.	Lumen output	Efficiency	CRI	Life L70	Finish	Dimming	Power factor	THD	Case qty
Code	Hullibei	(W)	(VAC)	(K) <sup>2</sup>	(lm) <sup>3</sup>	(lm/W)		(hrs)4		(Yes/No)	iactoi	(%)	(master)
5" Round		1											
68052	CRK-5-30-1	6	120	3 000	400	67	+08	90 000	White	Yes	> 90	< 40	60
68053	CRK-5-40-1	6	120	4 000	400	67	+08	90 000	White	Yes	> 90	< 40	60
7" Round													
68054	CRK-7-30-1	12	120	3 000	989	73	+08	90 000	White	Yes	> 90	< 40	40
68055	CRK-7-40-1	12	120	4 000	989	73	<del>80+</del>	90 000	White	Yes	> 90	< 40	40
9" Round													
68056	CRK-9-30-1	18	120	3 000	1 795	72	+08	90 000	White	Yes	> 90	< 40	20
68057	CRK-9-40-1	18	120	4 000	1 795	72	<del>80+</del>	90 000	White	Yes	> 90	< 40	20
12" Roun	ıd												
68050	CRK-12-30-1	24	120	3 000	2 401	83	<del>80+</del>	90 000	White	Yes	> 90	< 40	10
68051	CRK-12-40-1	24	120	4 000	2 401	83	+08	90 000	White	Yes	> 90	< 40	10

<sup>1</sup> QUICK SHIP: Product availability is subject to change without notice. Please contact your Stanpro customer service representative to confirm inventory levels at time of order.

## **ACCESSORIES** (order separately)

Part number	Туре			
RNG-TRM05-BN	5" Brushed nickel trim			
RNG-TRM07-BN	7" Brushed nickel trim			
RNG-TRM09-BN	9" Brushed nickel trim			
RNG-TRM12-BN	12" Brushed nickel trim			
RNG-TRM05-BK	5" Polished Black trim			
RNG-TRM07-BK	7" Polished Black trim			
RNG-TRM09-BK	9" Polished Black trim			
RNG-TRM12-BK	12" Polished Black trim			
RNG-TRM05-PC	5" Polished Chrome trim			
RNG-TRM07-PC	7" Polished Chrome trim			
RNG-TRM09-PC	9" Polished Chrome trim			
RNG-TRM12-PC	12" Polished Chrome trim			
RNG-TRM05-BRG	5" Brushed Rose Gold trim			
RNG-TRM07-BRG	7" Brushed Rose Gold trim			
RNG-TRM09-BRG	9" Brushed Rose Gold trim			
RNG-TRM12-BRG	12" Brushed Rose Gold trim			
RNG-TRM05-BB	5" Brushed Bronze trim			
RNG-TRM07-BB	7" Brushed Bronze trim			
RNG-TRM09-BB	9" Brushed Bronze trim			
RNG-TRM12-BB	12" Brushed Bronze trim			
Other color upon requ	est¹			
RNG-TRM05-SN	5" Sand Nickel trim			
RNG-TRM07-SN	7" Sand Nickel trim			
RNG-TRM09-SN	9" Sand Nickel trim			
RNG-TRM12-SN	12" Sand Nickel trim			
<sup>1</sup> Minimum quantity requ	ired of 500.			

# **SCREWLESS MAGNETIC TRIMS**



### **COMPATIBLE DIMMERS**

Brand	Model number	
	6672-1LW	
Leviton	IPL06-10Z	
Levitoii	DSL06-1LZ	
	6674-P0W	
	DVW-603PGH-WH	CTCL-153P-WH
Lutron	MACL-153MR-WH	MSCL-0P153M-WH
Lution	SCL-153P-WH	DVCL-153P-WH
	PD-6WCL-WH	
GE	45857GR	

<sup>1.</sup> Flickering might occur between 0-25% on low intensity settings

Data is based upon tests performed in a controlled environment. Actual performance can vary depending on operating conditions. All products are subject to change or may be discontinued any time without notice.



<sup>&</sup>lt;sup>2</sup> Typical color temperature range: +/- 5 %.

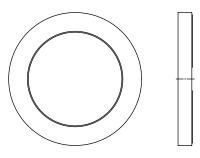
<sup>&</sup>lt;sup>3</sup> Lumen values are derived from photometric testing. Initial lumens range: +/- 10 %.

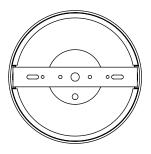
<sup>&</sup>lt;sup>4</sup> Life hours are derived from IESNA LM-80-08 testing report and projected per IESNA TM-21-11 extrapolations.

<sup>2.</sup> The above table shows dimmers that have been tested and have demonstrated proper operation under normal conditions. Each installation being unique, various factors such as load, common neutrals or other electrical products on the circuit can, in certain instances, cause variance in system performance. Read and comply to the dimmer installation instructions. Consult dimming system manufacturer for additional support in operation. Stanpro recommends to use dimmers designed to work with LED products. Older dimmers designed for incandescent products may cause erratic operation. Some dimmers may require more than one product for stable operation. The maximum number of products is determined by the dimmer wattage rating with LEDs. Be careful, these dimmers have different ratings depending on the product type. Again, refer to the dimmer installation instructions.



# **DIMENSIONS**



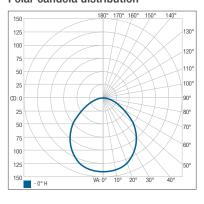


Part	Size	Housing	Optical	Housing
number		diameter	diameter	thickness
CRK-5	5"	5.31"	3.69"	0.5"
CRK-7	7"	7.06"	5.44"	0.5"
CRK-9	9"	8.88"	7.25"	0.5"
CRK-12	12"	11.81"	10.19"	0.5"

# PHOTOMETRIC DATA<sup>1</sup>

# CRK-5-30-1 • 358.9 lm

## Polar candela distribution



# Zonal lumen summary

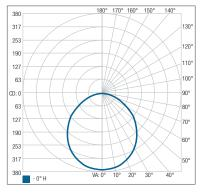
Zone	Lumens	% Fixture
0-30	110	30.6%
0-40	177.9	49.6%
0-60	299.5	83.5%
60-90	59.4	16.5%
70-100	24.2	6.7%
90-120	0	0%
0-90	358.9	100%
90-180	0	0%
0-180	358.9	100%

#### Illuminance at a distance

	Center beam fc		Beam width
1.7'	48.8 fc	<b>A</b>	4.3'
3.3'	13.0 fc		8.3'
5.0'	5.64 fc		12.6'
6.7'	3.14 fc		16.9'
8.3'	2.05 fc		20.9'
10.0'	1.41 fc		25.2'
	Beam spread:	103.0°	

# CRK-7-30-1 • 988.5 lm

### Polar candela distribution



## **Zonal lumen summary**

Zone	Lumens	% Fixture
0-30	285.5	28.9%
0-40	464.4	47%
0-60	801.1	81%
60-90	187.4	19%
70-100	75.6	7.7%
90-120	0	0%
0-90	988.5	100%
90-180	0	0%
0-180	988.5	100%

### Illuminance at a distance

	Center beam fc		Beam width
1.7'	128 fc		4.5'
3.3'	34.0 fc		8.8'
5.0'	14.8 fc		13.4'
6.7'	8.26 fc		17.9'
8.3'	5.38 fc		22.2'
10.0'	3.71 fc		26.7'
	Beam spread:	106.4°	

Data is based upon tests performed in a controlled environment. Actual performance can vary depending on operating conditions. All products are subject to change or may be discontinued any time without notice.



<sup>&</sup>lt;sup>1</sup> Complete IES files available on our website.