SIEMENS

ID Switches

2 & 3 Pole, 30 Amp, Type 1 (Indoor)

30A ID Series
Product
Specification
Sheet



Features

- Designed for the Canadian construction market
- Suitable for use in a circuit that is rated for 200kA RMS – symmetrical and 600V maximum
- Continuous load 80% of fuse rating except for motor circuits
- CSA Certified under file #13076
- Compact size with integrated handle
- Type 1 enclosure for indoor applications
- Quick make-quick break mechanism
- Padlock-off handle feature
- Door padlock provision
- Use C.S.A certified, H.R.C. fuses.
 Form I (Class J, R or H) and Form II fuses if the accepted adaptor kits are provided
- Fuse puller included
- Manufactured in Canada for quick delivery and easy access to replacement parts

General information¹

Part number	Max. Voltage	Description	Unit weight – lbs (kg)
ID221 ²	240V AC	2 Pole, 3 Wire, Fusible with neutral	12.78 (5.81)
ID321	240V AC	3 Pole, 3 Wire, Fusible	12.61 (5.72)
ID421 ²	240V AC	3 Pole, 4 Wire, Fusible with neutral	12.78 (5.81)
ID361	600V AC	3 Pole, 3 Wire, Fusible	12.61 (5.72)
ID361NF	600V AC	3 Pole, 3 Wire, Non-Fusible	12.18 (5.52)

Maximum horsepower ratings⁴

	1-PH	3-PH
240V AC Max HP ³	3	7.5
480V AC Max HP ³	_	15
600V AC Max HP ³	10	20

Accessories

RFAK21	AK21 Type R fuse kit 240V (Order one per pole)	
RFAK61	Type R fuse kit 600V (Order one per pole)	
MSSAK116⁴	Auxiliary contact kit, 1 NO + 1 NC (30–100A)	
MSSAK216 ⁴	Auxiliary contact kit, 2 NO + 2 NC (30–100A)	
FP2	Fuse puller kit (Order one per 3-pole switch)	
N60	Neutral kit (Order one per 3-pole switch)	
CCSS1	Replacement cover catch kit (20 pieces per kit)	
LSK1	Replacement line shield kit (three pieces per kit)	

Lug size data

Amp rating	Lugs/Pole	Wire range; Copper or Aluminium	
		Line and load	Neutral
30	1	#14 -2 AWG	#14 -4 AWG

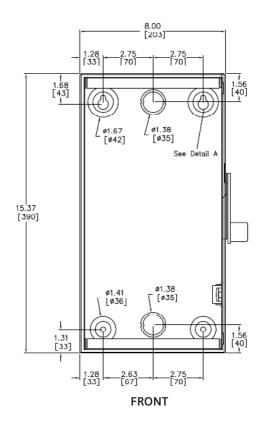
¹ Not suitable for direct current systems

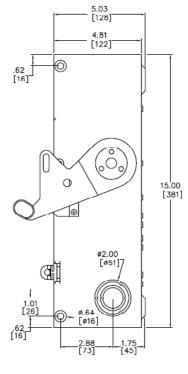
² Suitable for use as service equipment

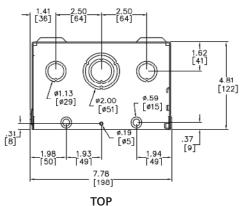
³ At maximum HP rating, time delay type fuses may be required for starting purpose

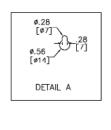
⁴ Not applicable to switches suitable for use as service equipment

Dimension drawings – units: inches [mm]





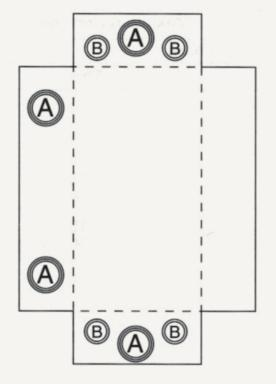




SIDE

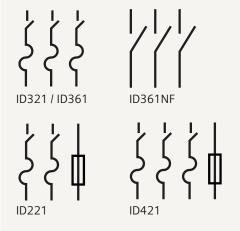
Knock-out diagram

30 Amp Enclosure, Type ID



K.O.'s trade size $A = \frac{3}{4}$ ", 1", $1\frac{1}{4}$ ", $1\frac{1}{2}$ " $B = \frac{1}{2}$ ", $\frac{3}{4}$ "

Wiring diagrams



Siemens Canada Limited

Electrical Products 1577 North Service Road East Oakville, ON L6H0H6

Published by Siemens Canada Limited 2021

© Siemens Canada Limited, 2021 Order no. SI-EP-1726

Subject to change without prior notice.

Customer Interaction Centre

Tel: 1 (888) 303-3353 cic.ca@siemens.com

The information provided in this flyer contains merely general descriptions or characteristics of performance which in case of actual use do not always apply as described or which may change as a result of further development of the products. An obligation to provide the respective characteristics shall only exist if expressly agreed in the terms of contract.

All product designations may be trademarks or product names of Siemens AG or supplier companies whose use by third parties for their own purposes could violate the rights of the owners.

SIEMENS

ID Switches

2 & 3 Pole, 60 Amp, Type 1 (Indoor)

60A ID SeriesProduct
Specification
Sheet



Features

- Designed for the Canadian construction market
- Suitable for use in a circuit that is rated for 200kA RMS – symmetrical and 600V maximum
- Continuous load 80% of fuse rating except for motor circuits
- CSA Certified under file #13076
- Compact size with integrated handle
- Type 1 enclosure for indoor applications
- Quick make-quick break mechanism
- Padlock-off handle feature
- Door padlock provision
- Use C.S.A certified, H.R.C. fuses.
 Form I (Class J, R or H) and Form II fuses if the accepted adaptor kits are provided
- Fuse puller included
- Manufactured in Canada for quick delivery and easy access to replacement parts

General information¹

Part number	Max. voltage	Description	Unit weight – lbs (kg)
ID222 ²	240V AC	2 Pole, 3 Wire, Fusible with neutral	12.78 (5.81)
ID322	240V AC	3 Pole, 3 Wire, Fusible	12.61 (5.72)
ID422 ²	240V AC	3 Pole, 4 Wire, Fusible with neutral	12.78 (5.81)
ID362	600V AC	3 Pole, 3 Wire, Fusible	12.61 (5.72)
ID362NF	600V AC	3 Pole, 3 Wire, Non-Fusible	12.18 (5.52)

Maximum horsepower ratings⁴

	1-PH	3-PH
240V AC Max HP ³	10	15
480V AC Max HP ³	_	30
600V AC Max HP ³	25	50

Accessories

RFAK22	Type R fuse kit 240V (Order one per pole)	
RFAK62	Type R fuse kit 600V (Order one per pole)	
MSSAK116 ⁴	Auxiliary contact kit, 1 NO + 1 NC (30–100A)	
MSSAK216⁴	Auxiliary contact kit, 2 NO + 2 NC (30–100A)	
FP2	Fuse puller kit (Order one per 3-pole switch)	
N60	Neutral kit (Order one per 3-pole switch)	
CCSS1	Replacement cover catch kit (20 pieces per kit)	
LSK1	Replacement line shield kit (three pieces per kit)	

Lug Size Data

Amp rating	Lugs/Pole	Wire range; Copper or Aluminium	
		Line and load	Neutral
60	1	#14 -2 AWG	#14 -4 AWG

- ¹ Not suitable for direct current systems
- ² Suitable for use as service equipment
- ³ At maximum HP rating, time delay type fuses may be required for starting purpose
- ⁴ Not applicable to switches suitable for use as service equipment