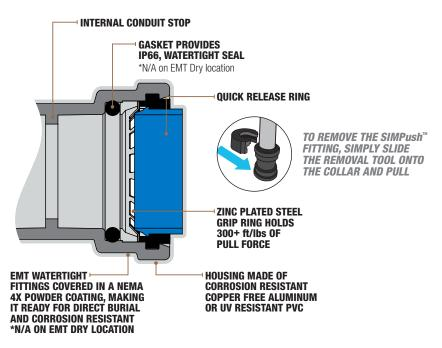
# SIMPUSIT FITTINGS SUBMITTAL SHEET

## **EMT WATERTIGHT CONNECTORS**

Southwire® SIMPush™ EMT Watertight connectors can be used in wet locations to connect the end of UL-approved thin wall EMT conduit to metal boxes. Removable and reusable with SIMPush™ removal tool.

#### **FEATURES:**

- Corrosion-resistant copper-free diecast aluminum construction
- Provides continuous ground
- Internally coated with lubricating grease
- Tested to 100 removal cycles for reuse
- Locking teeth are constructed from zinc-plated steel
- Includes zinc-plated steel lock nut



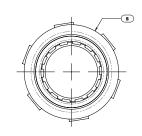
### ½" **– 1**"

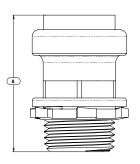


### CERTIFICATIONS/RATINGS: E-FILE #: E474805



EPMBX050, EPMBX075, EPMBX100





Model #	Trade Size	Quantity Per Box	H (in.) A	W (in.) B	L (in.) B	Associated Removal Tool Model #	Removal Tool Included
CONTRACTOR PACK							
EW-BC-050WT	1/2"	30	1.663	1.209	1.209	EW-RT-1P	YES
EW-BC-075WT	3/4"	20	1.663	1.411	1.411	EW-RT-1P	YES
EW-BC-100WT	1"	12	2.009	1.779	1.779	EW-RT-100	YES
	EW-BC-050WT	EW-BC-050WT 1/2" EW-BC-075WT 3/4"	EW-BC-075WT 1/2" 30 EW-BC-075WT 3/4" 20	Trade Size   Box   A	Trade Size   Box   A   B	Model #         Irade Size         Box         A         B         B           CONTRACTOR PACK           EW-BC-050WT         1/2"         30         1.663         1.209         1.209           EW-BC-075WT         3/4"         20         1.663         1.411         1.411	Node   #   Irade Size   Box   A   B   B   Tool Model #

Project Name:

Contractor:

Address: