

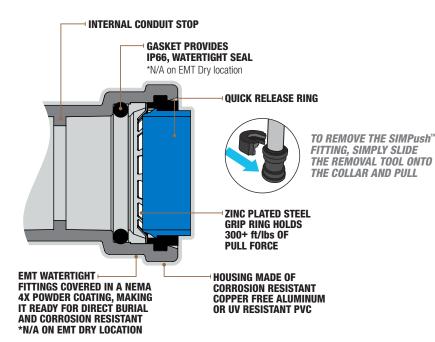
SIMPUSI: FITTINGS SUBMITTAL SHEET

EMT WATERTIGHT COUPLINGS

Southwire[®] SIM*Push*[™] EMT Watertight couplings can be used in wet locations to join two ends of UL-approved thin wall EMT conduit. Removable and reusable with SIM*Push*[™] removal tool.

FEATURES:

- Corrosion-resistant copper-free diecast aluminum construction
- Provides continuous ground
- Internally coated with lubricating grease
- Tested to 100 removal cycles for reuse
- · Locking teeth are constructed from zinc-plated steel

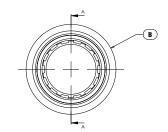


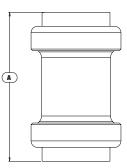




CERTIFICATIONS/RATINGS: E-FILE #: E474805

CUUUS EPSC050, EPSC075, EPSC100





Stock #	Model #	Trade Size	Quantity Per Box	H (in.) A	W (in.) B	L (in.) B	Associated Removal Tool Model #	Removal Tool Included
CONTRACTOR PACK								
65076602	EW-CP-050WT	1/2"	30	1.956	1.209	1.209	EW-RT-1P	YES
65076702	EW-CP-075WT	3/4"	20	2.075	1.411	1.411	EW-RT-1P	YES
65076802	EW-CP-100WT	1"	16	2.201	1.779	1.779	EW-RT-100	YES
Project Name:								
Contractor:								

Contractor:

Address:



1-855-798-6657 | SOUTHWIRETOOLS.COM

©2020 Southwire Company, LLC. All rights reserved. *Registered Trademark & ™Trademark of Southwire Company, LLC.