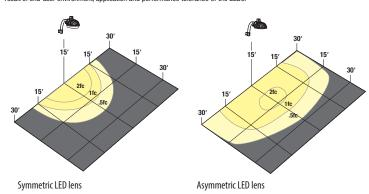
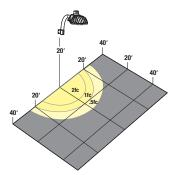
ORDERING INFORMATION



Catalog Number	Mount	Wattage	Drive Current	Voltage	Color Temperature	Lumens	LPW	
DDL-9L1	Arm/Wall/ Surface	40	1280mA	120V	5000K	3437	86	
DDL-9LU	Arm/Wall/ Surface	40	1280mA	120V- 277V	5000K	3437	86	
DDL-56L-4K-1	Arm included	30	150mA	120V	4000K	2906	97	
DDL-140L-1	Arm included	43.5	92mA	120V	5000K	5279	121	

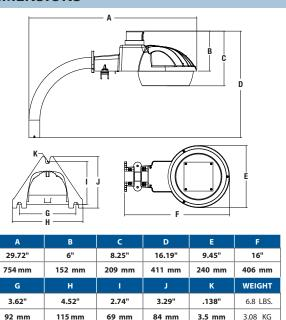
¹Lumens per watt based on 5000K at 120V input. Lumen values are from photometric tests performed in accordance with IESNA LM-79-08. Data is considered to be representative of the configurations shown. Actual performance may differ as a result of end-user environment, application and performance tolerance of the LEDs.





DDL-140L-1 at 20'

DIMENSIONS



EPA = 0.5

Full line of LED products visit: www.hubbelloutdoor.com

FOR MORE INFORMATION ABOUT THE FULL LINE OF LED PRODUCTS:

Hubbell Lighting Inc. Distinguished Lighting Brands



HUBBELL Lighting

Alera Lighting Architectural Area Lighting Columbia Lighting **Compass Products Devine Lighting** Dual-Lite **Hubbell Building Automation**

Hubbell Outdoor Lighting

701 Millennium Boulevard 870 Brock Road Greenville, SC 29607 Pickering, Ontario

Prescolite **Spaulding Lighting Sportsliter Solutions** Sterner Lighting Systems

Hubbell Industrial Lighting

Kim Lighting

Kurt Versen

Litecontrol

Wextco
Hubbell Canada

#ROB Frock Road
Pickering, Ontario L1W 1Z8

www.hubbell-canada.com

Col. Tlacoquemecat del Valle - 03200 Mexico, D.F.

www.hubbell.com.mx

Due to our continued efforts to improve our products, product specifications are subject to change without notice.

HOL0077 POD 12.17



MULTI-PURPOSE DUSK-TO-DAWN LUMINAIRE







MULTI-PURPOSE DUSK-TO-DAWN LUMINAIRE

HUBBELL Outdoor Lighting

Hubbell Outdoor Lighting's LED multi-purpose dusk-to-dawn luminaire series features multiple lumens and distributions, zero uplight performance and versatile mounting options in a single SKU. Stylish and rugged, this energy saving luminaire is designed to solve your security lighting needs.

Key Features & Benefits

• Rugged die-cast aluminum housing with textured gray powder paint provides corrosion resistance and clean finish

• Symmetric LED lens installed standard; Field rotatable asymmetric LED lens included (DDL-9L only)

2900 to 5200 lumens with up to 121 lumens per watt efficacy

• Zero uplight for environmentally friendly installations

• 120V twist-lock style photocontrol included

• IDA approved Dark-Sky friendly fixture (without acrylic refractor)

• Prismatic acrylic refractor included for security applications and glare comfort

> 24" aluminum mast arm (included in DDL-9L and DDL-140L only)

Three 1/4" slots for versatile wall/surface mounting



120V twist-lock

photocontrol included









Die-cast housing with heat sink fins maximizes heat dissipation

Versatile Mounting Options



Dual rows of cast serrated teeth ensure positive grip on mast arm, preventing loosening or twisting due to continuous vibration



Bottom view of corrosion resistant steel mast arm clamp



Corrosion resistant steel mast arm clamp is reversible accommodating either 2-3/8" or 1-5/8" OD arms



Mast arm clamp easily adjusts to 1-5/8" OD arms with two 3/8" bolts




Reversible clamp easily adjusts to 2-3/8" OD arms with two 3/8" bolts



icon for desired light direction

Molded orientation





* DDL-9L and DDL-56 DesignLights Consortium

qualified, please visit DesignLights Consortium for latest product listings: https://www.designlights.org/QPL

Symmetric lens installed as standard. Rotatable asymmetric lens included with DDL-9L - easily exchangeable by removing four phillips head screws. Lenses are field rotatable in 90° increments.

marker for rotatable asymmetric lens, align lens with "house"