

Project:		Type:
Drawn by:	Catalogue #:	Date:

# Individual Spec Sheet

# L1RUH

# ROUND LED INDUSTRIAL HIGHBAYS

120-347 V 25 149 - 29 319 LM 150/200 W 4 000/5 000 K

# **ORDERING INFORMATION**

Order code:

Model number: L1RUH-PS200-Q/2C UPC: 69549019409

Case quantity:

# **PHYSICAL DATA**

Dimensions in (mm): 17.1" x 17.1" x 8.1" (435 mm x 435mm x 206mm)

Lens material: PC Clear Housing finish: Black Aluminum

Mounting: Hook mount standard. The hook is removable for 1/2" NPT conduit mounting.

> For additional security, use the safety cable accessory. Trunnion with pivot range (± 90°) is also available for yoke bracket surface mounting

(see accessories below). 10' cord comes standard.

# PERFORMANCE DATA

Watts (W): 150/200 Volts (V AC): 120-347 Color temperature (K)1: 4 000/5 000 Lumen output (lm)2: 25 149/29 319

Efficacy with lens (Im/W): 136 80 +Life L70 (h)3: > 54 000 THD (%): < 15 Power factor: > 0.9 Dimming: 0-10 V Operating temp. range: -40 to +50°C **Environment:** Wet Location IP rating: Meets IP65

**NEMA and NSF type:** Meets NEMA 4X, Meets NSF Requirements

(Splash Zone and Non Food Zone)

# **COMPATIBLE ACCESSORIES**

Order code	Model number	Туре
68818	JB025	Junction box adapter
68820	BKT844-200-BK	Trunion 200W-240W
68822	REF694-AL-200	Aluminium reflector 200W-240W
68824	REF694-PC-200	PC reflector 200W-240W
688251	OSI-HB01DMS-A	High frequency sensor
688261	OSI-HB03DPR-A	PIR sensor
69013 <sup>2</sup>	BI-BLD-RM30R	Emergency back-up option

<sup>&</sup>lt;sup>1</sup> To change factory settings, purchase remote 68827 (sold separately) <sup>2</sup> To change factory settings, purchase remote 69014 (sold separately)

This lighting equipment meets requirements of ICES-005 issue 5 class A for use in commercial applications, / class B for use in residential applications Data is based upon tests performed in a controlled environment.

Actual performance can vary depending on operating conditions. Specifications are subject to change without notice.

















location



005





Not all products are qualified on the DLC QPL. To view our DLC qualified products, please consult the DLC Qualified Products List at www.designlights.org/search.



Lumen values are derived from photometric testing, Initial lumens range: +/- 10 %.
Life hours are derived from IESNA LM80-08 testing report and projected per IESNA TM-21-11 extrapolations



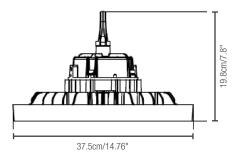
#### **COMPATIBLE DIMMERS**

Brand	Model
LUTRON	NTSTV-DV-AL, NFTV-IV, DVTV-WH
LEVITON	DS710-10Z, IP710-DLZ
LEGRAND	RH4FBL3PW

Dimming range: 10%-100%

NOTE: The above table shows dimmers that have been tested and have demonstrated proper operation under normal conditions. Each installation being unique, various factors such as load, common neutrals or other electrical products on the circuit can, in certain instances, cause variance in system performance. Read and comply to the dimmer installation instructions. Consult dimming system manufacturer for additional support in operation. Stanpro recommends to use dimmers designed to work with LED products. Older dimmers designed for incandescent products may cause erratic operation. Some dimmers may require more than one product of restable operation. The maximum number of products is determined by the dimmer wattage rating with LEDs. Be careful, these dimmers have different ratings depending on the product type. Again, refer to the dimmer installation instructions.

#### **DIMENSIONS**

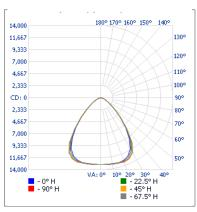


Dimensions: cm/in

# PHOTOMETRIC DATA<sup>1</sup>

# 68815 • L1RUH-PS200-Q/2C 120-347V 22500/27000L HB • 25 148.7 lm

#### Polar candela distribution

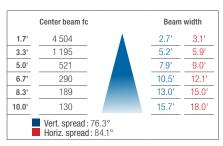


<sup>&</sup>lt;sup>1</sup> Complete IES files available on our website.

#### Zonal lumen summary

Zone	Lumens	% Fixture
0-30	10 836.9	43.1
0-40	17 114.0	68.1
0-60	23 591.4	93.8
60-90	1 557.3	6.2
0-90	25 148.7	100

#### Illuminance at a distance



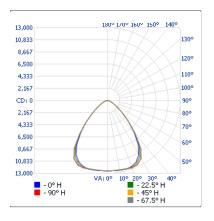
Data is based upon tests performed in a controlled environment. Actual performance can vary depending on operating conditions. All products are subject to change or may be discontinued any time without notice.



#### PHOTOMETRIC DATA<sup>1</sup>

# 68815 • L1RUH-PS200-Q/2C 120-347V 22500/27000L HB • 24 502.7 lm

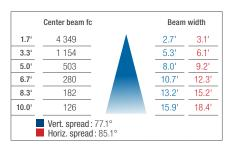
#### Polar candela distribution



#### Zonal lumen summary

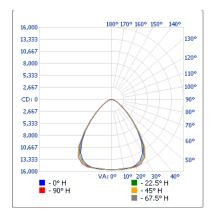
Zone	Lumens	% Fixture
0-30	10 472.6	42.7
0-40	16 627.2	67.9
0-60	22 986.0	93.8
60-90	1 516.7	6.2
0-90	24 502.7	100

#### Illuminance at a distance



# 68815 • L1RUH-PS200-Q/2C 120-347V 22500/27000L HB • 30 178.4 lm

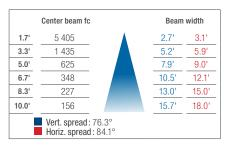
#### Polar candela distribution



# **Zonal lumen summary**

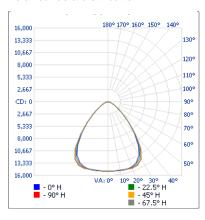
Zone	Lumens	% Fixture
0-30	13 004.3	43.1
0-40	20 536.8	68.1
0-60	28 309.7	93.8
60-90	1 868.8	6.2
0-90	30 178.4	100

#### Illuminance at a distance



## 68815 • L1RUH-PS200-Q/2C 120-347V 22500/27000L HB • 29 403.2 lm

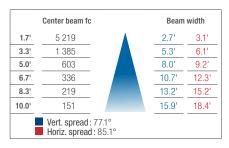
#### Polar candela distribution



### **Zonal lumen summary**

Zone	Lumens	% Fixture
0-30	12 567.1	42.7
0-40	19 952.7	67.9
0-60	27 583.2	93.8
60-90	1 820.0	6.2
0-90	29 403.2	100

#### Illuminance at a distance



Data is based upon tests performed in a controlled environment. Actual performance can vary depending on operating conditions. All products are subject to change or may be discontinued any time without notice.



<sup>&</sup>lt;sup>1</sup> Complete IES files available on our website.





Qty		Description	Price
	ations of the luminai	re configuration mentioned above.	
Name:			
Company: Signature:			
Signature:			Date:

Data is based upon tests performed in a controlled environment. Actual performance can vary depending on operating conditions. All products are subject to change or may be discontinued any time without notice.