LIGHTOLIER

Downlighting

LyteCaster LED 3" Accent





by (s) ignify

L3RG Round Gimbal

Lightolier LyteCaster LED Accent gimbal features a 3.5" luminaire height that conserves plenum space without compromising the 30° tilt. The modular and interchangeable light engine allows for an easy future upgrade. The accent gimbal is damp location listed and comes in 3 standard finish options.

Project:	
Location:	
Cat.No:	
Туре:	
Lamps:	Qty:
Notes:	

Complete product = Frame-in kit + Light engine + Trim Order each separately

Ordering guide: Frame-In kit

Example: L3AE1

Series	Frame type	Dimming	Input voltage
L3 LyteCaster 3" Accent	A AirSeal IC, New Construction, Screw AN AirSeal IC, New Construction, Nail C Remodeler Non-IC	E ELV/Triac dimming	1 120V
	N New Construction Non-IC	Z10 O-10V	U Universal (120-277V)

Ordering guide: Light engine

Example: L308830NF

Series L3	Lumens 08	CRI	сст	Beam	Option
L3 LyteCaster 3" Accent	08 800	8 80	27 2700K 30 3000K 35 3500K	S Spot, 17° NF Narrow flood, 22° F Flood, 33°	
		9 90	27 2700K 30 3000K ¹	S Spot, 17° NF Narrow flood, 22° F Flood, 33°	CW CrispWhite ¹

Ordering guide: Round trim

Example: L3RGB

Series L3	Shape R	Luminaire type	Finish
L3 LyteCaster 3" Accent	R Round	G Gimbal	W White B Black A Aluminum

1. 3000K and CrispWhite must be ordered together





Round Gimbal

Ordering guide: Accessories

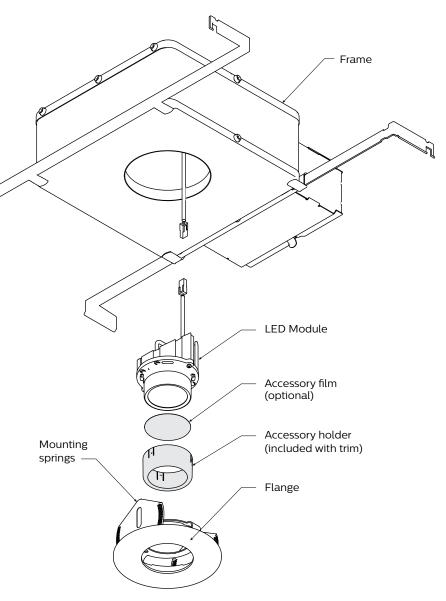
Series L3	Туре	Beam
L3 LyteCaster 3" Accent	LS Linear lens spread film ³ SD 5° soft diffusion film ³	
	RP Replacement Optic	S Spot NFNarrow flood F Flood

^{3.} Accessory holder required.

Assembled configuration:

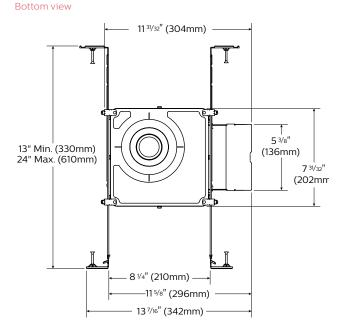
- Frame Galvanized steel construction with internal access door for inspection of junction box.
- LED Module Extruded Aluminum clear anodized finish heat sink with thermal interface material efficiently transfers heat away from LED. Includes strain relieved low voltage whip with snap interconnector for quick, tool less assembly of power connection. Tool-less assembly to trim.
- 3. Accessory Film (Optional) Available film accessories: .010 thick Linear spread film has notch to assist with beam orientation Holder required; only one film allowed per installation.
- 4. Accessory Holder painted steel. Accessory holder snaps onto LED Module. Can be installed before or after trim installation.
- 5. Mounting springs stainless steel mounting springs min 0.013" thick provide a universal mounting solution between the different frame offerings
- 6. Die Cast Aluminum Trim Flange.

Note: LED module allows for field replaceable optics. Order separately.

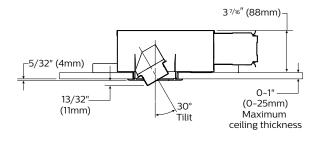


Round Gimbal

L3AE1 & L3ANE1 new construction in IC AirSeal frame-in kits

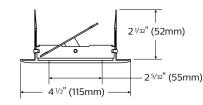


Side view



Round trim

Side view



Light engine



Features

- 1. Housing: #23 ga. (.026") thick Galvanized steel. cULus listed for direct contact with thermal insulation (IC rated). AirSeal housing minimizes air leakage to less than 2 CFM at 1.57PSF (or 75PA), which complies with Title 24, the International Energy Conversation Code, and Washington State Energy Code (Section 502.4). This helps to reduce heat loss and condensation in ceiling. Internal access door for inspection of iunction box.
- 2. Lower frame and top cover: #23 ga. (026") thick Galvanized steel. Accommodates ceilings up to 1" (25.4 mm) thick. Bottom cover provided with a .5" (6.2mm) lip and 4 embossed indicator lines to simplify alignment during installation. Housing can be locked into position on the mounting bars with locking screws.
- 3. **Junction box:** 2 ½" (64mm) x 5 3/8" (137mm) x 2" (51mm) #21 ga. (.032") thick galvanized steel, cULus listed 90 degrees C rated supply conductors. Rated for branch circuit wiring supplying connected luminaires (daisy chaining).
- 4. Mounting bars: #16 ga. (.059") thick galvanized steel. Bars pivot for easy attachment and wire in from below the ceiling line. Bars can extend to accommodate 16" (406mm) to 24" (610mm) O.C. joist spacing. Bars can accommodate 12" (305mm) O.C. joist spacing after slight field modification (see instruction sheet). Features integral selftapping screw phillips/square drive for attachment to wood or metal construction. Also available with integral nails (N). Attaches to T-bar ceilings without accessories. Bars installed on shortest dimension of frame can be easily rotated 90° from original position.
- 5. Electronic dimming driver:

Class 2 electronic LED Driver, with less than 1 second start up. RoHS compliant, suitable for damp locations. 120v 50/06Hz >.9 power factor. Sound rating Class "A" (<24dB). Complies with FCC,CFR title 47 part 15 Class B for EMI/RFI. Dimmable with standard electronic low voltage (ELV) & Triac dimmers. Dims to less than or equal to 10% of relative high output. 5 year limited warranty.

6. Ceiling cutout: 3 3/4" diameter.

Electrical

Input voltage 120v, Input freq.: 50/60 hZ, Input current .25 amps, Input Power 12W, Power factor >.9

Warranty

5 year limited warranty. (visit philips.com/warranties for details)

Labels

cULus type IC listed suitable for damp location. AirSeal.

This product complies with the requirements of the California **Energy Commission regulated** under Title 24, and has been listed in the Title 20 database.

Energy Star

Product family has Energy Star certification with the following exception.

· All 90 CRI options

Title 24

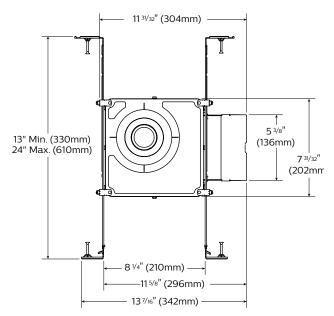
Product family has Title 24 certification with the following exception:

· All 80 CRI options

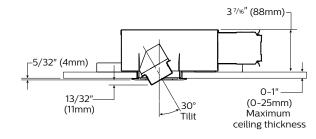
Round Gimbal

L3NZ10V New construction non IC 0-10V frame-in kit

Bottom view

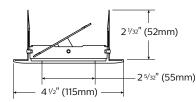


Side view



Round trim

Side view



Light engine



Features

- Non-IC housing: #23 ga. (.026")
 thick Galvanized steel. cULus listed for damp locations.
 AirSeal housing minimizes air leakage to less than 2CFM at 1.57 PSF (or 75PA), complies with Title 24, International Energy Conversation Code, and Washington State Energy Code (section 502.4) Frame provided with internal access door for inspection of junction box.
- Lower frame and top cover:
 #23 ga. (026 ") thick Galvanized
 steel. Accommodates ceilings
 up to 1" (25.4 mm) thick. Bottom
 cover provided with a .5"
 (6.2mm) lip and 4 embossed
 indicator lines to simplify
 alignment during installation.
 Housing can be locked into
 position on the mounting bars
 with locking screws.
- 3. Junction box: 2 ½" (64mm) x 5 3/8" (137mm) x 2" (51mm) #21 ga. (.032") thick galvanized steel, cULus listed 90 degrees C rated supply conductors. Rated for branch circuit wiring supplying connected luminaires (daisy chaining).
- 4. Mounting bars: #16 ga. (.059") thick galvanized steel. Bars pivot for easy attachment and wire in from below the ceiling line. Bars can extend to accommodate 16" (406mm) to 24" (610mm) O.C. joist spacing. Bars can accommodate 12" (305mm) O.C. joist spacing after slight field modification. (see instruction sheet) Features integral selftapping screw phillips/square drive screws for attachment to wood or metal construction. Attaches to T-bar ceilings without accessories. Bars installed on shortest dimension of frame can be easily rotated 90° from original position.
- 5. Electronic dimming driver: Class 2 electronic LED driver, RoHS compliant, suitable for damp location. 120/277v 50/06Hz >.9 power factor. MTP (module thermal protection) current cutback up to 10% to prevent overheating. Sound rating Class "A" (<24dB). Complies with FCC, CFR title 47 part 15 Class A for EMI/RFI. Dimming Protocol (0-10v). Dims to less than or equal to 10% of relative high output.
- 6. Ceiling cutout: 3 3/4" diameter.

Electrical

Input voltage: 120/277, input freq.:50/60hZ. Input current .14A/.06A Input Power 16.4W, Power factor >.9

Warranty

5 year limited warranty. (visit philips.com/warranties for details)

Labels

cULus listed suitable for damp location. AirSeal. Inherently Protected. IP rated.

This product complies with the requirements of the California Energy Commission regulated under Title 24, and has been listed in the Title 20 database. For 120V only.

Energy Star

Product family has Energy Star certification with the following exception:

· All 90 CRI options

Title 24

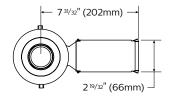
Product family has Title 24 certification with the following exception:

· All 80 CRI options

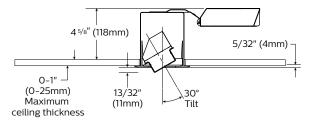
Round Gimbal

L3CE1 Non-IC Remodeler kit

Bottom view

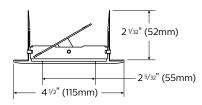


Side view



Round trim

Side view



Light engine



Features

- 1. Non-IC housing: #25 ga. (025") thick Galvanized steel. Provided with 2 plates steel retaining springs that can accommodate ceiling thickness up to 1" (25.4mm) thick. Philips screw driver required to tighten springs that secure housing to ceiling.
- 2. Junction box: #22 ga. (.034") thick Galvanized steel. cULus ,suitable for damp locations. Junction box assembly swivels for tight plenum spaces. Snap off cover permits wiring access.
- 3. Electronic dimming driver (same as new construction): Class 2 electronic LED Driver, with less than 1 second start up, RoHS compliant, suitable for damp locations. 120v 50/06Hz >.9 power factor. Sound rating Class "A" (<24dB). Complies with FCC,CFR title 47 part 15 Class B for EMI/RFI. Dimmable with standard electronic low voltage (ELV) & Triac dimmers. Dims to less than or equal to 10% of relative high output. 5 year limited warranty.
- Trim compatibility: Not compatible with adjustable trims except for L3RG series Gimbals.
- 5. Ceiling cutout 3 ¾" diameter.

Electrical

Input voltage 120v, Input freq.: 50/60 hZ, Input current .25 amps, Input Power 12W, Power factor >.9

Warranty

5 year limited warranty. (visit philips.com/warranties for details)

Labels

cULus listed suitable for damp location, inherently protected (IP rated).

This product complies with the requirements of the California Energy Commission regulated under Title 24, and has been listed in the Title 20 database.

Energy Star

Product family has Energy Star certification with the following exception:

· All 90 CRI options

Title 24

Product family has Title 24 certification with the following exception:

· All 80 CRI options

Round Gimbal

Electrical Specifications

Frame-in kit	Input volts	Input freq.	Input current	LED drive current	Input power	LED power	THD factor	Power factor
L3AE1	120V	50/60Hz	.090 A	260 ma	10.64 W	8.76 W	<20%	> .9
L3ANE1	120V	50/60Hz	.090 A	260 ma	10.64 W	8.76 W	<20%	> .9
L3CE1	120V	50/60Hz	.090 A	260 ma	10.64 W	8.76 W	<20%	> .9
L3NZ10U	120V	50/60Hz	.102 A	260 ma	11.8 W	9.74 W	<10%	8. <
L3NZ100	277V	50/60Hz	.047 A	260 ma	11.8 W	8.90 W	<10%	8. <

Adjustment factors

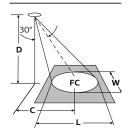
Color temperature (CCT)

2700K = 88%
3000K = 96%
3500K = 100%

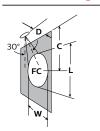
Color Rendering Index (CRI)

80 = 100%	
90 = 85%	
90 (CW) = 78% Crisp White	

30° Horizontal Aiming

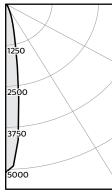


30° Vertical Aiming



Beam spread: Spot

Candela Curves



Frame: L3NZ10U Light engine: L308835S Trim: L3RGW

: L3RGW Report no³: 546GFR

Output lumens: Input Watts ¹ : Beam angle: Center beam:	CCT ² :	68.9 lm/W 3500 K ≥80

30° Horizontal Aiming

Dist. (D)	Dist. (C)	F.C. (FC)	Beam Length (L)	Beam Width (W)
6	3.5	92	2.4	2.1
8	4.6	52	3.2	2.8
10	5.8	33	4.0	3.5
12	6.9	23	4.8	4.1

30° Vertical Aiming

Dist. (D)	Dist. (C)	F.C. (FC)	Beam Length (L)	Beam Width (W
2	3.5	159	2.6	1.2
3	5.2	71	3.8	1.8
4	6.9	40	5.1	2.4
5	8.7	25	6.4	3.0

- 1. Wattage: controlled to within $\pm\,10\%$
- 2. Correlated Color Temperature: within specs as defined in ANSI_NEMA_ANSLG C78.377-2008: Specifications for the Chromaticity of Solid State Lighting Products.
- 3. Tested using absolute photometry as specified in LM79: IESNA Approved Method for the Electrical and Photometric Measurements of Solid-State Lighting Products.

Round Gimbal

Beam spread: Narrow flood

Candela Curves

750 1500 2250 3000

Frame: L3NZ10U Light engine: L308835NF

Trim: L3RGW	Repor	t no ³ : 537GFI
Output lumens: Input Watts ¹ : Beam angle: Center beam:	Efficacy: CCT ² : CRI:	69.4lm/W 3500 K ≥80

30° Horizontal Aiming

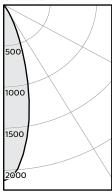
Dist.	Dist.		Beam	Beam
(D)	(C)		Length (L)	Width (W)
6	3.5	67	67	2.7
8	4.6	38	37	3.6
10	5.8	24	24	4.5
12	6.9	17	17	5.4

30° Vertical Aiming

Dist. (D)	Dist. (C)	F.C. (FC)	Beam Length (L)	Beam Width (W)
2	3.5	115	3.5	1.6
3	5.2	51	5.3	2.3
4	6.9	29	7.0	3.1
5	8.7	18	8.8	3.9

Beam spread: Flood

Candela Curves



Frame: L3NZ10U Light engine: L308835F

Trim: L3RGW	Report no ³ : 526GF		
Output lumens: Input Watts ¹ : Beam angle: Center beam:	11.8 W	Efficacy: CCT ² : CRI:	72.6lm/W 3500 K ≥80

30° Horizontal Aiming

Dist. (D)	Dist. (C)	F.C. (FC)	Beam Length (L)	Beam Width (W)
6	3.5	38	4.9	4.1
8	4.6	21	6.5	5.5
10	5.8	14	8.1	6.8
12	6.9	10	9.8	8.2

30° Vertical Aiming

Dist.	Dist.	F.C.	Beam	Beam
(D)	(C)	(FC)	Length (L)	Width (W
2 3 4 5	3.5 5.2 6.9 8.7	66 29 17	6.4 9.6 12.9 16.1	2.4 3.6 4.7 5.9

- 1. Wattage: controlled to within ± 10%
- 2. Correlated Color Temperature: within specs as defined in ANSI_NEMA_ANSLG C78.377-2008: Specifications for the Chromaticity of Solid State Lighting Products
- 3. Tested using absolute photometry as specified in LM79: IESNA Approved Method for the Electrical and Photometric Measurements of Solid-State Lighting Products.

