## 3VA4140-4ED34-0AA0

**Data sheet** 



circuit breaker 3VA4 UL frame 125 breaking capacity class S 25kA @ 480 V 3-pole, line protection TM210, FTFM, In=40A overload protection Ir=40A fixed short-circuit protection Ii=10 x In clamp connection

Model			
product brand name	SENTRON		
product designation	Molded-case circuit breaker		
product designation / according to UL file	SEAB		
design of the product	System protection		
design of the load switch / according to UL 489 / Heating, Air Conditioning, and Refrigeration circuit breaker (HACR Type)	Yes		
design of the load switch / according to UL 489 / High-Intensity- Discharge circuit breaker (HID Type)	No		
design of the load switch / according to UL 489 / Switching Duty circuit breaker (SWD Type)	No		
design of the overcurrent release	TM210		
protection function of the overcurrent release	Ц		
number of poles	3		
General technical data			
operating voltage / at AC / rated value	690 V		
power loss [W] / maximum	10.6 W		
power loss [W] / for rated value of the current / at AC / in hot operating state / per pole	3.53 W		
mechanical service life (operating cycles) / typical	15 000		
electrical endurance (operating cycles) / at 480 V	8 000		
electrical endurance (operating cycles) / at 600 V	4 000		
product feature / for neutral conductors / upgradable/retrofittable / short-circuit and overload proof	No		
ground-fault monitoring version	Without		
product function			
<ul> <li>communication function</li> </ul>	No		
<ul> <li>other measurement function</li> </ul>	No		
Net Weight	0.743 kg		
Current			
marking / according to UL 489 / 100%-rated breaker	No		
operational current			
● at 40 °C	40 A		
• at 45 °C	39 A		
• at 50 °C	39 A		
• at 55 °C	38 A		
• at 60 °C	37 A		
• at 65 °C	36 A		
• at 70 °C	36 A		
Switching capacity according to IEC 60947			
switching capacity class of the circuit breaker	S		
design of short-circuit protection	For switching power values in DC networks, see the 3VA molded case circuit		

	breaker device manual; link to be found under Service & Support in the last		
	chapter		
Switching capacity according to UL 489			
current breaking capacity			
● at 240 V	65 kA		
● at 480 Y/277 V	25 kA		
● at 480 V	25 kA		
● at 600 Y/347 V	14 kA		
Adjustable parameters			
adjustable response value delay time (tr) / for L-tripping / with I2t characteristic			
• minimum	1 s		
• maximum	1 s		
product function / grounding protection	No		
Mechanical Design			
product component			
undervoltage release	No		
voltage trigger	No		
trip indicator	No		
height [in]	5.09 in		
height	129.4 mm		
width [in]	3 in		
width	76.2 mm		
depth [in]	2.96 in		
depth	75.1 mm		
Connections			
arrangement of electrical connectors / for main current circuit	output side: circular conductor	connection	
type of electrical connection / for main current circuit	Infeed side: Low tab		
design of the surface / of the connections / on the bottom of the switch (N, 2, 4, 6)	Tin		
Auxiliary circuit			
number of CO contacts / for auxiliary contacts	0		
Accessories			
product extension / optional / motor drive	No		
Environmental conditions			
protection class IP / on the front	IP40		
ambient temperature			
during operation / minimum	-25 °C		
during operation / maximum	70 °C		
during storage / minimum	-40 °C		
during storage / maximum	80 °C		
Approvals / Certificates			
General Product Approval		EMV	other





Miscellaneous





Confirmation

other Environment

<u>Miscellaneous</u> <u>Miscellaneous</u> <u>Environmental Confirmations</u>

Further information

Information on the packaging

https://support.industry.siemens.com/cs/ww/en/view/109813875

Information- and Downloadcenter (Catalogs, Brochures,...)

http://www.siemens.com/lowvoltage/catalogs

Industry Mall (Online ordering system)

https://mall.industry.siemens.com/mall/en/en/Catalog/product?mlfb=3VA4140-4ED34-0AA0

Service&Support (Manuals, Certificates, Characteristics, FAQs,...)

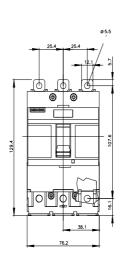
https://support.industry.siemens.com/cs/ww/en/ps/3VA4140-4ED34-0AA0

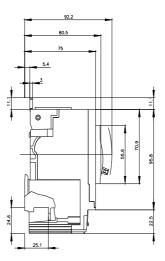
Image database (product images, 2D dimension drawings, 3D models, device circuit diagrams, ...) <a href="http://www.automation.siemens.com/bilddb/cax\_en.aspx?mlfb=3VA4140-4ED34-0AA0">http://www.automation.siemens.com/bilddb/cax\_en.aspx?mlfb=3VA4140-4ED34-0AA0</a>

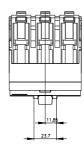
**CAx-Online-Generator** 

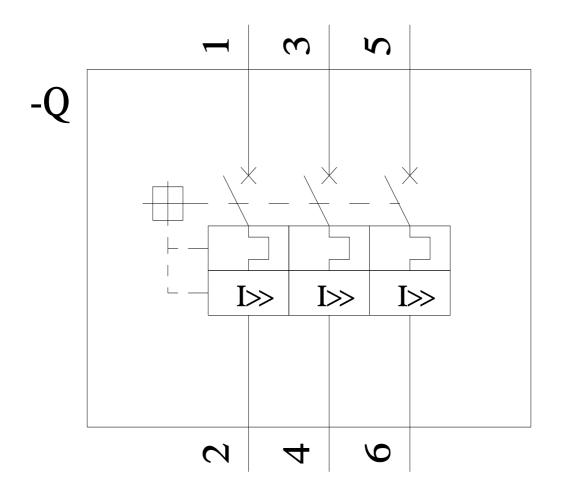
http://www.siemens.com/cax

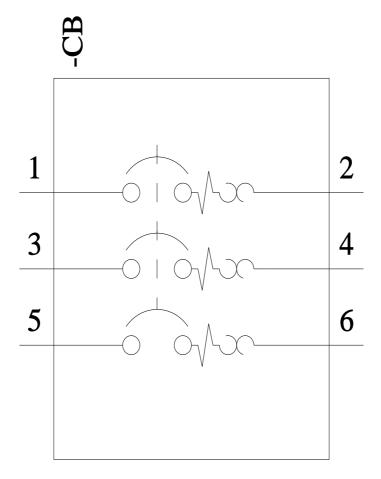
Tender specifications











last modified: 3/11/2024 🖸