PHILIPS Lighting



LED PAR30 S/L

8.5PAR30L/LED/927/F40/DIM/GULW/T20 6/1FB

Philips LED spots with a single optic beam, provide a clean beam that's free from shadows with beam angles from 15 and 40 degrees to suit every general lighting application.

Product data

General Information		
Cap-Base	E26 [Single Contact Medium Screw]	
Nominal lifetime	25,000 hour(s)	
Switching Cycle	50,000	
Lighting Technology	LED	
EU RoHS compliant	Yes	
Light Technical		
Color Code	927 [CCT of 2700K]	
Beam Angle (Nom)	40 degree(s)	
Luminous Flux	800 lm	
Luminous Intensity (Nom)	1,600 cd	
Color Designation	Warm White (WW)	
Correlated Color Temperature (Nom)	2700 K	
Luminous Efficacy (rated) (Nom)	94.00 lm/W	
Color Consistency	<4	
Color rendering index (CRI)	90	
LLMF At End Of Nominal Lifetime (Non	n) 70 %	

Operating and Electrical

Line Frequency	50 to 60 Hz
Input Frequency	50 to 60 Hz
Power Consumption	8.5 W
Lamp Current (Nom)	80 mA

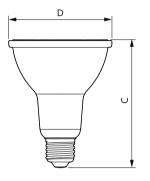
Wattage Equivalent	75 W	
Starting Time (Nom)	0.5 s	
Warm-up time to 60% light	0.5 s	
Power Factor (Fraction)	0.9	
Voltage (Nom)	120 V	
Temperature		
T-Case Maximum (Nom)	70 °C	
Controls and Dimming		
Dimmable	Only with specific dimmers	
Mechanical and Housing		
Bulb Finish	Clear	
Bulb Material	Glass	
Bulb Shape	PAR30L	
Approval and Application		
Suitable For Accent Lighting	Yes	
Energy Certifications	Energy Star	
Product Data		
Order product name	8.5PAR30L/LED/927/F40/DIM/GULW/T20	
	6/1FB	

LED PAR30 S/L

Full product name	8.5PAR30L/LED/927/F40/DIM/GULW/T20	
	6/1FB	
Order code	929003027204	
Material Nr. (12NC)	929003027204	
Numerator - Quantity Per Pack	1	

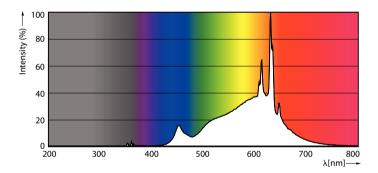
EAN/UPC - Product/Case	046677567972
Numerator - Packs per outer box	6
EAN/UPC - Case	50046677567977

Dimensional drawing

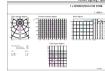


Product	D	с
8.5PAR30L/LED/927/F40/DIM/GULW/T20 6/1FB	94 mm	116 mm

Photometric data

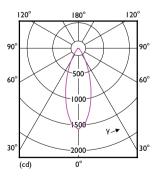


Spectral Power Distribution Colour - 8.5PAR30L/LED/927/F40/DIM/ GULW/T20 6/1FB



Calcular Romenous 45 Polys Liping RV. Page 57

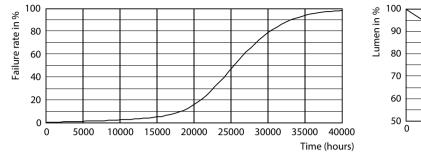
Accent Lighting Spots - 8.5PAR30L/LED/927/F40/DIM/GULW/T20 6/1FB



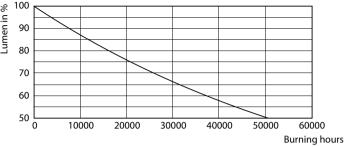
Light Distribution Diagram - 8.5PAR30L/LED/927/F40/DIM/GULW/T20 6/1FB

LED PAR30 S/L

Lifetime



Life Expectancy Diagram - 8.5PAR30L/LED/927/F40/DIM/GULW/T20 6/1FB



Lumen Maintenance Diagram - 8.5PAR30L/LED/927/F40/DIM/GULW/T20 6/1FB



© 2024 Signify Holding All rights reserved. Signify does not give any representation or warranty as to the accuracy or completeness of the information included herein and shall not be liable for any action in reliance thereon. The information presented in this document is not intended as any commercial offer and does not form part of any quotation or contract, unless otherwise agreed by Signify. Philips and the Philips Shield Emblem are registered trademarks of Koninklijke Philips N.V.

www.lighting.philips.com 2024, March 6 - data subject to change